

2

1

3

4

Document Number: DSP0263

Date: 2013-10-22

Version: 1.1.0

- Cloud Infrastructure Management Interface (CIMI) Model and RESTful HTTP-based Protocol
- 7 An Interface for Managing Cloud Infrastructure

8 **Document Type: Specification**

9 Document Status: DMTF Standard

10 Document Language: en-US

- 11 Copyright Notice
- 12 Copyright © 2013 Distributed Management Task Force, Inc. (DMTF). All rights reserved.
- 13 DMTF is a not-for-profit association of industry members dedicated to promoting enterprise and systems
- 14 management and interoperability. Members and non-members may reproduce DMTF specifications and
- documents, provided that correct attribution is given. As DMTF specifications may be revised from time to
- time, the particular version and release date should always be noted.
- 17 Implementation of certain elements of this standard or proposed standard may be subject to third party
- 18 patent rights, including provisional patent rights (herein "patent rights"). DMTF makes no representations
- to users of the standard as to the existence of such rights, and is not responsible to recognize, disclose,
- 20 or identify any or all such third party patent right, owners or claimants, nor for any incomplete or
- 21 inaccurate identification or disclosure of such rights, owners or claimants. DMTF shall have no liability to
- any party, in any manner or circumstance, under any legal theory whatsoever, for failure to recognize,
- disclose, or identify any such third party patent rights, or for such party's reliance on the standard or
- 24 incorporation thereof in its product, protocols or testing procedures. DMTF shall have no liability to any
- 25 party implementing such standard, whether such implementation is foreseeable or not, nor to any patent
- owner or claimant, and shall have no liability or responsibility for costs or losses incurred if a standard is
- 27 withdrawn or modified after publication, and shall be indemnified and held harmless by any party
- 28 implementing the standard from any and all claims of infringement by a patent owner for such
- 29 implementations.
- 30 For information about patents held by third-parties which have notified the DMTF that, in their opinion,
- 31 such patent may relate to or impact implementations of DMTF standards, visit
- 32 http://www.dmtf.org/about/policies/disclosures.php.

CONTENTS

34	For	eword.			7
35	1				
36	•	1.1		ent structure	
37		1.2		ent versioning scheme	
38		1.3		aphical conventions	
39	2	_		erences	
40	3			finitions	
41	4			protocol	
42		4.1		ction	
43			4.1.1	Protocol evolution and client expectations	
44			4.1.2	XML namespaces	
45			4.1.3	URI space	
46			4.1.4	Media types	
47			4.1.5	Request headers	
48			4.1.6	Request query parameters	
49		4.2		ol operations	
50			4.2.1	Common CRUD operations	
51		4.3	OVF su	ıpport	29
52	5	Mode	ıl		30
53		5.1	Resour	ce wrappers	30
54		5.2		ibility	
55		5.3		ers	
56		5.4		e constraints	
57		5.5	Data ty	pes and their serialization	
58			5.5.1	boolean	33
59			5.5.2	dateTime	
60			5.5.3	duration	
61			5.5.4	integer	
62			5.5.5	string	
63			5.5.6	ref	
64			5.5.7	map	
65			5.5.8	structure	
66			5.5.9	byte[]	
67			5.5.10	URI	36
68			5.5.11	Arrays	36
69			5.5.12	Collections	
70			5.5.13	"Any" type	
71				Empty attribute values	
72		5.6	Units		41
73		5.7		nship semantics	
74		5.8		ions	
75		5.9		tive model formats	
76		5.10		ces	
77				Common attributes	
78		5.11		ce metadata	
79				Serialization of attribute value constraints	
80				Capabilities	
81				ResourceMetadataCollection Resource	
82		5.12		Entry Point	
83				Operations	
84		5.13		n Resources and relationships	
85			5.13.1	System	62

86		5.13.2 SystemCollection Resource	80
87		5.13.3 SystemTemplate Resource	81
88		5.13.4 SystemTemplateCollection Resource	87
89	5.14	Machine Resources and relationships	88
90		5.14.1 Machine	
91		5.14.2 MachineCollection	
92		5.14.3 MachineTemplate	
93		5.14.4 MachineTemplateCollection Resource	
94		5.14.5 MachineConfiguration Resource	
95		5.14.6 MachineConfigurationCollection Resource	
96		5.14.7 Machinelmage Resource	
97		5.14.8 MachinelmageCollection Resource	
98		5.14.9 Credential Resource	
99		5.14.10 CredentialCollection Resource	
100		5.14.11 CredentialTemplate Resource	
101		5.14.12 CredentialTemplateCollection Resource	
102	5.15	Volume Resources and relationships	
103	00	5.15.1 Volume	
104		5.15.2 VolumeCollection Resource	
105		5.15.3 VolumeTemplate Resource	
106		5.15.4 VolumeTemplateCollection Resource	
107		5.15.5 VolumeConfiguration Resource	
108		5.15.6 VolumeConfigurationCollection Resource	
109		5.15.7 VolumeImage Resource	
110		5.15.8 VolumeImageCollection Resource	
111	5.16	Network Resources and relationships	
112	5.10	5.16.1 Network	
113		5.16.2 NetworkCollection Resource	
114		5.16.3 NetworkTemplate Resource	
115		5.16.4 NetworkTemplateCollection Resource	
116		5.16.5 NetworkConfiguration Resource	
117		5.16.6 NetworkConfigurationCollection Resource	
118		5.16.7 NetworkPort	
119		5.16.8 NetworkPortCollection Resource	
120		5.16.9 NetworkPortTemplate Resource	
121		5.16.10 NetworkPortTemplateCollection Resource	
122		5.16.11 NetworkPortConfiguration Resource	
123		5.16.12 NetworkPortConfigurationCollection Resource	
124		5.16.13 Address Resource	
125		5.16.14 Address Collection Resource	
126		5.16.15 AddressTemplate Resource	
127		5.16.16 AddressTemplateCollection Resource	
128		5.16.17 ForwardingGroup Resource	
129		5.16.18 ForwardingGroupCollection Resource	
130		5.16.19 ForwardingGroupTemplate Resource	
131		5.16.20 ForwardingGroupTemplateCollection Resource	
132	5.17	Monitoring Resources and relationships	
133	J. 17	5.17.1 Job Resource	
133 134		5.17.1 Job Resource	
134 135		5.17.2 JobCollection Resource	
136		5.17.3 Meter Resource	
136		5.17.4 MeterCollection Resource	
13 <i>1</i> 138		·	
		5.17.6 MeterTemplateCollection Resource	
139		5.17.7 MeterConfiguration Resource	
140 141		5.17.8 MeterConfigurationCollection Resource	
141		D. LEM EVERILOG RESOURCE	

142 143	5.17.10 EventLogCollection Resource	
144	5.17.12 EventLogTemplateCollection Resource	207
145	5.17.13 Event Resource	
146	6 Security considerations	
147	ANNEX A (normative) OVF support in CIMI	
148	ANNEX B (informative) XML Schema	
149 150	ANNEX C (informative) Change log	220
151	Figures	
152	Figure 1 - Cloud Entry Point	56
153	Figure 2 - System Resources	62
154	Figure 3 - Machine Resources	89
155	Figure 4 - Volume Resources	130
156	Figure 5 - Network Resources	145
157	Figure 6 - Monitoring Resources	184
158		
159	Tables	
160	Table 1 – XML namespaces	14
161	Table 2 – Named structure	35
162	Table 3 – Converting a relative URI to an absolute URI	36
163	Table 4 – Numerical equivalents for attributes	
164	Table 5 – Common attributes	43
165	Table 7 – Capability URIs	51
166	Table 8 – CloudEntryPoint attributes	
167	Table 9 – System attributes	
168	Table 10 – SystemSystem attributes	67
169	Table 11 – SystemMachine attributes	68
170	Table 12 – SystemCredential attributes	
171	Table 13 – SystemVolume attributes	
172	Table 14 – SystemNetwork attributes	
173	Table 15 – SystemNetworkPort attributes	
174	Table 16 – SystemAddress attributes	
175	Table 17 – SystemForwardingGroup attributes	
176	Table 18 – SystemTemplate attributes	
177	Table 19 – Machine attributes	
178	Table 20 – Disk attributes	
179	Table 21 – Machine Volume attributes	
180	Table 22 – MachineNetworkInterface attributes	
181	Table 23 – MachineNetworkInterfaceAddress attributes	
182	Table 24 – MachineSnapshot attributes	
183	Table 25 – MachineTemplate attributes	
184	Table 26 – MachineConfiguration attributes	
185	Table 27 – Machinelmage attributes	120

186	Table 28 – Credential attributes	125
187	Table 29 – UserName/Password attributes	125
188	Table 30 – Public key attributes	125
189	Table 31 – CredentialTemplate attributes	127
190	Table 32 – Volume attributes	131
191	Table 33 – VolumeVolumeImage attributes	133
192	Table 34 – VolumeTemplate attributes	136
193	Table 35 – VolumeConfiguration attributes	140
194	Table 36 – Volumelmage attributes	142
195	Table 37 – Network attributes	145
196	Table 38 – NetworkTemplate attributes	154
197	Table 39 – NetworkConfiguration attributes	157
198	Table 40 – NetworkPort attributes	160
199	Table 41 – NetworkPortTemplate attributes	165
200	Table 42 – NetworkPortConfiguration attributes	169
201	Table 43 – Address attributes	171
202	Table 44 – AddressTemplate attributes	174
203	Table 45 – ForwardingGroup attributes	178
204	Table 46 – ForwardingGroupNetwork attributes	179
205	Table 47 – ForwardingGroupTemplate attributes	181
206	Table 48 – Job attributes	185
207	Table 49 – Meter attributes	189
208	Table 50 – Sample attributes	192
209	Table 51 – MeterTemplate attributes	
210	Table 52 – MeterConfiguration attributes	198
211	Table 53 – aspect URIs	200
212	Table 54 – EventLog attributes	
213	Table 55 – EventLogTemplate attributes	206
214	Table 56 – Event attributes	208
215	Table 57 – type URIs	211
216		

218	Foreword				
219 220 221	The Cloud Infrastructure Management Interface (CIMI) Model and RESTful HTTP-based Protocol specification (DSP0263) was prepared by the DMTF Cloud Management Working Group. It define logical model for the management of resources within the Infrastructure as a Service domain.				
222 223	DMTF is a not-for-profit association of industry members dedicated to promoting enterprise and systems management and interoperability.				
224	Acknowledgments				
225	The DMTF acknowledges the following individuals for their contributions to this document:				
226 227 228 229 230	Editors (past and present): • Marios Andreou – Red Hat • Doug Davis – IBM • Jacques Durand – Fujitsu • Gilbert Pilz – Oracle				
231	Contributors:				
232 233 234 235 236 237 238	 Ghazanfar Ali – ZTE Corporation Marios Andreou – Red Hat Keith Bankston – Microsoft Corporation Winston Bumpus – VMware Inc. Nathan Burkhart – Microsoft Corporation Mark Carlson – Oracle Steve Carter – Novell 				
239 240 241 242	 Steve Carter – Novell Junsheng Chu – ZTE Corporation Josh Cohen – Microsoft Corporation Derek Coleman – Hewlett-Packard Company John Crandall – Brocade Communications Systems 				
243 244 245 246 247	 Doug Davis – IBM Jim Davis – WBEM Solutions Fernando de la Iglesia – Telefónica Hiroshi Dempo – NEC Corporation 				
248 249 250 251	 Jacques Durand – Fujitsu Yigal Edery – Microsoft Corporation George Ericson – EMC Colleen Evans – Microsoft Corporation Norbert Floeren – Ericsson AB 				
252 253 254 255	 Robert Freund – Hitachi, Ltd. Fermín Galán – Telefónica Krishnan Gopalan – Microsoft Corporation Kazunori Iwasa – Fujitsu 				
256 257 258 259	 Mark Johnson – IBM Bhumip Khasnabish – ZTE Corporation Dies Köper – Fujitsu Vincent Kowalski – BMC Software 				
260 261 262 263	 Ruby Krishnaswamy – France Telecom Group Lawrence Lamers – VMware Inc. Paul Lipton – CA Technologies James Livingston – NEC Corporation 				
264	 Vince Lubsey – Virtustream Inc. 				

- David Lutterkort Red Hat
- Fred Maciel Hitachi, Ltd.
- ◆ Andreas Maier IBM
- 268 Ashok Malhotra Oracle
- Jeff Mischkinsky Oracle
- 270 Jesus Molina Fujitsu
- Efraim Moscovich CA Technologies
- Bryan Murray Hewlett-Packard Company
- Steven Neely Cisco
- Ryuichi Ogawa NEC Corporation
- 275 John Parchem– Microsoft Corporation
- Shishir Pardikar Citrix Systems Inc.
- Miguel Peñalvo Telefónica
- 278 Gilbert Pilz Oracle
- 279 Alvaro Polo Telefónica
- 280 Enrico Ronco Telecom Italia
- Federico Rossini Telecom Italia
- 282 Matthew Rutkowski IBM
- 283 Tom Rutt Fujitsu
- Hemal Shah Broadcom
- Nihar Shah Microsoft Corporation
- Alan Sill Texas Tech University
- 287 Zhexuan Song Huawei
- Marvin Waschke CA Technologies
- Eric Wells Hitachi, Ltd.
- Jeff Wheeler Huawei
- Maarten Wiggers Fujitsu
- Daniel Wilson Ericsson AB
- Steve Winkler SAP AG
- Jack Yu Oracle
- Aaron Zhang Huawei
- 4 HengLiang Zhang Huawei

298 **Clo**u

299

313

322

325

326

327 328

329

334 335

Cloud Infrastructure Management Interface (CIMI) Model and RESTful HTTP-based Protocol

300 **1 Scope**

- This specification describes the model and protocol for management interactions between a cloud Infrastructure as a Service (laaS) Provider and the Consumers of an laaS service. The basic resources of laaS (machines, storage, and networks) are modeled with the goal of providing Consumer management access to an implementation of laaS and facilitating portability between cloud implementations that
- access to an implementation of laaS and facilitating portability between cloud implementations that
- support the specification. This document specifies a Representational State Transfer (REST)-style
- protocol using HTTP. However, the underlying model is not specific to HTTP, and it is possible to map it to other protocols as well.
- 308 CIMI addresses the management of the lifecycle of infrastructure provided by a Provider. CIMI does not
- 309 extend beyond infrastructure management to the control of the applications and services that the
- 310 Consumer chooses to run on the infrastructure provided as a service by the Provider. Although CIMI may
- 311 be to some extent applicable to other cloud service models, such as Platform as a Service ("PaaS") or
- 312 Storage as a Service ("SaaS"), these uses are outside the design goals of CIMI.

1.1 Document structure

- This document defines a model and a RESTful HTTP-based protocol.
- 315 The core REST patterns are defined first and, after each resource is defined, any HTTP-specific
- information for that resource is specified.

317 1.2 Document versioning scheme

- This document adheres to the versioning scheme defined in clause 6.3 of DSP4004.
- 319 As the specification changes over time certain features might be deprecated. These are identified in the
- 320 specification and should not be supported. Each of these deprecated features is clearly denoted in the
- 321 clause in which they were previously defined.

1.3 Typographical conventions

- 323 This specification uses the following conventions:
- 324 In the narrative text of the specification:
 - The regular or narrative font is Arial.
 - Proper CIMI nouns such as Resource names, attribute names, operation names, reserved
 variable names are in Courier font. (e.g. Machine, volumes, \$expand). The plural form
 applies to such names to indicate several instances of such Resources (e.g. Machines,
 Systems).
- Examples text are in small Courier font and over a darker background.
- Quotes are used for any text that needs be distinguished as name or value of a particular concept (e.g. the "value constraints" attribute, the "Resource Name" column, a "false" value). In such cases, the string in quotes is always qualified by the concept it is an instance of.
 - Names for CIMI concepts that may be common English words but have a very specific meaning in CIMI, are in narrative font but capitalized, e.g. Provider, Consumer, Resource, Collection.

When used in their common English sense they remain lower-case. However, CIMI modeling concepts that are used in a commonly understood manner remain in lower-case, such as: attribute, operation.

- 339 Inside tables describing the Resource data model:
- The narrative font is used for all terms, as the table structure qualifies them sufficiently.
 - Where textual descriptions are introduced, the rules for narrative text apply.
- If a name is used as types (i.e., names of embedded structures as well as atomic types such as "integer", "string"), are in *italic*.
- Names that are just placeholders for actual names that may vary with each model instance, are between <> (e.g., <componentTemplate>).
- Where the serialization of Resources is described, a pseudo-schema notation is used with the following conventions:
- Values in *italics* indicate data types instead of literal values.
 - Characters are appended to items to indicate cardinality:
- 350 "?" (0 or 1)

341

349

360

- 351 "*" (0 or more)
- 352 "+" (1 or more)
- Vertical bars, "|", denote choice. For example, "a|b" means a choice between "a" and "b".
- Parentheses, "(" and ")", are used to indicate the scope of the operators "?", "*", "+" and "|".
- Ellipses (i.e., "...") indicate points of extensibility. Note that the lack of an ellipses does not mean no extensibility point exists, rather it is just not explicitly called out usually for the sake of brevity.
- Operation names Create, Update, Delete, Read are abstract operations that convey the semantics of concrete corresponding operations, such as HTTP methods or CIMI operation URIs.

2 Normative references

- The following referenced documents are indispensable for the application of this document. For dated
- or versioned references, only the edition cited (including any corrigenda or DMTF update versions)
- 363 applies. For references without a date or version, the latest published edition of the referenced document
- 364 (including any corrigenda or DMTF update versions) applies.
- 365 DMTF DSP0223, Generic Operations 1.0,
- 366 http://www.dmtf.org/standards/published_documents/DSP0223_1.0.pdf
- 367 DMTF DSP0243, Open Virtualization Format Specification 1.1,
- 368 http://www.dmtf.org/sites/default/files/standards/documents/DSP0243 1.1.pdf
- 369 DMTF DSP1001, Management Profile Specification Usage Guide 1.1,
- 370 http://www.dmtf.org/standards/published_documents/DSP1001_1.1.pdf
- 371 DMTF DSP4004, DMTF Release Process 2.4,
- 372 http://www.dmtf.org/sites/default/files/standards/documents/DSP4004_2.4.pdf
- 373 IANA HTTP Header Registry, http://www.iana.org/assignments/message-headers/perm-headers.html

- 374 IEC 80000-13:2008, International Organization for Standardization, Geneva, Switzerland, Quantities and
- 375 units Part 13: Information science and technology, April 2008,
- 376 http://www.iso.org/iso/catalogue_detail?csnumber=31898
- 377 IETF RFC2616, R. Fielding et al, Hypertext Transfer Protocol -- HTTP/1.1,
- 378 http://www.ietf.org/rfc/rfc2616.txt
- 379 IETF RFC3986, T.Berners-Lee et al, Uniform Resource Identifiers (URI): Generic Syntax, August 1998,
- 380 http://www.ietf.org/rfc/rfc3986.txt
- 381 IETF RFC4627, D. Crockford, The application/json Media Type for JavaScript Object Notation (JSON),
- July 2006, http://www.ietf.org/rfc/rfc4627.txt
- 383 IETF RFC5246, T. Dierks and E. Rescorla, The Transport Layer Security (TLS) Protocol Version 1.2,
- 384 http://www.ietf.org/rfc/rfc5246.txt
- 385 ISO 8601:20044, International Organization for Standardization, Geneva, Switzerland, Data elements and
- interchange formats -- Information interchange - Representation of dates and times, March 2008,
- 387 http://www.iso.org/iso/iso_catalogue/catalogue_tc/catalogue_detail.htm?csnumber=40874
- 388 ISO/IEC 14977:1996, Roger S. Scowen, Extended BNF A generic base standard. Software
- 389 Engineering Standards Symposium 1993.
- 390 http://www.iso.org/iso/catalogue_detail?csnumber=26153
- 391 ISO/IEC Directives, Part 2, Rules for the structure and drafting of International Standards,
- 392 http://isotc.iso.org/livelink/livelink.exe?func=ll&objld=4230456&objAction=browse&sort=subtype
- 393 NIST Special Publication 800-145, Peter Mell and Timothy Grance, The NIST Definition of Cloud
- 394 Computing, Sept. 2011, http://csrc.nist.gov/publications/nistpubs/800-145/SP800-145.pdf
- NIST Special Publication 500-292, Fang Liu, Jin Tong, Jian Mao, Robert Bohn, John Messina, Lee
- 396 Badger and Dawn Leaf, NIST Cloud Computing Reference Architecture, Sept. 2011,
- 397 http://collaborate.nist.gov/twiki-cloud-
- 398 computing/pub/CloudComputing/ReferenceArchitectureTaxonomy/NIST_SP_500-292_-_090611.pdf
- 399 Representational State Transfer, Roy Fielding, Doctoral dissertation, University of California, Architectural
- 400 Styles and the Design of Network-based Software Architectures (Chapter 5), 2000,
- 401 http://www.ics.uci.edu/~fielding/pubs/dissertation/rest_arch_style.htm
- 402 XMLSchema Part 1, World Wide Web Consortium (W3C) Recommendation, H. Thompson, et al.,
- 403 Editors, XML Schema Part 1: Structures Second Edition, 28 October 2004,
- 404 http://www.w3.org/TR/xmlschema-1/
- 405 XMLSchema Part 2, World Wide Web Consortium (W3C) Recommendation, P. Biron, A. Malhotra,
- 406 Editors, XML Schema Part 2: Datatypes (Second Edition), 28 October 2004,
- 407 http://www.w3.org/TR/xmlschema-2/

3 Terms and definitions

- In this document, some terms have a specific meaning beyond the normal English meaning. Those terms
- 410 are defined in this clause.

- 411 The terms "shall" ("required"), "shall not," "should" ("recommended"), "should not" ("not recommended"),
- 412 "may," "need not" ("not required"), "can" and "cannot" in this document are to be interpreted as described
- 413 in ISO/IEC Directives, Part 2, Annex H. The terms in parenthesis are alternatives for the preceding term,
- for use in exceptional cases when the preceding term cannot be used for linguistic reasons. Note that
- 415 ISO/IEC Directives, Part 2, Annex H specifies additional alternatives. Occurrences of such additional
- 416 alternatives shall be interpreted in their normal English meaning.

- The terms "clause," "subclause," "paragraph," and "annex" in this document are to be interpreted as described in ISO/IEC Directives, Part 2, Clause 5.
- The terms "normative" and "informative" in this document are to be interpreted as described in ISO/IEC
- 420 <u>Directives, Part 2</u>, Clause 3. In this document, clauses, subclauses, or annexes labeled "(informative)" do
- not contain normative content. Notes and examples are always informative elements.
- The terms defined in <u>DSP4004</u>, <u>DSP0223</u>, and <u>DSP1001</u> apply to this document. The following additional
- 423 terms are used in this document.
- 424 **3.1**
- 425 authentication
- The process of verifying a claim, made by a subject, that it should be allowed to act on behalf of a given
- 427 principal (person, service, etc.). Typical authentication mechanisms involve the use of
- 428 username/password combination or public/private key pairs.
- 429 **3.2**
- 430 authorization
- The process of verifying that an authenticated principal (person, service, etc.) has permission to perform
- 432 certain operations (e.g., read, update) on specific Resources. (Also known as Access Control.)
- 433 **3.3**
- 434 cloud
- 435 Synonymous with "cloud computing" as defined in section 2 of the NIST Definition of Cloud Computing
- 436 [SP800-145].
- 437 **3.4**
- 438 Cloud Service Consumer
- 439 A category of actors that includes the Consumer Business Manager (who approves business and
- 440 financial expenditures for consumed services; accounts for used service instances; establishes business
- relationships; sets up accounts, budget, and terms; etc.); the Consumer Service Administrator (who
- 442 requests service instances and changes to service instances; purchases services within the business
- 443 relationship; creates Service Users (including policies); allocates resources, such as computer and
- storage; generates reports, such as usage; etc.); and Service Users (who use service instances provided
- by a Cloud Service Provider). The term "Consumer" is used if the indicated action or activity could involve
- one or more of the above actors. In cases where the distinction between the actors in this category is
- relevant, the more detailed term is used.
- 448 For purposes of comparison and alignment, it should be noted that a Cloud Service Consumer is
- equivalent to the "Cloud Consumer" actor defined in the NIST Reference Architecture [SP500-292].
- 450 **3.5**

451 Cloud Service Provider

- 452 A category of actors that includes the Service Operations Manager (who manages the technical
- 453 infrastructure required for providing cloud services; monitors and measures performance and utilization
- against SLAs; provides reports from monitoring and measurement; etc.); Service Business Manager (who
- 455 offers all types of services developed by cloud service developers; accounts for services potentially
- 456 offered by service Providers themselves and services offered on behalf of cloud service developers;
- establishes a portfolio of business relationships; and sets up accounts and terms for Consumers, etc.);
- 458 and Service Transition Manager (who enables a customer to use the cloud service, including
- 459 "onboarding", integration, and process adoption; defines and creates service offerings based on
- 460 Templates and Configurations that can be used by Consumers and are populated into the catalog; etc.).
- The term "Provider" is used if the indicated action or activity could involve one or more of the above
- 462 actors. In cases where the distinction between the actors in the category is relevant, the more detailed
- 463 term is used.

- 464 For purposes of comparison and alignment, it should be noted that a Cloud Service Provider is equivalent
- 465 to the "Cloud Provider" actor defined in the NIST Reference Architecture [SP500-292].
- 466 **3.6**
- 467 Collection
- 468 A particular kind of Resource that contains a collection of other Resources and has a representation and
- serialization defined in this specification. Synonym for "CIMI collection".
- 470 **3.7**
- 471 Configuration
- 472 A set of metadata, the values of which serve as the parameters of a discrete conformation of a specific
- 473 type of virtual resource.
- **474 3.8**
- 475 Infrastructure as a Service (laaS)
- 476 A cloud computing service model defined in section 2 of the NIST Definition of Cloud Computing [SP800-
- 477 <u>145</u>].
- 478 **3.9**
- 479 message confidentiality
- 480 A quality of a message that prevents anyone but the intended receiver(s) from viewing its contents.
- 481 **3.10**
- 482 message integrity
- 483 A quality of a message that allows a receiver of that message to determine whether the contents of the
- 484 message have been altered since its creation.
- 485 **3.11**
- 486 Resource
- 487 A representation of an entity managed by the [Cloud Service] Provider that is generally available to the
- 488 [Cloud Service] Consumer to access or operate on by the way of the interface described in this
- 489 specification. Synonym for "CIMI resource".
- 490 **3.12**

502

- 491 Template
- 492 Synonym for "CIMI template". A Resource that represents the set of metadata and instructions used to
- 493 instantiate some other Resource (e.g., a MachineTemplate is used to create Machines). Templates
- 494 may aggregate other metadata Resources such as other Templates, Configurations, and Images. For
- 495 example, a MachineTemplate refers to a MachineConfiguration and a MachineImage.
- 496 How a specific protocol mapping, or implementation, chooses to supply Templates as inputs to the
- 497 instantiation process may vary. However, some common patterns should be considered:
- 498 1. By reference allow Consumers to reference a Template (that exists as a Resource in the Provider) as part of the instantiation operation.
- 500 2. By value allow Consumers to dynamically provide the Template information as part of the instantiation operation.
 - Reference with overrides allow Consumers to reference a Template (that exists as a Resource in the Provider) and provide additional values that override the attributes of that Template as part of the instantiation operation.

4 HTTP-based protocol

4.1 Introduction

505

506

519

523

524

525

526

527

528

529

530

531

534

535

- All operations are based on the *HyperText Transfer Protocol (HTTP)*, version 1.1 [RFC2616]. Each
- request is sent by using an HTTP verb such as PUT, GET, DELETE, HEAD, or POST and includes a
- message body in either JSON or XML format. Each response uses a standard HTTP status code, whose
- 510 semantics are interpreted in the context of the particular request that was made. Each Resource in the
- model has a MIME type that further contextualizes the payload of requests and responses.
- Resources in the model are identified by URIs, and each Resource's representation shall contain an "ID"
- attribute, of type URI, that acts as a "self pointer." This URI shall be unique within the context of the
- Provider's implementation. Dereferencing (through an HTTP GET) the URI of a Resource yields a
- 515 representation of the Resource containing attributes and links to associated Resources. To begin
- operations, a client shall know the URI to the main entry point of a Provider also known as the "Cloud
- 517 Entry Point" Resource. All other Resources within the environment shall then be discoverable by the way
- of the iterative following of links to associated Resources within each Resource retrieved.

4.1.1 Protocol evolution and client expectations

- Future versions of this specification structure changes in such a way that clients that conform to an earlier version of this specification continue to work, and are not be adversely affected by the evolution of the protocol. Clients are expected to follow a few simple rules to ensure this compatibility:
 - 1. Clients shall not assume that the serializations shown for responses in this specification are complete. In particular, clients shall accept responses that contain data mixed in with the serializations shown here, and shall ignore such data. However, per clause 4.2.1.3, clients shall include unknown data in PUT requests to update Resources.
 - 2. Clients shall not assume anything about the operations supported by a server. They are expected to discover operations that are supported (and permissible) by navigating to Resources from the cloud entry point. The serializations of Resources encountered indicate which operations are supported by the server.

4.1.2 XML namespaces

Table 1 lists the XML namespaces that are used in this specification. The choice of any namespace prefix is arbitrary and not semantically significant.

Table 1 - XML namespaces

Prefix	XML Namespaces	Specification
cimi	http://schemas.dmtf.org/cimi/1	This specification
XS	http://www.w3.org/2001/XMLSchema	XML Schema Part2

4.1.3 URI space

- 536 While URIs returned by Providers are to be treated as opaque by Consumers, and Consumers shall not
- 537 make assumptions about the layout of the URIs or the structures of the URIs for the Resources, a
- Consumer may augment URIs with any well-defined query parameters that are supported by the Provider
- as defined in clause 4.1.6.
- 540 The sample URIs used in this specification are not normative and the patterns used shall not be
- interpreted as guidance for implementations. For example, any of the following URIs might be used by
- 542 Providers to reference a particular Machine Resource:

543	http://example.com/machines/12345
544	http://example.com/machines?id=12345
545	http://example.com/12345
546	http://example.com/Cloud/resource?id=12345

4.1.4 Media types

- In this specification, Resource and response representations are encoded either in JSON, as specified in
- 549 RFC4627 or in XML. If serialized in JSON, the media-type for CIMI resources shall be "application/json".
- If serialized in XML, the media-type shall be "application/xml".
- In the JSON serialization of CIMI representations sent by Providers, there shall be an additional attribute
- on the root object called "resourceURI" that contains the unique URI that is associated with the type of
- 553 CIMI resource being serialized.
- Note that this requirement applies even if the \$select attribute is used to subset the Resource being
- 555 acted upon.

547

- 556 In the XML serialization of Collection representations sent by Providers there shall be a resourceURI
- attribute, as shown in the example XML serialization of Collections in clause 5.5.12.
- 558 This attribute is optional for Consumers to include. If included, this attribute's value shall match the
- 559 "typeURI" attribute of the corresponding ResourceMetadata Resource (see clause 5.11), if
- 560 ResourceMetadata is supported. This value shall also be equivalent to the wrapping element of the
- XML serialization; in other words, the namespace of the wrapper element concatenated a "/" and then its
- 562 localName.
- Any CIMI resource implemented by a Provider shall have representations in JSON and XML. The client
- implementation may thus use either JSON or XML in requests with any server implementation, and may
- request a specific serialization using server-driven content negotiation (using the Accept request header).

566 4.1.5 Request headers

- This specification uses general-header, request-header, and entity-header headers as defined in
- 568 <u>RFC2616</u> in request messages to provide metadata about the message. Applications using messages
- defined in this specification shall use headers consistent with the requirements of <u>RFC2616</u>.

4.1.6 Request query parameters

- Providers may choose to include query parameters as part of the URIs returned to Consumers.
- 572 Consumers shall include those query parameters when sending messages to those URIs. If Providers
- 573 choose to define query parameters care should be taken to avoid conflicts with CIMI defined query
- 574 parameters.

- 575 To modify the behavior of the Provider when processing request messages, Consumers may augment
- 576 request URIs as described in the following clauses. As stated in clause 4.1.3, URIs returned from
- 577 Providers are to be treated as opaque by Consumers; however, it is the responsibility of the Consumer to
- understand the use of the query parameters defined in the following clauses and ensure correctness
- when making a request.
- 580 Unsupported, or unknown, guery parameters shall be silently ignored by Providers. Consumers may
- examine the CloudEntryPoint's capabilities to determine whether support of these query parameters is
- 582 enabled.

4.1.6.1 Filtering Collections

583

584

585

586 587

588

589

590

591

606

607

608

609

If retrieving the representation of a Collection, Consumers may include the \$filter query parameter to reduce the number of entries of the Collection that are returned based on the data within the entries of the Collection. Providers shall interpret and process the \$filter query parameter as described in this section. The \$filter parameter shall be of the form:

```
?$filter=expression
```

where "expression" represents a mathematical expression denoting how the top-level attributes of the Resources within the Collection shall be filtered. The expression is defined by the following EBNF grammar:

```
592
            Filter
                        ::= AndExpr ( 'or' Filter ) * ;
593
             AndExpr
                        ::= Comp ( 'and' AndExpr ) *
594
                         ::= Attribute Op Value
             Comp
595
                          | Value Op Attribute
596
                           | PropExpr
597
                           | '(' Filter ')'
                         ::= '<' | '<=' | '=' | '>=' | '>' | '!='
598
             Op
599
             Attribute
                       ::= ? resource attribute name ?
600
             Value
                        ::= IntValue | DateValue | StringValue | BoolValue
601
             IntValue
                        ::=/[0-9]+/
602
             DateValue ::= ? as defined by XML Schema ?
             StringValue ::= "..." | '...'
603
604
             BoolValue ::= 'true' | 'false'
605
             PropExpr ::= 'property[' StringValue ']' Op StringValue
```

Where PropExpr is used to find Resources that contain a property with a certain key/value combination. The key is the StringValue within the square brackets ([]) and the value is the StringValue after the Op. The Resource shall be considered to satisfy the search criteria if any of the properties in the Resources match the specified PropExpr.

Each of these shall be percent encoded in the URL as appropriate.

The choice of which operator (including 'and' and 'or') is limited based on the type of the value and attribute. The following example describes the allowable operators:

```
'or', 'and': Boolean value/attribute

'<', '<=', '=', ">', '!=': Integer and date value/attribute

'=', '!=': String value/attribute
```

Consumers may include multiple filters within a single URI. Provider shall treat multiple filters as a series of "and" expressions where an entry of the Collection shall only be included in the response message if it satisfies all of the filter expressions specified.

619 Examples:

- In the following examples, the following sample base URIs are used.
- The URI to the MachineCollection of the Cloud Entry Point is as follows:

```
622 /machines
```

623 The URI to a Machine is as follows:

624 /machines/123

626

627

629

630

631

632

633

634

637

643

644 645

646

647

648 649

650

651

652

653

654

655

660

625 The URI to the DiskCollection of a Machine is as follows:

/machines/123/disks

The URI to the MachineVolumeCollection of a Machine is as follows:

628 /machines/123/volumes

To filter the MachineCollection so that just Machines with a "name" attribute of "mine" are returned, use the following filter:

GET /machines?\$filter=name='mine'

To filter a DiskCollection of a Machine so that just Disks with a format of "ntfs" are returned, the following filter would be used:

GET /machines/123/disks?\$filter=format='ntfs'

If the \$filter attribute is used, the Collection's "count" attribute shall contain the number of Resources matching the filter expression.

4.1.6.2 Subsetting Collections

If retrieving the representation of a Collection, Consumers may include query parameters to subset the number of entities of the Collection that are returned. Providers shall interpret and process these query parameters as described in this section. While the previous clause discussed how to perform a filter over the data within the Collection, this clause uses ordinal position within the Collection to achieve the desired reduction.

This specification defined two query parameters that, if used, shall indicate the first and last ordinal positions of the entities within the Collection that are returned. The query parameters shall be of the form:

?\$first=number
?\$last=number

Where "\$first" indicates the (1-based) ordinal position of the first entity of the Collection to return and "\$last" indicates the (1-based) ordinal position of the last entity of the Collection to return. Consumers are not required to use both at the same time. If \$first is specified but \$last is not, the implied value for \$last shall be the ordinal position of the last entity in the Collection. Conversely, if \$last is specified but \$first is not, the implied value for \$first shall be 1.

If any part of the range as expressed by \$first and \$last is outside of the bounds of the Collection, just the Resources (if any) in the Collection that are contained within that range shall be returned. A fault shall not be generated if any part, or all, of the expressed range is outside the bounds of the Collection. Note that if \$first is larger than \$last, the range shall represent an empty range and therefore no

656 Resources are returned.

If either \$first or \$last are specified, and a filter expression (as defined in clause 4.1.6.1) is also specified, the filter expression shall be performed first and then the ordinal constraints of \$first and \$last shall be applied.

4.1.6.3 Subsetting Resources

If retrieving the representation of a Resource, Consumers may include the \$select query parameter to specify a subset of the Resource to be acted upon. Providers shall interpret and process this query parameter as described in this section. This subsetting shall have the semantic equivalence of referencing a different Resource whose attributes are a subset of the original Resource as specified by the attribute names listed in the \$select query parameter. The format of a \$select query parameter is:

?\$select=attributeName, ...

The value of the \$select query parameter shall be a comma separated list of top-level attribute names of the Resource, possibly including the string "operations" in case the intent is to select the operations available to the Consumer for this Resource. Any attribute name erroneously appearing in the list that is not part of the Resource shall be ignored by the Provider. An attribute name of "*" is equivalent to specifying all of the attributes of the Resource including its operations. Any attribute name explicitly appearing more than once in a URI shall have its second (and subsequent) appearances ignored.

The \$select query parameter may appear more than once in a URI. This is semantically equivalent to all of the attribute names appearing as values of a single \$select query parameter. For example:

?\$select=name&\$select=state

676 is equivalent to:

 ?\$select=name, state

The order of attribute names in the \$select query parameter is not relevant for serialization purposes.

The attributes are serialized per the serialization rules/order as specified by the Resource definition.

Note that per clause 4.1.4, if a Resource representation is sent by a Provider it shall always include the resourceURI attribute even if it is not specified in the \$select guery parameter.

For example, to subset the list of Machine attributes being acted upon to just the "name" and "description", the following query parameter would be used:

?\$select=name, description

See clause 4.2.1.3.1 for more information about the impact of using this query parameter when updating a Resource.

If \$select is used in the URI for a Collection resource, the subsettings shall apply to the attributes of the Collection resource itself as for any other Resource. For example, to subset a Collection resource in order to only return the number of its items, plus the operations available on this Collection:

?\$select=count,operations

However, exceptionally for Collection resources, if some attribute provided in the \$select list is not a top-level attribute of the Collection resource but instead is an attribute of the entities that are items of the Collection, the subsetting shall apply to each item of the Collection regarding this attribute. For example, if retrieving the DiskCollection, the following query parameter:

?\$select=name, capacity

returns a collection of the Disks associated with a Machine but each entity of the collection just has the name and capacity attributes and nothing else, not even the operations or id attributes.

Optionally, an implementation may also support the alternative attribute name notation: <collectionName>/<attributeName> for subsetting the items inside a collection. For example, the following subsetting on items of a Disks Collection is equivalent to the one done in the previous example, while in addition listing the operations of the Collection resource itself (not of its items):

?\$select=disks/name, disks/capacity, operations

This notation, if supported (see the "QueryPathNotation" capability in 5.11.2), allows for disambiguating subsettings if the same attribute name can be found for the Collection and for each item in the collection (which is always the case for id and operations).

4.1.6.4 Expanding references

If retrieving the representation of a Resource, Consumers may include the \$expand query parameter to specify which of the top-level "reference" attributes of the Resource shall be "expanded". Providers shall interpret and process this query parameter as described in this section. To expand a reference means that the attributes of the Resource being referenced shall be included in the serialization of that attribute. This feature allows for a more optimized retrieval of Resources.

712 The serialization shall be performed as follows:

JSON serialization:

706

707

708

709 710

711

713

721

728

729

730

731

732

733

734

735

736

737

738 739

740

741

742

743

```
714 "name": { "href": string }
715 shall be expanded to be:
```

```
716    "name": {
717     "href": string,
718     ... attributes of referenced resource...
719 }
```

720 XML serialization:

```
<name href="xs:anyURI"/>
```

shall be expanded to be:

Note that in the XML case the nested elements shall not contain the wrapper element of the referenced Resource (e.g., <Machine> in the case of a reference to a Machine Resource).

The format of a \$expand query parameter shall be:

```
?$expand=attributeName,...
```

The value of the \$expand query parameter is a comma-separated list of attribute names. Any attribute name erroneously appearing in the list that is not part of the Resource, or is not a reference, shall be ignored by the Provider. An attribute name of "*", or no attribute name list at all, is equivalent to specifying all of the attributes. Any attribute name explicitly appearing more than once in a URI shall have its second (and subsequent) appearances ignored.

The \$expand query parameter may appear more than once in a URI, which is semantically equivalent to all of the attribute names appearing as values of a single \$expand query parameter.

If the Resource being retrieved is a Collection, the attribute names listed in the \$expand shall apply to the attributes of the entities within the Collection. For example, specifying:

```
?$expand=volumes
```

if retrieving the MachineCollection has the same net effect as applying the "expand" semantics to the specified attribute ("volumes" in this example) of each Machine within the Collection. To be clear, \$expand acts on the attributes of the Resources in the Collection, not on the wrapping Collection Resource itself.

744 4.1.6.5 Specifying the Resource format

- 745 If retrieving the representation of a Resource, the HTTP Accept header is used to specify the encoding
- style of the response. While it is recommended that Consumers use the Accept header, there might be
- 747 situations where Consumers are unable to control the values specified in that header. In these cases
- 748 Consumers may use the \$format query parameter to override the Accept header values. Providers shall
- 749 interpret and process the \$format query parameter as described in this section.
- 750 The \$format parameter shall be of the form:

```
751 ?\(\frac{1}{2}\) format=\(\text{encoding}\)
```

- Where "encoding" is the requested representation of the response. This specification defines two possible values: "json" and "xml". Provider may support others. The value of the \$format query
- 754 parameter shall be case insensitive.
- 755 If both an Accept header and \$format query parameter are present in a request message, the \$format
- value shall take precedence. If the \$format query parameter appears more than once, the second, and
- subsequent, appearances shall be ignored.

4.1.6.6 Sorting Collections

758

759

760

761 762

764

774

- If retrieving the representation of a Collection, Consumers may include the <code>sorderby</code> query parameter to sort the entries of the Collection that are returned based on different attributes or in a different order (descending). Providers shall interpret and process the <code>sorderby</code> query parameter as described in this section. The <code>sorderby</code> parameter shall be of the form:
- 763 ** ?\$orderby=attributeName[:asc|:desc], ...
- The <code>sorderby</code> expression may include multiple, comma-separated attribute names. Each attribute name may be optionally followed immediately by a colon and "asc" to denote ascending order (default), or "desc" to denote descending order for that attribute. If neither asc nor desc is specified, the order shall be "ascending".
- The attributes included in the \$orderby shall be of the following types as defined in clause 5.5: boolean, dateFormat, duration, integer, or string.
- The sort shall be performed based on the attribute type.
- The following rules apply to the ascending sort order:
- boolean 'false' shall come before 'true'.
 - dateTime Earlier datetime shall come before a later datetime.
- duration A shorter duration shall come before a longer duration.
- integer Smaller integer shall come before larger integers. Negative integers shall come before positive integers.
 - string Ordering is based on Unicode/UTF-8 sort order.
- For the desc sort order, the reverse of the above shall be performed.
- 780 Examples:
- 781 To sort the result set of the MachinesCollection Resource on the "created" attribute in
- 782 descending order, the following expression would be used:
- 783 GET /machines?\$orderby=created:desc

784

785

786

To sort the result set of the MachinesCollection Resource on the "cpu" attribute in descending order, followed by the "memory" attribute in ascending order, the following expression would be used:

GET /machines?\$orderby=cpu:desc,memory:asc

787 788

789

793

794

795 796

797

798

799

800

801 802

803 804

805

809

4.1.6.7 Response headers

790 As defined in RFC2616, this specification uses general-header, response-header, and entity-header 791 headers in response messages to provide metadata about the message. Applications that use messages 792 defined in this specification shall use headers consistent with the IANA HTTP Header Registry.

4.1.6.8 Job header

If the server supports the Job Resource, response messages shall include a header defined by this specification to indicate the URI for the job created to process the associated request message.

```
CIMI-Job-URI = "CIMI-Job-URI" ":" string
```

In cases where an error occurs during the processing of a request, the Provider shall include a representation of a Job Resource describing the status of the failed operation. This representation of a Job shall be included even in cases where the Provider does not normally support Job Resources to ensure that Consumers are provided with sufficient information, in a consistent manner, as to the reason for the failure regardless of whether the Provider supports Jobs. If Jobs are not supported in general, any of the references in the Job representation (e.g., "id" or the "href" for nestedJobs) shall be empty paths (i.e., "") and the nestedJobs array shall be expanded (see 4.1.6.4) to inline the representation of the pseudo subordinate Jobs.

4.1.6.9 ETag support

- 806 An ETag header may be provided by a Provider with each Resource as specified in RFC2616. If a 807 Provider does provide an ETag header, it shall also support If-Match header processing on behalf of the
- Consumer. 808

4.2 Protocol operations

- 810 This clause defines the set of common HTTP operations that a Provider may expose. At its core, there 811 are four basic CRUD (Create, Read, Update, and Delete) operations. The manner in which these are
- 812 used is consistent across all Resources within the model; therefore, their use is defined once and is to be
- 813 applied consistently. Some Resources support specialized operations that do not fit well into a CRUD
- style of operation and those follow a similar high-level pattern, but each operation is allowed to have slight 814
- variations to accommodate its specific needs. The specifics of these special operations are detailed within 815
- 816 the clause that defines the Resource.
- If appropriate, some of the Resource representations include an "operations" attribute. Providers shall 817
- 818 only include the "operations" attribute if the specified operations are accessible to the current client for
- that particular Resource. This situation means that based on many factors (e.g., authorization rights of the 819
- clients, current state of the Resource, etc.), a different set of "operations" shall be returned on each 820
- serialization of the Resource. Each operation shall include a "rel" and an "href" field. The "rel" field shall 821
- uniquely identify the operation name (e.g., "add", "edit"), while the "href" field is the URI to which the 822
- 823 operation's request message shall be sent. Note that the "href" field's URI may be different from the URI
- 824 of the Resource itself. The operations attribute shall be serialized as follows:

826 **JSON serialization:**

XML serialization:

831

832

833

834

836

841

847

850

858

```
<Resource xmlns="http://schemas.dmtf.org/cimi/1">
  <operation rel="xs:anyURI" href="xs:anyURI"/> *
  </Resource>
```

835 For example, the "edit" operation would appear as:

JSON serialization:

XML serialization:

Additional "rel" values may be defined by Providers; however, they shall be fully qualified URIs and not relative URIs.

4.2.1 Common CRUD operations

Each of the Resources supported by this protocol shall adhere to the interaction patterns defined in the following clauses.

4.2.1.1 Creating a new Resource

To create a new instance of a Resource type, an HTTP POST request is sent to a designated "addURI" for that Resource type. In many cases, the Collection resource that maintains, or groups, all instances of that Resource type includes an "add" operation. The "add" operation references the addURI that is to be used.

- The HTTP POST request shall include:
- CIMI serialization of the request to create a new Resource in the HTTP Body
- HTTP Content-Type header
 - HTTP Content-Length header
- 859 For example, the request can be:

```
860 POST <addURI> HTTP/1.1
861 Host: <hostname>
```

```
Accept: application/(json|xml)

Content-Type: application/(json|xml)

Content-Length: <length>

Section  

Sec
```

This example has an Accept header with one of the CIMI supported media types: application/json or application/xml. If the Provider chooses to reply with a serialization, this serialization should be of the specified media type. Omission of the Accept header allows the Provider to reply with a serialization of any media type. If the Resource has a "State" attribute, its value shall be "CREATING" while the Provider is processing this operation.

Many of the create requests are defined such that a Template of the new Resource is passed. These create requests allow for the Template to be passed in "by-reference" or "by-value." For example, creating a new Machine looks like this (here using XML):

```
875
             <MachineCreate xmlns="http://schemas.dmtf.org/cimi/1">
876
               <name> xs:string </name> ?
877
               <description> xs:string </description> ?
878
               property key="xs:string"> xs:string  *
879
               <machineTemplate href="xs:anyURI"? >
880
                 ... template attributes ... ?
881
               </machineTemplate>
882
            </MachineCreate>
```

Note that in the XML case the creation of a new Machine requires a wrapper element named MachineCreate per the rules specified in clause 5.5.12.1.

More generally, creating a new Resource shall follow one of these two serialization patterns (here illustrated in JSON):

(1) Resource creation by passing a Template by value:

```
{ "resourceURI": "http://schemas.dmtf.org/cimi/1/ResourceCreate",
   "name": "myResourceName", ?
   "description": "My resource description", ?
   "properties": { "prop1name": "prop1value", + }, ?
   "resourceTemplate": {
        <here the template is passed by value>
    }
}
```

(2) Resource creation by passing a template by reference:

```
898
        "resourceURI": "http://schemas.dmtf.org/cimi/1/ResourceCreate",
899
900
        "name": "myResourceName", ?
901
        "description": "My resource description", ?
902
        "properties": { "prop1name": "prop1value", + }, ?
903
        "resourceTemplate": { "href": string ,
904
          <here some template attribute/value pairs may be added to override values</pre>
905
     in the referenced template>
906
```

907 }

- 908 In case the created Resource is itself a Template, only the first creation pattern by value applies.
- In both patterns (1) and (2) the resourceURI attribute specifies the operation here generically identified as "ResourceCreate", e.g., MachineCreate.
- 911 In both patterns (1) and (2) an element corresponding to the Resource Template (here identified
- 912 generically as "resourceTemplate" e.g., MachineTemplate) is specifying the Template to be used.
- 913 either by value (1) or by reference (2).

914

920

927

928 929

930

931

932

933 934

935

936

937

938

Direct setting of attributes in the new Resource:

- 915 In a creation request it is possible to set the value of some attributes of the newly created Resource,
- 916 regardless of what values the Template instantiation might have set if used alone. Three common
- attributes of the new created Resource may be set: name, description, and properties.
- The semantics shall be same as of a partial update of the Resource for these attributes (described in a
- 919 next subsection), immediately following the Resource creation from the Template alone.

Defining or referring to the Resource Template:

- In pattern (1) above, the Provider may choose to create a Template Resource from the value given, but
- 922 such creation is temporal in nature. The Provider shall not expose such a transient Resource to the
- 923 Consumer and no such transient Resource shall be included in any query results back to the Consumer.
- In pattern (2) above, additional attribute name/value pairs may be given inside the ResourceTemplate element that also contains the reference to the external (pre-existing) Template in order to override similar attributes defined in the Template. More precisely:
 - Any top-level attribute of complex or simple type in the referred Template shall be overridden by
 providing its name/value pair in the create request inside the resourceTemplate element and
 immediately under it. For a top-level attribute of complex type (e.g., arrays, Collections,
 structures), the provided complex value shall also set all underlying attributes e.g., array
 elements.
 - The semantics shall be same as of modifying (overriding) parts of the referred Template just before it is used for instantiation, but these overrides shall not persist in the referred Template and shall only concern this particular instantiation.
 - In pattern (2) above, Consumers may erase any Template attributes by specifying either

```
"attribute": null
```

for the attribute in the JSON serialization, or

```
<attribute/>
```

939 in the XML serialization for that attribute.

940 **Examples**:

941 Here is an example of creation pattern (1) using a MachineTemplate by value (in JSON):

958 In the previous example:

959 960

961

964

980

981

982 983

984

985

986

987

988 989

990

991 992

994

The attributes name and description are instance-level settings because they are outside the machineTemplate element (i.e., they set attribute values in the new created Resource, not in the Template used to create the Resource). The name of the new Machine is "myMachine123".

This Machine is connected to an existing Network of reference

(http://example.com/networks/net1), as specified in the Template complex attribute.

Here is an example of creation pattern (2) using a MachineTemplate by reference:

```
965
966
        "resourceURI": "http://schemas.dmtf.org/cimi/1/MachineCreate ",
967
        "name": "myMachine456",
968
        "description": "A machine connected to a pre-existing volume",
        "machineTemplate": { "href": "http://example.com/machineTemplates/72000",
969
          "credential": { "href": "http://example.com/myCredential" }
970
971
          "networkInterfaces": [
972
            { "addresses": [ { "address": { "href": "http://example.com/addresses/add4"
973
      }}, { "address": { "href": "http://example.com/addresses/add5" }} ],
974
             "network": { "href": "http://example.com/networks/net1" },
975
             "state": "ACTIVE" }
976
977
978
        }
979
```

In the above example, a new machine named "myMachine456" is created, also connected to the same existing Network as in example (1), but with a different set of Addresses. Two kinds of attributes are provided with values at creation time in this example:

- Instance-level attribute settings: these shall directly update similar attributes in the created Resource, here name and description.
- Template-level overrides: The referred MachineTemplate is used for creating the Machine, but the credential attribute in this Template is (temporarily) overridden by the credential provided in the creation request as is the networkInterfaces array. In case such attributes were not present in the referred Template, they are added (temporarily) just for this Machine creation.

Some of the create requests allow for configuration type of Resources to be passed by-reference or by-value as well - e.g., Credential on a Machine create operation. The processing rules defined above applies in those cases as well.

- 993 If the response has a 201 status code, the response shall include:
 - HTTP Location header with a reference to the new Resource

995 If the response to a create request includes a serialization of the new Resource, the response shall additionally include:

- HTTP Content-Type header
- 998
 HTTP Content-Length header
- 999 For example, the response can be:

997

1006

1021

```
1000 HTTP/1.1 201 Created

1001 Location: <location>
1002 Content-Type: application/(json|xml)
1003 Content-Length: <length>
1004
1005 <serialization of new resource>
```

4.2.1.2 Retrieving a representation of a Resource

1007 To retrieve a representation of Resource, an HTTP GET request is sent to the Resource's URI.

1008 For example, the request can be:

```
1009

GET <ResourceURI> HTTP/1.1

1010

Host: <hostname>

1011

Accept: application/(json|xml)
```

- 1012 If the response has a 200 status code, the response shall include:
- 1013 HTTP Content-Type header
- 1014 HTTP Content-Length header
- 1015 For example, the response can be:

```
1016
HTTP/1.1 200 OK

1017
Content-Type: application/(json|xml)

1018
Content-Length: <length>
1019

1020
<serialization of resource>
```

4.2.1.3 Updating a Resource

To update a Resource's state, an HTTP PUT request containing the complete, updated representation is sent to a designated editurial for that Resource type. Consumers shall include all non-empty attributes of the Resource in the PUT request - including ones that it might not support or understand that were returned in a GET response. This is to ensure that a client does not inadvertently modify (erase) data in a Resource by excluding it from the full representation of the Resource.

In many cases, this edituri is the same as the URI of Resource itself. Retrieving the Resource representation shall include an "edit" operation, which contains the edituri that is to be used, if the requester is allowed to modify the Resource.

While processing a PUT request, if the server detects that an attempt is being made to update a read-only, or immutable, attribute, it shall silently ignore that attribute update request and shall not generate an error. This rule applies to Resource partial updates as well.

- Because of potential conflicts that might occur due to multiple concurrent updates, Consumers should use the partial update mechanism, defined in 4.2.1.3.1, to reduce the chances of mistakenly updating
- 1035 attributes with out-of-date data.
- 1036 The HTTP PUT request shall include:
- CIMI serialization of the updated Resource in the HTTP Body
- 1038 HTTP Content-Type header
- + HTTP Content-Length header
- 1040 For example, the request can be:

```
1041
PUT <editURI> HTTP/1.1
1042
Host: <hostname>
1043
Accept: application/(json|xml)
1044
Content-Type: application/(json|xml)
1045
Content-Length: <length>
1046
1047
<serialization of request to update a resource>
```

1048 If the response includes a serialization of the updated Resource and has a status code of 200, this response shall include:

- 1050 HTTP Content-Type header
 - HTTP Content-Length header
- 1052 For example, the response can be:

1051

1058

1065

1066

1067

1068

1069

```
1053

HTTP/1.1 200 OK

Content-Type: application/(json|xml)

Content-Length: <length>

1056

1057

<serialization of updated resource>
```

4.2.1.3.1 Partial updates to a Resource

For clarity, this clause explains how to use the \$select query parameter (see clause 4.1.6.3) to subset a Resource for the purposes of only operating on a selected set of top-level attributes.

To update only certain top-level attributes of a Resource, a Consumer may include only the altered attributes in the representation of the Resource within the HTTP request body. If this request is made, the URI to the Resource shall include the attributes to be modified as a comma-separated list of query parameters; in other words, the URI shall be of the form:

```
http://example.com/resource?$select=attribute1,attribute2,...
```

Only the attributes listed in the URI's query parameters shall be modified; attributes not listed in the URI shall not be directly modified by the request. Note that this circumstance does not preclude the modification of one attribute causing side-effects that result in the modification of an attribute not listed in the query parameters.

Any attribute listed in the URI but not included within the HTTP request body shall be reset to a Resource specific value (e.g., removed).

- 1072 From an HTTP perspective, the updated subsetted Resource is a distinct one. The semantics of a normal
- 1073 HTTP PUT are adhered to; it is a complete replacement update of the specified Resource. From the
- 1074 Consumer's perspective, the partial update is interpreted and executed by the Cloud Service Provider,
- and some part of the Resource is changed.
- 1076 Adhering to the generic PUT semantics defined previously, any attribute of the original (full) Resource
- 1077 included within the HTTP request body shall result in an error being generated if that attribute is not listed
- in the \$select query parameter see clause 5.4. Note that this is due to these attributes being unknown
- 1079 to this subsetted Resource.
- 1080 The following sample request updates just the name and description attributes of a Machine:

```
1081 PUT /machines/myMachine?$select=name,description HTTP/1.1

1082 Host: <hostname>

1083 Accept: application/xml

1084 Content-Type: application/xml

1085 Content-Length: <length>

1086

1087 <machine>

<name>My New Machine</name>
```

The name attribute is set to "My New Machine" and the description attribute is erased.

4.2.1.4 Deleting a Resource

</Machine>

To delete a Resource, an HTTP DELETE request is sent to a designated <code>deleteURI</code> for that Resource type. In many cases, this <code>deleteURI</code> is the same as the URI of Resource itself. Retrieving the Resource representation shall include a "delete" operation, which contains the <code>deleteURI</code> that is to be used, if the requester is allowed to delete the Resource.

1096 For example, the request can be:

```
1097 DELETE <deleteURI> HTTP/1.1
1098 Host: <hostname>
```

- 1099 If the Resource has a State attribute, its value shall be "DELETING", while the Provider is processing this operation.
- 1101 For example, the response can be:

```
1102 HTTP/1.1 200 OK
```

1103 **4.2.1.5 Other operations**

- While some modifications to the Resources in the model can be done by the way of a simple update (PUT) operation to the Resource's edituri, sometimes a more complex set of actions needs to be taken. In these cases, the operations shall be modeled as HTTP POSTs to the operation specific URI of
- 1107 the Resource.

1089

1090

1091

1092

1093 1094

- For each of the Resources that define additional operations, a description of the HTTP request and response bodies is provided. However, the general HTTP interaction are as described below.
- 1110 The request shall be of the following form:
- 1111 POST <operationLinkURI> HTTP/1.1

```
1112
    Host: <hostname>
1113
    Accept: application/(json|xml)
1114
    Content-Type: application/(json|xml)
1115
    Content-Length: <length>
1116
1117
    <serialization of request to perform some action>
```

- 1118 The form of the response varies depending on the operation and is defined by the operation itself.
- Note that the definition of the Create operation (see clause 4.2.1.1) follows this same pattern. It is just called out for ease of reference.

4.2.1.6 Synchronous operations

- If a Provider supports the Job Resource, each incoming PUT, DELETE, POST request shall result in a

 Job Resource being created and an absolute URI reference to that Job Resource shall be returned back
- 1124 to the client by the way of the CIMI-Job-URI HTTP Header in the HTTP response message:

```
1125 CIMI-Job-URI: <uri-to-Job>
```

- In this case, the requested operation shall be complete and the Job URI shall point to a completed Job. If the Job is not complete, the server shall return a 202 and follow the instructions for Asynchronous
- 1128 operations.

1121

1129

1140

1141

1142

1143

1144

1145

1146

1147

4.2.1.7 Asynchronous operations

- 1130 In some cases, an operation requested by the client may take an undetermined amount of time to be
- 1131 completed. For example, creating a new Machine or starting an existing Machine may take a relatively
- long time to be completed. In these cases, it is not practical to complete these operations within a
- 1133 reasonable HTTP request timeout interval, so the Provider shall return an HTTP "202 Accepted" response
- 1134 code.
- As with synchronous operations, if a Provider supports the Job Resource, it shall create a Job Resource
- 1136 for the incoming request and return a reference to that Job Resource back to the client by the way of the
- 1137 CIMI-Job-URI HTTP Header in the HTTP response message. Additionally, in the case of a "202
- 1138 Accepted" response code, the Provider may also return any of the following in the HTTP response body:
- A representation of the Job Resource, if one was created.
 - A partial representation of the response message as if the operation were a synchronous operation. For example, when creating a new Machine, the response message may include a partial representation of the new Machine in the response message. The list of attributes of the Resource that is returned is implementation specific and based upon how much information is available at the time the response message is generated, but it shall be consistent with the definition of the full Resource representation. In the case of a create operation, the Provider may also include an HTTP Location header referencing the "to be created" Resource, if it is known.
 - An empty response body.
- Note that the decision as to whether any particular operation is synchronous or asynchronous is at the server's discretion.

1150 **4.3 OVF support**

- 1151 The Open Virtualization Format (OVF) Specification (DSP0243) describes an open, secure, portable,
- efficient, and extensible format for the packaging and distribution of software to be run in virtual

- 1153 machines. OVF support in CIMI allows an OVF package to be used to create CIMI management
- resources by importing the package. Additionally, CIMI management resources can be exported into an
- 1155 OVF package. The actual support for the OVF package is typically provided by a hypervisor that is
- 1156 managed by the CIMI provider. The import of an OVF package exposes CIMI specific constructs and
- 1157 parameters as a result of the import without altering the original OVF package. Thus the CIMI resources
- that are created as a result of the import form a "View" of what the hypervisor did; however, other (non-
- 1159 CIMI mapped) information from the OVF package may have been used by the hypervisor in its import.
- 1160 This other information is implementation dependent and is not further touched upon by this standard.
- 1161 An OVF package can support single virtual machines (VMs) corresponding to a single CIMI Machine or
- 1162 MachineTemplate (see clause 5.14.1) or may also support a complex hierarchy of VMs and their
- related Resources corresponding to a CIMI System or SystemTemplate (see clause 5.13.1) and
- 1164 related CIMI management resources.
- 1165 OVF support is covered in more detail in ANNEX A.

5 Model

1166

- 1167 This model assumes that a business relationship has already been established between the Consumer
- 1168 and the Provider. This relationship may include financial terms, creating separately administered clouds
- that the consuming organization is paying for, and the establishment of authentication credentials to
- access the administrative entry point for each cloud. The scope of this model is one separately
- 1171 administered cloud.
- 1172 The CIMI model is described here by using a tabular representation. It is inspired from Entity-Relationship
- 1173 modeling, where each entity is modeling a significant cloud resource for which independent access and
- 1174 manipulation is expected. Relationships between resources use a referential mechanism based on
- 1175 unique identifiers that is expected to be already supported by the implementation environment and
- 1176 protocol (e.g., URIs for HTTP).
- 1177 The model is self-describing and allows for querying its own metadata, e.g., to discover which extensions
- 1178 have been implemented. The model is also extensible in different ways (see clause 5.1).
- 1179 Along with this model, a serialization of its entities is defined (both in XML and JSON).
- 1180 An alternative UML diagram representation is provided for each major group of resources.

1181 **5.1 Resource wrappers**

- 1182 The serialization of Resource instances in the model follow these conventions. Consider the serialization
- 1183 of a Resource named "MyResource":

1184 JSON serialization:

The Resource is serialized as an object wrapping all its attributes, but without a wrapper name. The
Resource includes a resourceURI with a URI for the type of Resource being serialized. For example:

XML serialization:

1190

1191 The Resource is serialized as an element with name equal to the Resource name; for example:

```
1192 <MyResource xmlns="http://example.com">
1193 <attribute> value </attribute>
```

1194	
1195	5.2 Extensibility
1196 1197	There are two types of extensibility mechanisms defined by the CIMI model; one is intended for use by Consumers whilst the other is to be used by Providers.
1198 1199 1200 1201 1202 1203	The first allows for a CIMI Consumer to add additional data to a Resource. Each Resource in the CIMI model has an attribute called "properties". Consumers, when creating or updating a Resource, may store any name/value pair in the properties attribute. CIMI Providers shall store and return these values to the Consumer. There is no obligation for the Provider to understand or take any action based on these values; they are there for the Consumer's convenience. Providers shall not add elements to this properties attribute.
1204 1205	The second type of extensibility mechanism allows for Provider defined extensions and this specification includes the ResourceMetadata Resource for this purpose. ResourceMetadata may be used to
1206 1207	• express constraints on the existing CIMI defined Resource attributes (e.g., express a maximum for the 'cpu' attribute of the MachineConfiguration Resource)
1208 1209 1210	 introduce new attributes for CIMI defined Resources together with any constraints governing these (e.g., a new 'location' attribute for the Volume Resource that takes values from a defined set of strings)
1211 1212	 introduce new operations for any of the CIMI defined Resources (e.g., define a new 'compress' operation for the Volume Resource)
1213 1214	 express any Provider specific capabilities or features (e.g., the length of time that a Job Resource is retained after Job completion and before this is deleted)
1215 1216 1217	It is recommended that Providers use the ResourceMetadata Resource to advertise these attributes, operations, and capabilities along with any constraints that might need to be understood by Consumers. The ResourceMetadata Resource is defined in clause 5.11.
1218 1219 1220 1221 1222	If a Provider receives a message containing an unknown or unsupported attribute, it shall reject the request. If a Consumer receives a message containing an unknown or unsupported attribute, it shall silently ignore the attribute. However, Consumers are required to include those attributes in messages sent back to the Provider. Note in these cases the Consumer is not required to understand or process the unsupported attribute, but merely echo it back to the Provider.
1223	5.3 Identifiers
1224 1225	All identifiers (e.g., Resource names, attributes, operations, parameter names) defined by this specification, or defined by the way of an extension, shall adhere to the following rules:
1226	Identifier names shall be treated as case sensitive.
1227	Identifier names shall only use the following set of characters:
1228	 Uppercase ASCII (U+0041 through U+005A)
1229	 Lowercase ASCII (U+061 through U+007A)
1230	o Digits (U+0030 through U+0039)
1231	Underscore (U+005F)

Identifier names shall not start with a Digit (U+0030 through U+0039).

1233	Note that these rules de	not apply to the	"name" common	attribute define	ed in clause 5.10.1
------	--------------------------	------------------	---------------	------------------	---------------------

1234 **5.4 Attribute constraints**

- 1235 Each attribute of the Resources in the CIMI model is augmented by a set of constraints that further qualify
- 1236 the attribute that is being defined. For each attribute, there is a Provider and a Consumer set of
- 1237 constraints because each might differ. The following constraints are possible:

1238 support optional:

- 1239 This constraint indicates that support for this attribute is optional. If supported, Providers should advertise
- 1240 its support through ResourceMetadata. See clause 5.2 for information concerning the processing of
- 1241 unsupported and unknown attributes. See clause 5.5.14 regarding empty attribute values.
- 1242 Non-empty Consumer supported writeable (i.e., read-write and write-only) attributes shall always be
- included as part of the Resource representation sent from Consumers to Providers, including create
- 1244 requests.
- 1245 Non-empty Provider-supported attributes shall always be included as part of the Resource representation
- 1246 sent from Providers to Consumers.

1247 support mandatory:

- 1248 This constraint indicates that support for this attribute is required by compliant implementations. If present
- on a nested attribute, this attribute is required to be supported only if the parent attribute is supported.
- 1250 See clause 5.5.14 regarding empty attribute values.
- Non-empty mandatory writeable (i.e., read-write and write-only) attributes shall always be included as part
- 1252 of the Resource representation sent from Consumers to Providers including create requests.
- 1253 Non-empty Provider mandatory attributes shall always be included as part of the Resource representation
- 1254 sent from Providers to Consumers.

1255 immutable:

- 1256 This Provider constraint indicates that the attribute, once set, shall never change for the lifetime of the
- 1257 Resource.

1258 mutable:

- 1259 This Provider constraint indicates that the attribute may be modified. Providers shall always have the
- 1260 ability to modify these attributes. Whether Consumers have the ability to modify these attributes shall be
- indicated by the read-only, read-write, and write-only constraints.

1262 read-only:

- 1263 This Consumer constraint indicates that the attribute may be retrieved but not updated by Consumers.
- 1264 Read-only attributes are not required to appear in the serialization of Resources in create or update
- request messages. If present, they shall be silently ignored by the Provider. Read-only attributes shall
- 1266 appear in the serialization of Resources sent from Providers.

1267 read-write:

- 1268 This Consumer constraint indicates that the attribute may be retrieved and/or updated by Consumers.
- 1269 Read-write attributes shall appear in the serialization of Resources sent to and from Providers. Providers
- 1270 may further constrain whether Consumers can update these attributes and should indicate this by the way
- 1271 of ResourceMetadata.

- 1272 write-only: 1273 This Consumer constraint indicates that the attribute may be updated by Consumers but are not 1274 retrievable by Consumers, typically for security reasons. Write-only attributes shall appear in the 1275 serialization of Resources sent to Providers but shall never appear in the serialization of Resources sent 1276 from Providers. 1277 5.5 Data types and their serialization 1278 Unless specifically asked to not include certain attributes in the Resource representation, the absence of 1279 an optional attribute in the representation means that the attribute has no value (i.e., is undefined). 1280 meaning there is no notion of an optional attribute having an implied value. Note that a client cannot 1281 distinguish (from just looking at the returned representation) whether a particular attribute is not supported 1282 from one that does not exist. Likewise, an absent attribute from a Resource representation as the input to
- 1284 The following clauses describe the data types and values that are used within the model definition tables.

an update operation means that the Consumer is requesting that the Provider remove that attribute.

1285 **5.5.1 boolean**

- 1286 A value as defined by xs:boolean per XML Schema Part 2, with the exception that the only allowable
- values are either "true" or "false." The value is case sensitive.
- 1288 If serialized in JSON these values shall be of JSON type: boolean
- 1289 If serialized in XML these values shall be of XML Schema type: xs:boolean
- 1290 **5.5.2 dateTime**
- 1291 A value as defined by xs:dateTime per XML Schema Part 2, which is consistent with DMTF DSP4004
- 1292 and ISO 8601. The timestamp should preserve time zone information, i.e., include a local time component
- 1293 and an offset from UTC.
- 1294 Any constraints on the specific ranges allowed for any particular attribute are specified by that attribute's
- 1295 definition or at runtime by the Provider by the way of the metadata discovery mechanisms defined by this
- 1296 specification.
- 1297 For example, Monday, May 25, 2012, at 1:30:15 PM EST is represented as:
- 1298 2012-05-25T13:30:15-05:00
- 1299 If serialized in JSON these values shall be of JSON type: string
- 1300 If serialized in XML these values shall be of XML Schema type: xs:dateTime
- 1301 **5.5.3 duration**
- 1302 A value as defined by xs:duration per XML Schema Part 2. Any constraints on the specific ranges
- 1303 allowed for any particular attribute shall be specified by that attribute's definition or at runtime by the
- 1304 Provider by the way of the metadata discovery mechanisms defined by this specification.
- 1305 If serialized in JSON these values shall be of JSON type: string
- 1306 If serialized in XML these values shall be of XML Schema type: xs:duration

- 1307 **5.5.4 integer**
- 1308 A value as defined by xs:integer per XML Schema Part 2. Any constraints on the specific ranges
- allowed for any particular attribute shall be specified by that attribute's definition or at runtime by the
- 1310 Provider by the way of the metadata discovery mechanisms defined by this specification.
- 1311 If serialized in JSON these values shall be of JSON type: *number*
- 1312 If serialized in XML these values shall be of XML Schema type: xs:integer
- 1313 **5.5.5 string**
- 1314 A value as defined by xs:string per XML Schema Part 2. Any constraints on this type for any particular
- attribute shall be specified by that attribute's definition or at runtime by the Provider by the way of the
- metadata discovery mechanisms defined by this specification.
- 1317 If serialized in JSON these values shall be of JSON type: string
- 1318 If serialized in XML these values shall be of XML Schema type: xs:string
- 1319 If serializing an attribute of type string, the serialization shall omit this attribute in case of an empty string.
- 1320 **5.5.6 ref**
- 1321 A reference to another Resource.
- 1322 References allow for Consumers to navigate to Resources. By starting at the Cloud Entry Point and
- 1323 following the references that appear in the retrieved Resources, Consumers are able to recursively
- 1324 discover and navigate to all other Resources.
- As a general rule, if an attribute is of type "ref", its value shall be held by an attribute named "href"
- 1326 (both in JSON and XML).
- 1327 JSON serialization:
- 1328 In the JSON serialization the href property appears as of type "string." If an attribute is of type "ref",
- the name of this attribute shall appear as a key, with the href property as it a nested value. For example,
- 1330 a Resource attribute "myvolume" of type "ref" is serialized as:
- "myvolume": { "href": string }
- 1332 XML serialization:
- 1333 In the XML serialization the href attribute appears as type "xs:anyURI." If an attribute is of type "ref,"
- the name of this attribute shall appear as name of an XML element with the href property as an (XML)
- 1335 attribute. For example, a Resource attribute "myvolume" of type "ref" is serialized as:
- 1336 <myvolume href="xs:anyURI"/>
- 1337 References in both JSON and XML have an extensibility point that allows for additional information (such
- as the target Resource to be included "by value") if supported. For convenience, the JSON and XML
- 1339 representations, as shown above, exclude the implicit extensibility points that would allow for the
- 1340 attributes of the target Resource to be included if desired. So, more accurately the above representations
- 1341 might be written as follows:
- 1342 For JSON:
- 1343 "myvolume": { "href": string, ... }
- 1344 and in XML:

```
1345 <myvolume href="xs:anyURI"> xs:any* </myvolume>
```

1346 However, for brevity the extensibility points are excluded from the serialization of the Resources.

5.5.7 map

1347

1357

1358

1359 1360

1367

1368

1369 1370

1371

1374

1375

1376

- A list of key/value pairs. The same "key" shall not be used more than once within an attribute. The "key" is case sensitive.
- 1350 If serializing an attribute of type map, the serialization shall omit this attribute in case of an empty map.

1351 **5.5.8 structure**

- Attributes of this type are complex attributes made up of a set of nested attributes. For each attribute of this type, there is an additional table defining those nested attributes.
- A nested structure can be considered a complex type definition. Structures may be named or unnamed.
- 1355 Table 2 is an example of named structure:

1356 Table 2 – Named structure

Name	summary	
Attribute	Туре	Description
low	number	Number of "low" occurrences
medium	number	Number of "medium" occurrences
high	number	Number of "high" occurrences
critical	number	Number of "critical" occurrences

JSON serialization:

In JSON, the name of the structure (i.e., of the type it represents) never appears. In other words, whether the structure is named or not does not matter. An attribute named "systemIncidents" of type "summary" (as above) is serialized as follows:

```
"systemIncidents": {
    "low": number,
    "medium": number,
    "high": number,
    "critical": number
```

XML serialization:

In XML, the name of the structure (i.e., of the type it represents) never appears. In other words, whether the structure is named or not does not matter. The same previous "systemIncidents" example is serialized so that the structure sub-attributes become XML attributes of a <systemIncidents> XML element wrapper:

NOTE A large number of sub-attributes of atomic type in a structure may be represented alternatively as XML child elements for better readability. Both options are available; however, the same structure shall be serialized the same way across Resources.

1377 **5.5.9 byte[]**

- 1378 An arbitrary set of bytes meant to represent a block of binary data. Any constraints on this type for any
- particular attribute shall be specified by that attribute's definition or at runtime by the Provider by the way
- of the metadata discovery mechanisms defined by this specification.
- 1381 If serialized in JSON, these values shall be of JSON type: string
- 1382 If serialized in XML, these values shall be of XML Schema type: xs:hexBinary
- 1383 **5.5.10 URI**

1390

- The format and syntax of the attributes of type "URI" is defined by RFC3986.
- 1385 Unless otherwise noted, this specification does not mandate whether Providers use relative or absolute
- 1386 URI in the HTTP response bodies.
- 1387 If URIs are specified as relative URIs, they shall be relative to the baseURI.
- 1388 The algorithm used for converting a relative URI to an absolute URI shall be as described in section 5.2 of
- 1389 RFC3986. Table 3 illustrates how relative URIs are resolved against base URIs:

Table 3 – Converting a relative URI to an absolute URI

Base URI	Relative URI	Absolute URI
http://example.com/	p1/file	http://example.com/p1/file
http://example.com/c1/	p1/file	http://example.com/c1/p1/file
http://example.com/c1/c2/	p1/file	http://example.com/c1/c2/p1/file

- 1391 If relative URIs are used, the baseURI shall end with a trailing slash and relative URIs shall not begin
- with a leading slash. This format is consistent with most URI resolve utilities and produces the same
- results as a simple string concatenation algorithm.
- 1394 If serialized in JSON, these values shall be of JSON type: string
- 1395 If serialized in XML, these values shall be of XML Schema type: xs:anyURI
- 1396 **5.5.11 Arrays**
- 1397 An array represents an ordered list of items of the same type. An array shall always appear as an
- 1398 attribute of a Resource, and is only accessible as such (it is not a separately addressable Resource). If a
- 1399 Resource is deleted, the items in its arrays shall also be deleted. However, in case these items were just
- 1400 references to other Resources, these referred Resources are not affected. (See the semantics of
- 1401 references in 5.7.)
- 1402 Attributes that are arrays are defined by using the notation itemType[], where itemType is the type
- 1403 name for each item of the array. If the type is a structure, not a simple data type, it is recommended as a
- 1404 convention in the model that the name of an array be the plural of a name that characterizes each item.
- 1405 For example, an array of volume items or of references to these may be named "volumes."
- 1406 If an attribute is of type of references (ref[]) and more generally array of an atomic type the
- 1407 definition in the model shall include an "Array item name" that may be used in its serialization.
- 1408 JSON serialization:
- 1409 Within this specification, arrays in JSON are serialized with a wrapper property. The wrapper name shall
- 1410 be same as the attribute name for the array. For example, a "things" attribute of type "thing[]" is
- 1411 serialized as:

```
1412 "things" : [
1413 { ... }, +
1414 ] ?
```

1415 If the items in the array are structures, the structure name shall not be present in the JSON serialization.

In the case of an array of references, i.e., where the "ref" type applies to each element of the array, each element shall simply be serialized as an href property within a JSON array. For example, an array "things" of type "ref[]" is serialized as:

```
"things": [
{ "href": string }, +
] ?
```

NOTE If serializing arrays, conformant implementations shall not include empty arrays (i.e., arrays that contain no child properties) in the JSON serialization. Notice that the child of the "things" property is defined with a "+", meaning at least one child is required. This requirement ensures that the JSON serialization is minimized and only includes the wrapping "things" element if, and only if, there is at least one "thing" in the array.

XML serialization:

1416

1417

1418

1419

1420

14211422

1423

1424

1425

1426

1427

1428

1429

1430 1431

1435

1436

1437 1438

1439

1440

1441

1442

1443

1444

1445

The XML serialization of arrays requires each item of the array to be represented as an element. These elements shall be consecutive and contiguous in the serialization and the name of each element (tag name) shall be the name of the element type (the name that appears before "[]" in the array type). For example, a "things" attribute shall be serialized as a list of items named "thing", where "thing" is the name of a structure:

There is no wrapper element for an array in XML.

In the case of an array of references, i.e., where the "ref" type applies to each element of the array, the array is serialized as a list of XML elements without wrapper. Each element is named per the "Array item name" value specified in the attribute's definition. For example, an array "things" of type "ref[]" where the "Array item name" is "thing" is serialized as:

```
<thing href="xs:anyURI"/> +
```

5.5.12 Collections

Like arrays, Collections are groupings of Resources of the same type. In contrast with arrays, Collections are themselves Resources that have their own URI and can be independently accessed. Collections also allow for an optimized and convenient interaction pattern by providing a specialized set of operations that avoid replacing a large number of items when updating the set.

This specification uses Collections if the set of items in the list is modified often and potentially by multiple
Consumers. Conversely, arrays are used if it is expected that the list of items is not modified often or can
be easily modified by substitution of the entire list, and thus the overhead of managing these items as
separate Resources might be burdensome.

Attributes that are Collections are represented as type "collection[itemType]." The Resource type of the Collection items are specified inside the brackets; for example an attribute that is a Collection of Machines is expressed as "collection[Machine]." These are serialized as a reference to a Collection Resource. For brevity, while these attributes are "references" the word "ref" or "reference" does not appear in the model definition tables - simply the type "collection[itemType]" appears.

- To each one of these Resource items, shall correspond an entry in the Collection. These Resources items are assumed to be of a complex type and are separately addressable and manageable. While different Collections contain entries of different Resource types, all Collections follow the pattern described below:
 - Collections shall contain an id attribute that acts as a "self pointer." Retrieving the data at this reference shall return the Collection. In the XML representation, each Collection shall be wrapped by a <Collection> element.
 - Collections shall contain a count attribute that indicates the number of Resources in the Collection at the time the Collection was queried.
 - Collections shall contain a list of Resources that make up the Collection. As with all arrays, if there are no Resources in the Collection, the serialization of the list shall be omitted.
 - As with all Resources in the CIMI model, each Resource in the Collection shall have an id attribute that acts as a "self pointer." Retrieving the data at this reference shall return just that one Resource and not any parent Resource, such as the Collection or array attribute.
 - Adding new Resources to the Collection shall be done through the "add" operation defined within the Collection. Note that lack of an "add" operation on the Collection indicates that new Resources are not permitted at that time.
 - Deleting Resources from the Collection shall be done through a "delete" operation on the Resource itself.
 - Unless otherwise specified, deleting a Collection shall also delete all of the Resources that make up the Collection, but shall not delete any tertiary Resources referenced by the to-be-deleted Collection Resources.
 - Collections shall be deleted if their owning Resource is deleted.
- 1478 The Resources in a Collection are of two kinds:

1459

1460

1461

1462

1463

1464

1465

1466

1467

1468

1469

1470

1471

1472

1473

1474

1475

1476

1477

1479

1480 1481

1482

1483

1484

1485

1486

1487 1488

1489

14901491

1492

1493

1494

- an infrastructure Resource (such as those listed in the Cloud Entry Point, or those embedded in an entity such as the disks inside a Machine)
- an intermediary Resource that holds a reference to an infrastructure Resource, called the "target Resource"

By convention, intermediary Resources have a name that concatenates the name of the Resource owning the Collection, with the name of the target Resource, e.g., MachineVolume is the name of the intermediary Resource that is used to connect a Machine to a Volume.

Collections of intermediary Resources allow for decoupling the lifecycle of a Collection (and of its owning entity) from the lifecycle of the actual target Resources. For example, deleting a Collection shall delete its intermediary Resources but not its target Resources. In case the reference to the target Resource is a mandatory attribute of the intermediary Resource, the intermediary Resource cannot have a longer lifecycle than the target Resource.

• If a target Resource is deleted, the Provider shall also delete any intermediary Resource that has a reference to this Resource as the value of a mandatory attribute.

The serialization of Collections shall adhere to the following pattern:

```
1495 { "resourceURI": string,
1496 "id": string,
```

```
1497
                "count": number,
1498
                "resourceSpecificGroupingName": [
1499
                   { "resourceURI": string,
1500
                     "id": string,
1501
                     "name": string, ?
1502
                     "description": string, ?
1503
                     "created": string, ?
1504
                     "updated": string, ?
1505
                     "properties": { string: string, + }, ?
1506
                     ... entry specific data ...
1507
                     "operations": [
1508
                      { "rel": "edit", "href": string }, ?
1509
                      { "rel": "delete", "href": string } ?
1510
                    ] ?
1511
                     . . .
1512
                  } +
1513
                ], ?
1514
                "operations": [ { "rel": "add", "href": string } ? ]
1515
1516
```

XML serialization:

```
1518
              <Collection resourceURI="xs:anyURI" xmlns="http://schemas.dmtf.org/cimi/1">
1519
                <id> xs:anyURI </id>
1520
                <count> xs:integer </count>
1521
                <ResourceSpecificElementName>
1522
                  <id> xs:anyURI </id>
1523
                  <name> xs:string </name> ?
1524
                  <description> xs:string </description> ?
                  <created> xs:dateTime </created> ?
1525
1526
                  <updated> xs:dateTime </updated> ?
1527
                  property key="xs:string"> xs:string  *
1528
                  ... entry specific data ...
1529
                  <operation rel="edit" href="xs:anyURI"/> ?
1530
                  <operation rel="delete" href="xs:anyURI"/> ?
1531
                  <xs:any>*
                </ResourceSpecificElementName> *
1532
1533
                <operation rel="add" href="xs:anyURI"/> ?
1534
                <xs:any>*
1535
              </Collection>
```

- 1536 Where the resourceURI attributes shall contain the Collection or Resource specific URIs for that type of
- 1537 Collection, and resourceSpecificGroupingName and ResourceSpecificElementName shall be
- 1538 replaced with the name of the Collection-specific Resource name, e.g., machines in JSON or Machine
- 1539 in XML.

1540

1547

1552

1553

1554

1555

1556

1557

1558

1559

1560

1561

1562 1563

1564

1565

1566

1567

1568

5.5.12.1 Adding items to Collections

- 1541 Invoking the "add" operation of a Collection shall add a new Resource to the Collection. The contents of
- the request body shall be either a representation of the new Resource being added to the Collection, or a
- representation of the Template associated with the new Resource being created. This specification
- indicates which Resources require the use of a Template.
- For example, to add a new Volume to the volumes Collection of a Machine, the "add" operation's request body shall be serialized as follows:

JSON serialization:

XML serialization:

```
<MachineVolume xmlns="http://schemas.dmtf.org/cimi/1">
  <initialLocation> xs:string </initialLocation>
  <volume href="xs:string"/>
</MachineVolume>
```

Note that while deleting this type of Resource from the Collection deletes and removes the Resource from the Collection, it shall not delete the referenced target Resource itself - in this case the Volume.

If creating a new Resource that requires the use of a Template, the "add" operation shall contain:

- The "common attributes" as defined by clause 5.10.1.
- The Resource specific data needed to create it. This data shall either be a reference to the Resource-specific Template Resource or the Resource-specific Template Resource itself inlined.
- In the XML case, a wrapper element (named after the pattern < ResourceNameCreate>).

For example, to create a new Machine (which requires the use of a Template) and add it to the MachineCollection, the "add" operation of the MachineCollection shall be serialized as follows:

XML serialization:

1576

1585

1591

1605

1584 The MachineCollection has a new Machine:

JSON serialization:

XML serialization:

- 1597 The processing of the "add" operation shall adhere to the semantics defined in clause 4.2.1.1.
- Regardless of whether a Template is used, the "add" operation shall create the new Resource and add it to the Collection and a reference (URI) to the new entry shall be returned in the response message in the HTTP Location header.
- 1601 **5.5.13 "Any" type**
- Some attributes are polymorphic and can hold various data types, the list of which is indicated in their description. In such cases, the type of the attribute shall be indicated as "any" in the model representation.

5.5.14 Empty attribute values

- Attributes of the following types are omitted in cases where they have an empty value: string, map, array, and Collection. Apart from being "Provider optional" or "Consumer optional", an empty value is the third
- reason that the serialization schema contains an '?' or an '*' for an attribute.
- Other attribute types do not have empty values and shall not be omitted from the serialization for this reason.

1611 **5.6 Units**

Some of the Resources defined by this specification have attributes that describe an amount of something that belongs to, or is associated with, that Resource. For example, the Machine Resource

has a memory attribute that describes "the size of the memory allocated to this machine." The allowable units of these attributes are listed in Table 4. Their meaning is defined in IEC 80000-13:2008. Their numerical equivalents are provided here for convenience:

Table 4 – Numerical equivalents for attributes

String	Numerical Value	String	Numerical Value
kilobyte	10^3	kibibyte	2^10
megabyte	10^6	mebibyte	2^20
gigabyte	10^9	gibibyte	2^30
terabyte	10^12	tebibyte	2^40
petabyte	10^15	pebibyte	2^50
exabyte	10^18	exbibyte	2^60
zettabyte	10^21	zebibyte	2^70
yottabye	10^24	yobibyte	2^80

5.7 Relationship semantics

A reference between two Resource instances has the semantics of a simple "association." In particular, unless specified otherwise, (a) the same referred instance can be referred by other Resource instances, i.e., be "shared," and (b) the referred Resource instance is not affected if deleting the referring Resource instance (i.e., the Delete operation is a "shallow delete" by default).

The embedding of a subresource inside another Resource, has the semantics of a "composition" (or whole-part relationship in UML). In particular, unless specified otherwise, (a) an embedded subresource cannot be shared by several Resource instances, and (b) if deleting an embedding Resource instance, the embedded subresource instances are also deleted.

5.8 Operations

1614

1615

1616

1617

1618

1627

1628

1629

1630 1631

1632

1633

1634

1635

1636

1637

1638

1642

1643

1644

1645

1646 1647

1648

1649

All Resource operations defined by this specification are optional for Providers to support. Consumers, by the way of examination of a Resource's ResourceMetadata, can determine which operations are supported. However, even for those operations that are supported Consumers still need to examine each Resource's representation to determine which operations are supported at that moment. Whether an operation is supported is based on a number of factors, including state of the Resource and access control rights of the Consumer. Also see clause 4.2. Operations and states are coupled; i.e., if implementing a state-changing Resource operation defined in this specification, the corresponding state(s) shall also be implemented. See the Resource-specific "Operations" clauses for additional detail.

The "State" attribute of Resources that have this attribute shall only change value if

- an operation is performed on this Resource and this operation requires a state change, or
- an error occurred, in this case the "State" attribute shall obtain the value "ERROR".

For example, for a 'start' operation on a Machine both the STARTING and the STARTED states are required to be supported by the Machine, while the Machine can only leave the STARTED state after another state changing operation is requested, unless an error occurs.

Providers can define additional operations and states. Such extensions shall fall into one of these categories:

- a) A new operation that starts from a CIMI-defined state, or leads to a CIMI-defined state, or both. In the latter case, if a CIMI-defined operation already exists for this transition between two CIMI-defined states, it shall also be supported by the Provider in addition to the new operation.
- b) A new Resource state. In that case, a new operation that leads to that state shall also be created. In other words, a Provider-defined operation has to be performed before a Provider-defined state can be reached."

1650 c) A new operation that transitions between two Provider-defined states.

5.9 Alternative model formats

- 1652 It is expected that this specification is implemented by using a variety of technologies. As a convenience,
- 1653 the definition of the model elements are provided in alternative formats that are easily consumable by
- 1654 technology-specific tooling.
- This model is also available in a CIM/MOF format [CIMI-CIM].
- 1656 In the event of inconsistencies between the various formats, the normative text within this specification
- 1657 takes precedence over the XML Schemas and alternative formats, which in turn take precedence over
- 1658 examples.

1651

1659

1660

1661

5.10 Resources

The following clauses detail the attributes of the Resources defined by the CIMI model.

5.10.1 Common attributes

- 1662 Except for ResourceMetadata and Collection Resources (see 5.5.12), the Resources described by
- this document share the following common attributes: see Table 5. There are different requirements for
- primary and secondary CIMI resources. All Resources that are element types of Collections in the
- 1665 CloudEntryPoint shall be primary CIMI resources. All other Resources shall be secondary CIMI
- 1666 resources. An exception to this rule is that the CloudEntryPoint shall be considered a primary
- 1667 Resource.
- 1668 For example, Machine is a primary CIMI resource as the CloudEntryPoint has a Collection with
- 1669 Machine as its element type. However, for example, Machine Volume is a secondary CIMI resource
- 1670 because the CloudEntryPoint does not have a Collection with MachineVolume as its element
- 1671 type.

1672

Table 5 - Common attributes

Attribute	Туре	Description
id	URI	The unique URI identifying this Resource; assigned upon Resource creation. This attribute value shall be unique in the Provider's cloud. Constraints for primary and secondary Resources:
		Provider: support mandatory; immutable Consumer: support mandatory; read-only
name	string	The human-readable name of this Resource; assigned by the creator as a part of the Resource creation input. Constraints for primary Resources:
		Provider: support mandatory; mutable Consumer: support optional; read-write Constraints for secondary Resources:
		Provider: support optional; mutable Consumer: support optional; read-write
description	string	The human-readable description of this Resource; assigned by the creator as a part of the Resource creation input. Constraints for primary Resources:
		Provider: support mandatory; mutable Consumer: support optional; read-write Constraints for secondary Resources: Provider: support optional; mutable
		Provider: support optional; mutable Consumer: support optional; read-write
created	dateTime	The timestamp when this Resource was created. The format should be unambiguous, and the value is immutable .

Туре	Descript	tion		
	Provide			
	Consum	er: supp	ort optional; read-only	
dateTime		The time at which the last explicit attribute update was made on the		
		,	1 ' 1 '	odify
			•	
				,
тар				
				cora
		-		
	Name			
	Data	Туре	Description	
	key	string	The name of the property.	
			Constraints:	
	value	string		
	dateTime map	Constra Provide Consum The time Resource the 'state Constra Provide Consum Map A map of which may also additiona The sam "properti Each pro Name Data key Value Constra Provide Consum Constra Provide Consum Constra Provide Consum Constra Provide	Constraints for Provider: suppor Consumer: suppor Consumer: suppor Consumer: suppor Constraints for Provider: suppor Consumer: suppor Consumer	Constraints for primary and secondary Resources: Provider: support optional; immutable Consumer: support optional; read-only The time at which the last explicit attribute update was made on Resource. Note, while operations, such as "stop", do implicitly methe 'state' attribute, they do not change the 'updated_time'. Constraints for primary and secondary Resources: Provider: support optional; mutable Consumer: support optional; read-only A map of key/value pairs (each entry called a "property"), some of which may control one or more aspects this Resource. Properties may also serve as an extension point, allowing Consumers to readditional information about the Resource. The same "key" shall not be used more than once within a "properties" attribute. Each property shall contain the following nested data: Name property Data Type Description key String The name of the property. Constraints: Provider: support mandatory; mutable Consumer: support mandatory; read-write

1673 The following pseudo-schemas describe the serialization of these attributes in both JSON and XML:

JSON serialization:

1674

1681

```
"id": string,
"name": string, ?
"description": string, ?
"created": string, ?
"updated": string, ?
"properties": { string, + }, ?
```

XML serialization:

5.11 Resource metadata

Implementations of this specification should allow for Consumers to discover the metadata associated with each supported Resource type. Doing so allows for the discovery of Provider defined constraints on the CIMI defined attributes as well as discovery of any new extension attributes or operations that the Provider may have defined. A ResourceMetadata instance contains metadata describing a particular Resource type – e.g., Network, or Machine – including any Provider-specific capabilities or features. The mechanism by which this metadata is made available is protocol specific.

Note that while this specification declares the ResourceMetadata as mutable attributes, it is expected that only administrative users associated with the Provider will update them. Consequently they

1697 remain read-only for Consumers.

Each Resource's metadata shall contain the following pieces of information:

1699

1698

Table 6 - ResourceMetadata attributes

Name	ResourceM	etadata		
Type URI		nas.dmtf.org/cimi/1/ResourceMetadata		
Attribute	Туре	Description		
id	ÜRI	attribute value Constraints: Provider: supp	is immutal port manda	g this Resource; assigned upon Resource creation. This ble, and shall be unique in the Provider's cloud. tory; immutable datory; read-only
typeURI	URI	A unique URI associated with, and denoting, the described Resource type. Constraints: Provider: support mandatory; mutable Consumer: support mandatory; read-write		
name	string	The name of the described Resource type. Constraints: Provider: support mandatory; mutable Consumer: support mandatory; read-write		
attributes attribute[]	attribute[]	metadata asso the set of exter	ciated with nsion attribu	metadata that can be used by clients to discover any each attribute of the described Resource type, including utes not defined in this specification. in the following nested data: Description
		namespace	URI	The namespace in which this attribute is defined. It is recommended that a dereference of this URI returns information about the attribute. This shall not be present if describing a CIMI-defined attribute, but shall be present if describing a non-CIMI defined attribute. Constraints: Provider: support mandatory; mutable Consumer: support mandatory; read-write
		type	string	The data type of the attribute. This shall not be present if describing a CIMI-defined attribute, but shall be present if describing a non-CIMI-defined attribute. Constraints: Provider: support mandatory; mutable Consumer: support mandatory; read-write
		required	boolean	Indicates whether this Resource requires this attribute

Name	ResourceMe	ResourceMetadata			
Type URI	http://schem	nas.dmtf.org/cimi/1/ResourceMetadata			
Attribute	Туре	Description			
					to be present. If absent the implied value is "false." Constraints: Provider: support mandatory; mutable Consumer: support mandatory; read-write
		value constraints Constraints:	any		Type-specific data that describes any constraints on values of this attribute. If absent, there are no constraints. Note that the serialization of these "value constraints" shall be determined by the type of the attribute; see clause 5.11.1. Constraints: Provider: support mandatory; mutable Consumer: support mandatory; read-write
		Provider: sup			
capabilities	capability[]	A set of Provious capability or for Each capability	support optional; read-write der-defined metadata that can be used by Consumer to discove eature provided by this Provider. ty shall contain the following nested data: capability		
		Name			
		Data	Туре		scription
		name	string	<u>Co</u>	e name of the capability. nstraints: pvider: support mandatory; mutable nsumer: support optional; read-write
		uri	URI	Cor Pro	JRI that uniquely identifies the capability at a global el. nstraints: ovider: support mandatory; mutable nsumer: support mandatory; read-write
		description	string	Cor Pro	e human-readable description of the semantic of the bability. nstraints: pvider: support mandatory; mutable nsumer: support optional; read-write
		value Constraints:	any	the "tru by t Cor Pro	e value of the capability. The specific type varies pending on the definition of the capability. If not present capability defaults to a "boolean" type with a value of the indicating that the specific capability is supported the Provider. Instraints: Divider: support mandatory; mutable insumer: support mandatory; read-write
		Provider: sup			
actions	action[]	Consumer: support optional; read-write n[] A set of Provider defined operations that can be used by consumers. This set represents all operations defined for this detype, which may be a superset of those operations a particular		perations that can be used by consumers to act on the ents all operations defined for this described Resource erset of those operations a particular Consumer is actually	
	allowed to use. The subset of allowed operations for a particular Consthose operations returned to this Consumer if querying an instance of Resource type. Note that this attribute is called "actions" so as not to the ResourceMetadata Resource's own operations.		t of allowed operations for a particular Consumer shall be to this Consumer if querying an instance of the described this attribute is called "actions" so as not to conflict with		
		Name		tion	in the following nested data.
		Data		pe	Description
		name		ring	The name of the operation.

Name	ResourceMetadata			
Type URI	http://schemas.dmtf.org/cimi/1/ResourceMetadata			eMetadata
Attribute	Туре	Description		
				Constraints: Provider: support mandatory; mutable Consumer: support mandatory; read-write
		uri	URI	A URI that uniquely identifies the operation at a global level. Constraints: Provider: support mandatory; mutable Consumer: support mandatory; read-write
		description	string	The human-readable description of the semantic of the operation. Constraints: Provider: support mandatory; mutable Consumer: support optional; read-write
		method	string	The protocol-dependent verb to use to perform the operation. Constraints: Provider: support mandatory; mutable Consumer: support mandatory; read-write
		inputMessage	string	The body mimeType of the request message; it may depend on the model format chosen by the Provider. Constraints: Provider: support mandatory; mutable Consumer: support mandatory; read-write
		outputMessage	string	The body mimeType of the response message; it may depend on the model format chosen by the Provider. Constraints: Provider: support mandatory; mutable Consumer: support mandatory; read-write
		Constraints: Provider: support	optional	: mutable
		Consumer: suppo	•	·

When implementing or using ResourceMetadata, Providers and Consumers shall adhere to the syntax and semantics of its attributes as described in the above table as well as in the tables describing embedded Resources or related Collections. Both Consumer and Provider shall serialize this Resource as described below. The following pseudo-schemas (see notation in 1.3) describe the serialization of the Resource in both JSON and XML:

JSON media type: application/json

JSON serialization:

1700

1701

1702

1703

17041705

```
1707
              { "resourceURI": "http://schemas.dmtf.org/cimi/1/ResourceMetadata",
1708
                "id": string,
1709
                "typeURI": string,
1710
                "name": string,
1711
                "attributes" : [
1712
                   { "name": string,
1713
                     "namespace": string, ?
1714
                     "type": string, ?
1715
                     "required": boolean, ?
1716
                     ...value constraints...? } *
```

```
1717
                ], ?
1718
                "capabilities": [
1719
                  { "name": string, ?
1720
                    "uri": string,
1721
                    "description": string, ?
1722
                    "value": any } *
1723
                ], ?
1724
                "actions" : [
1725
                  { "name": string,
1726
                    "uri": string,
1727
                    "description": string, ?
1728
                    "method": string,
1729
                    "inputMessage": string, ?
1730
                    "outputMessage": string ? }, *
1731
                ], ?
1732
                "operations": [
1733
                  { "rel": "edit", "href": string }, ?
1734
                  { "rel": "delete", "href": string } ?
1735
                ] ?
1736
1737
```

XML media type: application/xml

1739 XML serialization:

```
1740
              <ResourceMetadata xmlns="http://schemas.dmtf.org/cimi/1">
1741
                <id> xs:anyURI </id>
1742
                <name> xs:string </name>
1743
                <typeURI> xs:anyURI </typeURI>
1744
                <attribute name="xs:string" namespace="xs:anyURI"? type="xs:string"</pre>
1745
                            required="xs:boolean"? >
1746
                   ...value constraints...?
1747
                </attribute> *
1748
                <capability name="xs:string"? uri="xs:anyURI" description="xs:string"?>
1749
                  xs:any*
1750
                </capability> *
1751
                <action name="xs:string" uri="xs:anyURI" description="xs:string"?</pre>
1752
                        method="xs:string" inputMessage="xs:string"?
1753
                        outputMessage="xs:string"? /> *
1754
                <operation rel="edit" href="xs:anyURI"/> ?
1755
                <operation rel="delete" href="xs:anyURI"/> ?
```

Additional metadata about the Resource or attributes may be included by the Provider.

5.11.1 Serialization of attribute value constraints

The following examples describe the values, syntax, and serialization of the "value constraints" attribute (sub-attribute of "attributes"), which has a type of "any."

1762 type="string"

1759

1763 The JSON shall be of the form:

```
1764 "values": [ string, + ] ?
```

1765 The XML shall be of the form:

```
1766 <value> xs:string </value> *
```

- 1767 type="integer"
- 1768 The JSON shall be of the form:

```
"values": [ number, + ], ?
"ranges": [ { "low": number, "high": number }, + ] ?
```

1771 The XML shall be of the form:

- 1774 The total value space of an 'integer' attribute is the accumulation of all values and ranges.
- 1775 type="boolean"
- 1776 The JSON shall be of the form:

```
1777 "value": boolean ?
```

1778 The XML shall be of the form:

```
1779 <value> xs:boolean </value> ?
```

Only one "value" is permitted. It indicates whether the attribute is required to be either "true" or "false".

1781 **5.11.1.1 Examples**

The following example shows a sample metadata document for a VolumeConfiguration Resource in XML that lists the allowable values for the "format" attribute and has been extended with a "Location" string attribute:

The following example shows the same VolumeConfiguration, but the "Location" attribute is restricted to a set of values and is required:

1795

1796

1811

```
1797
              <ResourceMetadata xmlns="http://schemas.dmtf.org/cimi/1">
1798
                <id> http://example.org/types/VC </id>
1799
                <typeURI> http://schemas.dmtf.org/cimi/1/VolumeConfiguration </typeURI>
1800
                <name> VolumeConfiguration </name>
1801
                <attribute name="format" type="string" required="false">
1802
                  <value> ext4 </value>
1803
                  <value> ntfs </value>
1804
                </attribute>
1805
                <attribute name="Location" namespace="http://example.org/" type="string"</pre>
1806
                           required="true">
1807
                  <value> NYC </value>
1808
                  <value> LAX </value>
1809
                </attribute>
1810
              </ResourceMetadata>
```

The following example shows the same VolumeConfiguration serialized in JSON:

```
1812
              { "resourceURI": "http://schemas.dmtf.org/cimi/1/VolumeConfiguration",
1813
                 "id": "http://example.org/types/VC",
1814
                 "typeURI": "http://schemas.dmtf.org/cimi/1/VolumeConfiguration",
1815
                 "name": "VolumeConfiguration",
1816
                "attributes": [
1817
                   { "name": "format",
1818
                     "type": "string",
1819
                     "required": false,
1820
                     "values": [ "ext4", "ntfs" ]
1821
                  },
1822
                   { "name": "Location",
1823
                     "namespace": "http://example.org",
1824
                     "type": "string",
1825
                     "required": true,
1826
                     "values": [ "NYC", "LAX" ]
1827
1828
                ]
1829
```

The following example shows a Volume serialized in JSON that provides an action of data compression.

In this specific example, the method returned (POST) is for the CIMI HTTP protocol; should another protocol be implemented (e.g., SOAP), the "method" is different:

```
1833
                "resourceURI": "http://schemas.dmtf.org/cimi/1/VolumeConfiguration",
1834
                "id": "http://example.org/types/V",
1835
                "typeURI": "http://schemas.dmtf.org/cimi/1/Volume",
1836
                "name": "Volume",
1837
                "actions": [
1838
1839
                     "name": "compress",
1840
                    "uri": "http://example.org/cimi/action/compress"
1841
                     "description": "Compress the data stored in the volume",
1842
                    "method": "POST"
1843
1844
1845
```

5.11.2 Capabilities

1846

1847

1848

1849 1850

1851

1852

1853 1854

1855

1856

1857 1858

1859

1860

1861

1862

1863

1864

Table 7 describes the capability URIs defined by this specification. Providers may define new URIs and it is recommended that these URIs be dereferencable such that Consumers can discover the details of the new capability. The "Resource Name" column contains the name of the Resource that may contain the specified capability within its ResourceMetadata. The "Capability Name" column contains the name of the specified capability and shall be unique within the scope of the corresponding Resource. Each capability's URI shall be constructed by appending the "Resource Name", a slash(/), and the "Capability Name" to "http://schemas.dmtf.org/cimi/1/capability/". For example, the Machine's "InitialState" capability shall have a URI of:

```
http://schemas.dmtf.org/cimi/1/capability/Machine/InitialState
```

Capabilities that apply to the Provider in general, and are not specific to any one Resource, shall be associated with the CloudEntryPoint Resource (in case a capability applies only to the CloudEntryPoint Resource itself, its definition indicates this).

Each one of these capabilities may be set to some value, or may be absent. The meaning of an absent capability is defined as follows:

- For boolean-valued capabilities: same as a "false" value.
- For other capabilities that use a single value or a list of values among an enumeration: same as no particular preference or restriction being enforced for this value.

Table 7 - Capability URIs

Resource Name	Capability Name	Description
CloudEntryPoint	ExpandParameter	If true, the Provider shall support the \$expand query
		parameter.
CloudEntryPoint	FilterParameter	If true, the Provider shall support the \$filter query
		parameter.
CloudEntryPoint	FirstParameter	If true, the Provider shall support both the \$first and
		\$last query parameters.
CloudEntryPoint	SelectParameter	If true, the Provider shall support the \$select query
-		parameter.

Resource Name	Capability Name	Description
CloudEntryPoint	FormatParameter	If true, the Provider shall support the \$format query parameter.
CloudEntryPoint	OrderByParameter	If true, the Provider shall support the \$orderby query parameter.
CloudEntryPoint	QueryPathNotation	If true, the Provider shall support the use of path-like notation with query parameter \$select (see 4.1.6.3) to disambiguate between attributes of a Collection Resource and attributes of each items in the Collection if subsetting.
CloudEntryPoint	MaxPropertyItems	If set, the Provider shall support a 'Properties' attribute with a number of elements less than or equal to the size specified by this capability.
System	SystemComponentTemplateByValue	If true, the Provider shall support the specification of ComponentTemplates by value in SystemTemplates.
Machine	DefaultInitialState	If this capability is set, unless otherwise provided (e.g., by a MachineTemplate "initialState" attribute), the Provider shall set a new Machine to this state value, assuming the value is compatible with the InitialStates capability, if set.
Machine	InitialStates	If this capability is set, and if using a MachineTemplate that has an "initialState" attribute, a Consumer shall use an initialState value from the set of values of this capability.
Machine	MachineConfigByValue	If true, the Provider shall support specifying MachineConfigurations by value. If true, the MachineTemplateByValue shall also have the value true.
Machine	MachineCredentialByValue	If true, the Provider shall support specifying Credentials by value in Machine create operations. If true, the MachineTemplateByValue capability shall also have the value true.
Machine	MachineImageByValue	If true, the Provider shall support specifying Machinelmages by value in Machine create operations. If true, the MachineTemplateByValue capability shall also have the value true.
Machine	MachineVolumeTemplatesByValue	If true, the Provider shall support specifying VolumeTemplates by value in Machine create operations. If, then the MachineTemplateByValue capability shall also have the value true.
Machine	MachineTemplateByValue	If true, the Provider shall support specifying MachineTemplates by value in Machine create operations.
Machine	MachineStopForce	If true, the Provider shall support the "force" option on the stop and restart operations on Machines.
Machine	MachineStopForceDefault	If true, the Provider shall forcefully stop Machines if no other indication is provided. Otherwise, the Provider shall gracefully stop Machines.
Machine	RestoreFromImage	If true, the Provider supports restoring Machines from Machinelmages that are not SNAPSHOT Machinelmages.
Machine	UserData	If set, indicates which userData injection method shall be used by the Provider.
Machine	MachineAvailabilityLevel	If true, the Provider supports the notion of an availability level for the Machine Resource. The availability level and its value constraints are advertised as an extension attribute by the way of the Machine and MachineTemplate ResourceMetadata.
Credential	CredentialTemplateByValue	If true, the Provider shall support specifying CredentialTemplates by value in Credential create operations.
Volume	SharedVolumeSupport	If true, the Provider shall support that a single Volume

Resource Name	Capability Name	Description
		Resource can be shared by multiple Machines.
Volume	VolumeConfigByValue	If true, the Provider shall support specifying
		VolumeConfigurations by value in the Volume create
		operation. If true, the VolumeTemplateByValue capability
		shall have the value true.
Volume	VolumeImageByValue	If true, the Provider shall support specifying
		VolumeImages by value in the Volume create operation.
		If true, the VolumeTemplateByValue capability shall have
		the value true.
Volume	VolumeSnapshot	If true, the Provider shall support creating a new
		VolumeImage by referencing an existing Volume.
Volume	VolumeTemplateByValue	If true, the Provider shall support specifying the
		VolumeTemplates by value in Volume create operations.
Volume	VolumeAvailabilityLevel	If true, the Provider supports the notion of an availability
		level for the Volume Resource. The availability level and
		its value constraints are advertised as an extension
		attribute by the way of the Volume and VolumeTemplate
		ResourceMetadata.
Network	NetworkConfigByValue	If true, the Provider shall support specifying
Network	NetworkCornigBy value	NetworkConfigurations by value in Network create
		operations.
Network	NetworkTemplateByValue	If true, the Provider shall support specifying Network
Network	Network remplateby value	
Naturali	DefecultinitiesChate	Templates by value in Network create operations.
Network	DefaultInitialState	If this capability is set, unless otherwise provided (e.g.,
		by a NetworkTemplate "initialState" attribute), the
		Provider shall set a new Network to this state value,
		assuming the value is compatible with the InitialStates
	1.11.10	capability, if set.
Network	InitialStates	If this capability is set, and if using a NetworkTemplate
		that has an "initialState" attribute, a Consumer shall use
		an initialState value from the set of values of this
N . 15 .	N	capability.
NetworkPort	NetworkPortConfigByValue	If true, the Provider shall support specifying
		NetworkPortConfigurations by value in NetworkPort
		create operations.
NetworkPort	NetworkPortTemplateByValue	If true, the Provider shall support specifying
		NetworkPortTemplates by value in NetworkPort create
		operations.
NetworkPort	DefaultInitialState	If this capability is set, unless otherwise provided (e.g.,
		by a NetworkPortTemplate "initialState" attribute), the
		Provider shall set a new NetworkPort to this state value,
		assuming the value is compatible with the InitialStates
		capability, if set.
NetworkPort	InitialStates	If this capability is set, and if using a
		NetworkPortTemplate that has an "initialState" attribute,
		a Consumer shall use an initialState value from the set of
		values of this capability.
ForwardingGroup	MixedNetwork	If true, a Provider shall support ForwardingGroups that
		can have both private and public connections at the
		same time. Otherwise, ForwardingGroups shall have only
		private or public connections at the same time.
Job	JobRetention	If set, the value of this capability shall indicate the
		minimum number of minutes a job shall be retained by
		the Provider before it is deleted.
Meter	MeterConfigByValue	If true, the Provider shall support specifying
	motor cornigby value	MeterConfigurations by value in Meter create operations.
Meter	MeterTemplateByValue	If true, the Provider shall support specifying
INICICI	ivietei rempiateby value	
Eventles	Linkad	MeterTemplates by value in Meter create operations.
EventLog	Linked	If true, the Provider shall delete EventLogs that are
		associated with Resources if the Resource is deleted.

The following examples show the ResourceMetadata for a Machine that advertises some of its capabilities:

JSON serialization:

1865

1866

1867

1884

1902

```
1868
                "resourceURI": "http://schemas.dmtf.org/cimi/1/ResourceMetadata",
1869
                 "id": "http://example.com/types/Machine",
1870
                "typeURI": "http://schemas.dmtf.org/cimi/1/Machine",
1871
                "name": "Machine",
1872
                "capabilities": [
1873
                   { "uri":
1874
                     "http://schemas.dmtf.org/cimi/1/capability/Machine/MachineConfigByValue",
1875
                    "value": true },
1876
                   { "uri":
1877
                    "http://schemas.dmtf.org/cimi/1/capability/Machine/MachineImageByValue",
1878
                     "value": true },
1879
                  { "uri":
1880
                     "http://schemas.dmtf.org/cimi/1/capability/Machine/DefaultInitialState",
1881
                     "value": "STARTED" }
1882
1883
```

XML serialization:

```
1885
              <ResourceMetadata xmlns="http://schemas.dmtf.org/cimi/1">
1886
                <id> http://example.org/types/Machine </id>
1887
                <typeURI> http://schemas.dmtf.org/cimi/1/Machine </typeURI>
1888
                <name> Machine </name>
1889
                <capability</pre>
1890
              uri="http://schemas.dmtf.org/cimi/1/capability/Machine/MachineConfigByValue">
1891
1892
                </capability>
1893
                <capability
1894
              uri="http://schemas.dmtf.org/cimi/1/capability/Machine/MachineImageByValue">
1895
1896
                </capability>
1897
                <capability
              uri="http://schemas.dmtf.org/cimi/1/capability/Machine/DefaultInitialState">
1898
1899
                  STARTED
1900
                </capability>
1901
              </ResourceMetadata>
```

5.11.3 ResourceMetadataCollection Resource

1903 A ResourceMetadataCollection Resource represents the Collection of ResourceMetadata
1904 Resources within a Provider and follows the Collection pattern defined in clause 5.5.12. Note that

modifications of the Resources within this Collection are typically reserved for administrator types of CIMI Consumers. This Resource shall be serialized as follows:

JSON serialization:

1905

1906 1907

1920

1933

1934

1935

1936

1937

```
1908
              { "resourceURI": "http://schemas.dmtf.org/cimi/1/ResourceMetadataCollection",
1909
                 "id": string,
1910
                "count": number,
1911
                "resourceMetadatas": [
1912
                   { "resourceURI": "http://schemas.dmtf.org/cimi/1/ResourceMetadata",
1913
                     "id": string,
1914
                     ... remaining ResourceMetadata attributes ...
1915
                  }, +
1916
                ], ?
1917
                "operations": [ { "rel": "add", "href": string } ? ]
1918
1919
```

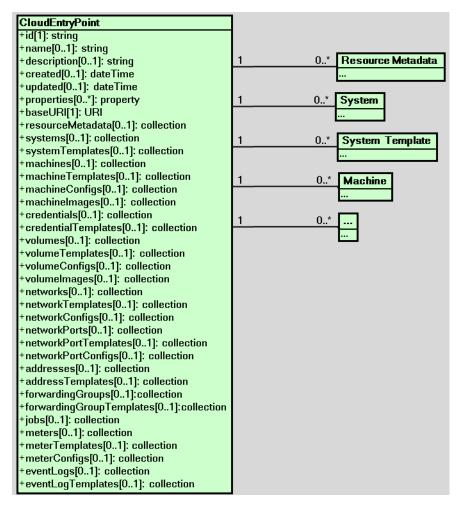
XML serialization:

```
1921
              <Collection
1922
                  resourceURI="http://schemas.dmtf.org/cimi/1/ResourceMetadataCollection"
1923
                  xmlns="http://schemas.dmtf.org/cimi/1">
1924
                <id> xs:anyURI </id>
1925
                <count> xs:integer </count>
1926
                <ResourceMetadata>
1927
                  <id> xs:anvURI </id>
1928
                   ... remaining ResourceMetadata attributes ...
1929
                </ResourceMetadata> *
1930
                <operation rel="add" href="xs:anyURI"/> ?
1931
                <xs:any>*
1932
              </Collection>
```

5.12 Cloud Entry Point

The Cloud Entry Point (CloudEntryPoint Resource) represents the entry point into the cloud defined by the CIMI Model. The Cloud Entry Point implements a catalog of Resources, such as Systems, SystemTemplates, MachineTemplates, etc., that can be queried and browsed by the Consumer.

Figure 1 illustrates the CloudEntryPoint and its relationship to other Resources. Although this drawing is in the style of a Resource Relationship diagram, the use of UML is neither rigorous nor normative.



1941

1942

1943

1944

1945

1946

Figure 1 - Cloud Entry Point

If a Consumer issues a read on the CloudEntryPoint Resource, the Provider shall return a CloudEntryPoint Resource that only catalogs Resources on which this Consumer is allowed to perform operations. Table 8 describes the attributes for the CloudEntryPoint Resource.

Table 8 - CloudEntryPoint attributes

Name	CloudEntryPoin	t
Type URI	http://www.dmf.	org/cimi/CloudEntryPoint
Attribute	Туре	Description
baseURI	URI	An absolute URI that references the "base URI" of the Provider. This URI shall be used to convert relative URIs to Resources within this Provider to absolute URIs. See the "URIs" clause of 5.5. Constraints: Provider: support mandatory; immutable Consumer: support mandatory; read-only
resourceMetadata	collection [Resource Metadata]	A reference to ResourceMetadata Collection of this Cloud Entry Point. The Collection contains a description of the Resources supported by the Provider. If a Resource does not have any metadata, it shall not appear in this list, e.g., it has no constraints beyond what the CIMI specification defines nor does it have any extension attributes. Constraints: Provider: support optional; mutable Consumer: support optional; read-only

Name	CloudEntryPoin	CloudEntryPoint		
Type URI		org/cimi/CloudEntryPoint		
Attribute	Туре	Description		
systems	collection [System]	A reference to the SystemCollection of this Cloud Entry Point. Constraints: Provider: support optional; mutable Consumer: support optional; read-only		
systemTemplates	collection [System Template]	A reference to the SystemTemplateCollection of this CloudEntry Point. Constraints: Provider: support optional; mutable Consumer: support optional; read-only		
machines	collection [Machine]	A reference to the MachineCollection of this Cloud Entry Point. Constraints: Provider: support optional; mutable Consumer: support optional; read-only		
machineTemplates	collection [Machine Template]	A reference to the MachineTemplateCollection of this Cloud Entry Point. Constraints: Provider: support optional; mutable Consumer: support optional; read-only		
machineConfigs	collection [Machine Configuration]	A reference to the MachineConfigurationCollection of this Cloud Entry Point. Constraints: Provider: support optional; mutable Consumer: support optional; read-only		
machinelmages	collection [Machine Image]	A reference to the MachineImageCollection of this Cloud Entry Point. Constraints: Provider: support optional; mutable Consumer: support optional; read-only		
credentials	collection [Credential]	A reference to the CredentialCollection of this Cloud Entry Point. Constraints: Provider: support optional; mutable Consumer: support optional; read-only		
credentialTemplates	collection [Credential Template]	A reference to the CredentialTemplateCollection of this Cloud Entry Point. Constraints: Provider: support optional; mutable Consumer: support optional; read-only		
volumes	collection [Volume]	A reference to the VolumeCollection of this Cloud Entry Point. Constraints: Provider: support optional; mutable Consumer: support optional; read-only		
volumeTemplates	collection [Volume Template]	A reference to the VolumeTemplateCollection of this Cloud Entry Point. Constraints: Provider: support optional; mutable Consumer: support optional; read-only		
volumeConfigs	collection [Volume Configuration]	A reference to the VolumeConfigurationCollection of this Cloud Entry Point. Constraints: Provider: support optional; mutable Consumer: support optional; read-only		
volumelmages	collection [Volume Image]	A reference to the VolumeImageCollection of this Cloud Entry Point. Constraints: Provider: support optional; mutable Consumer: support optional; read-only		

Name	CloudEntryPoint		
Type URI	http://www.dmf.org/cimi/CloudEntryPoint		
Attribute	Туре	Description	
networks	collection [Network]	A reference to the NetworkCollection of this Cloud Entry Point. Constraints: Provider: support optional; mutable Consumer: support optional; read-only	
networkTemplates	collection [Network Template]	A reference to the NetworkTemplateCollection of this Cloud Entry Point. Constraints: Provider: support optional; mutable Consumer: support optional; read-only	
networkConfigs	collection [Network Configuration]	A reference to the NetworkConfigurationCollection of this Cloud Entry Point. Constraints: Provider: support optional; mutable Consumer: support optional; read-only	
networkPorts	collection [NetworkPort]	A reference to the NetworkPortCollection of this Cloud Entry Point. Constraints: Provider: support optional; mutable Consumer: support optional; read-only	
networkPortTemplates	collection [NetworkPort Template]	A reference to the NetworkPortTemplateCollection of this Cloud Entry Point. Constraints: Provider: support optional; mutable Consumer: support optional; read-only	
networkPortConfigs	collection [NetworkPort Configuration]	A reference to the NetworkPortConfigurationCollection of this Cloud Entry Point. Constraints: Provider: support optional; mutable Consumer: support optional; read-only	
addresses	collection [Address]	A reference to the AddressCollection of this Cloud Entry Point. Constraints: Provider: support optional; mutable Consumer: support optional; read-only	
addressTemplates	collection [Address Template]	A reference to the AddressTemplateCollection of this Cloud Entry Point. Constraints: Provider: support optional; mutable Consumer: support optional; read-only	
forwardingGroups	collection [Forwarding Group]	A reference to the ForwardingGroupCollection of this Cloud Entry Point. Constraints: Provider: support optional; mutable Consumer: support optional; read-only	
forwardingGroupTemplates	collection [Forwarding Group Template]	A reference to the ForwardingGroupTemplateCollection of this Cloud Entry Point. Constraints: Provider: support optional; mutable Consumer: support optional; read-only	
jobs	collection [Job]	A reference to the JobsCollection of this Cloud Entry Point. Constraints: Provider: support optional; mutable Consumer: support optional; read-only	
meters	collection [Meter]	A reference to the MeterCollection of this Cloud Entry Point. Constraints: Provider: support optional; mutable Consumer: support optional; read-only	

Name	CloudEntryPoin	t
Type URI	http://www.dmf.	org/cimi/CloudEntryPoint
Attribute	Туре	Description
meterTemplates	collection [Meter Template]	A reference to the MeterTemplateCollection of this Cloud Entry Point. Constraints: Provider: support optional; mutable Consumer: support optional; read-only
meterConfigs	collection [Meter Configuration]	A reference to the MeterConfigurationCollection of this Cloud Entry Point. Constraints: Provider: support optional; mutable Consumer: support optional; read-only
eventLogs	collection [EventLog]	A reference to the EventLogCollection of this Cloud Entry Point. Constraints: Provider: support optional; mutable Consumer: support optional; read-only
eventLogTemplates	collection [EventLog Template]	A reference to the EventLogTemplateCollection of this Cloud Entry Point. Constraints: Provider: support optional; mutable Consumer: support optional; read-only

- 1947 Each of the Collections mentioned in Table 8 are defined within the related Resource definition clauses.
- 1948 For example, the MachineCollection Resource is defined in clause 5.14.2 as part of the
- 1949 Machine-related Resources.
- 1950 When implementing or using CloudEntryPoint, Providers and Consumers shall adhere to the syntax
- and semantics of its attributes as described in the above table as well as in the tables describing
- 1952 embedded Resources or related Collections. Both Consumer and Provider shall serialize this Resource
- 1953 as described below. The following pseudo-schemas (see notation in 1.3) describe the serialization of the
- 1954 Resource in both JSON and XML:
 - JSON media type: application/json

JSON serialization:

1955

```
1957
              { "resourceURI": "http://schemas.dmtf.org/cimi/1/CloudEntryPoint",
1958
                "id": string,
1959
                "name": string, ?
1960
                "description": string, ?
1961
                "created": string, ?
1962
                "updated": string, ?
1963
                "properties": { string: string, + }, ?
1964
                "baseURI": string,
1965
                "resourceMetadata": { "href": string }, ?
1966
                "systems": { "href": string }, ?
1967
                "systemTemplates": { "href": string }, ?
1968
                "machines": { "href": string }, ?
1969
                "machineTemplates": { "href": string }, ?
1970
                "machineConfigs": { "href": string }, ?
1971
                "machineImages": { "href": string }, ?
```

```
1972
                "credentials": { "href" string }, ?
1973
                "credentialTemplates": { "href" string }, ?
1974
                "volumes": { "href": string }, ?
1975
                "volumeTemplates": { "href": string }, ?
1976
                "volumeConfigs": { "href": string }, ?
1977
                "volumeImages": { "href": string }, ?
1978
                "networks": { "href": string }, ?
1979
                "networkTemplates": { "href": string }, ?
1980
                "networkConfigs": { "href": string }, ?
1981
                "networkPorts": { "href": string }, ?
1982
                "networkPortTemplates": { "href": string }, ?
1983
                "networkPortConfigs": { "href": string }, ?
1984
                "addresses": { "href": string }, ?
1985
                "addressTemplates": { "href": string }, ?
1986
                "forwardingGroups" { "href": string }, ?
1987
                "forwardingGroupTemplates" { "href": string }, ?
1988
                "jobs": { "href": string }, ?
1989
                "meters": { "href": string }, ?
1990
                "meterTemplates": { "href": string }, ?
1991
                "meterConfigs": { "href": string }, ?
1992
                "eventLogs": { "href": string }, ?
1993
                "eventLogTemplates": { "href": string }, ?
1994
                "operations": [
1995
                  { "rel": "edit", "href": string } ?
1996
                1 ?
1997
1998
```

XML media type: application/xml

XML serialization:

1999

```
2001
             <CloudEntryPoint xmlns="http://schemas.dmtf.org/cimi/1">
2002
               <id> xs:anyURI </id>
2003
               <name> xs:string </name> ?
2004
               <description> xs:string </description> ?
2005
               <created> xs:dateTime </created> ?
2006
               <updated> xs:dateTime </updated> ?
2007
               property key="xs:string"> xs:string  *
2008
               <baseURI> xs:anyURI 
2009
               <resourceMetadata href="xs:anyURI"/> ?
2010
               <systems href="xs:anyURI"/> ?
```

```
2011
                <systemTemplates href="xs:anyURI"/> ?
2012
                <machines href="xs:anyURI"/> ?
2013
                <machineTemplates href="xs:anyURI"/> ?
2014
                <machineConfigs href="xs:anyURI"/> ?
2015
                <machineImages href="xs:anyURI"/> ?
2016
                <credentials href="xs:anyURI"/> ?
2017
                <credentialTemplates href="xs:anyURI"/> ?
2018
                <volumes href="xs:anvURI"/> ?
2019
                <volumeTemplates href="xs:anyURI"/> ?
2020
                <volumeConfigs href="xs:anyURI"/> ?
2021
                <volumeImages href="xs:anyURI"/> ?
2022
                <networks href="xs:anyURI"/> ?
2023
                <networkTemplates href="xs:anyURI"/> ?
2024
                <networkConfigs href="xs:anyURI"/> ?
2025
                <networkPorts href="xs:anyURI"/> ?
2026
                <networkPortTemplates href="xs:anyURI"/> ?
2027
                <networkPortConfigs href="xs:anyURI"/> ?
2028
                <addresses href="xs:anyURI"/> ?
2029
                <addressTemplates href="xs:anyURI"/> ?
2030
                <forwardingGroups href="xs:anyURI"/> ?
2031
                <forwardingGroupTemplates href="xs:anyURI"/> ?
2032
                <jobs href="xs:anyURI"/> ?
2033
                <meters href="xs:anyURI"/> ?
2034
                <meterTemplates href="xs:anyURI"/> ?
2035
                <meterConfigs href="xs:anyURI"/> ?
2036
                <eventLogs href="xs:anyURI"/> ?
2037
                <eventLogTemplates href="xs:anyURI"/> ?
2038
                <operation rel="edit" href="xs:anyURI"/> ?
2039
                <xs:any>*
2040
              </CloudEntryPoint>
```

5.12.1 Operations

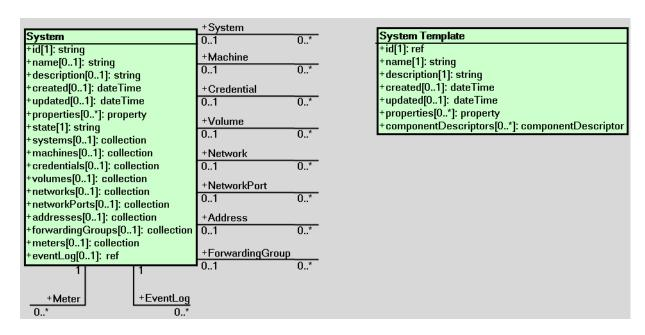
2041

2043

2042 This Resource supports the Read and Update operations.

5.13 System Resources and relationships

Figure 2 illustrates the Resources involved in constructing a System and their relationships. Although this drawing is in the style of a Resource Relationship diagram, the use of UML is neither rigorous nor normative.



5.13.1 System

Figure 2 - System Resources

A System is a realized Resource that consists of one or more Networks, Volumes, Machines, (and others) that could be connected and associated with each other. A System can be created from the interpretation of a SystemTemplate. A System can be operated and managed as a single Resource and usually forms a stack of service. For example, a shopping cart system consists of machines for web servers and databases, network addresses for public access, and volumes for database files. A System may directly provide a user-facing component, or may provide an infrastructure component.

A System has several "top-level" attributes that are Collections of references to Resources that are owned by the System. A Resource that is owned by a System has its lifecycle directly tied to the lifecycle of the System. In particular, if a System is deleted, all of its owned Resources shall also be deleted. Generally, operations on a System translate into operations on its owned Resources.

However, a Resource owned by a System may in turn refer to some other Resources that are not owned by this System, e.g., a Machine in a System can refer to a Volume that is not owned by this System. More precisely, the following rules apply:

- By default, all Resources that are created as the result of a System creation are also owned by the System. (This rule can be overridden by subsequent modifications to the top-level System Collection attributes.)
- Ownership of a Resource by a System is expressed by including the reference to the Resource in the appropriate top-level System Collection attribute, or by ownership to a sub-System of this System (i.e., ownership is transitive across hierarchies of Systems).
- If a Resource other than a System is added to an existing System (i.e., becomes owned by the System by insertion of its reference to the appropriate top-level System Collection attribute), other Resources already referred by this added Resource are by default not owned by the System. (This rule can be overridden by subsequent modifications to the top-level System Collection attributes.)

A Resource shall not be owned by more than one System at any point in time (unless there is an ownership relationship between these Systems). Note that a Resource does not need to owned by a System (i.e., part of any of its Collection attributes) to be references/used by a Resource in the System. By not including it in any of the Collections, the Resource is simply not part of any actions performed on the System. Table 9 describes the System attributes.

2078

2073

2074

2075

2076

Table 9 – System attributes

Name	System		
Type URI	http://schemas.dmtf.org/cimi/1/System		
Attribute	Туре	Description	
state	string	The operational state of the System. Allowable values include: (See 5.14.1.) CREATING: The System is in the process of being created. STARTING/STARTED/STOPPING/STOPPED/PAUSING/PAUSED/SUSPENDING /SUSPENDED: The System shall be in one of these states if all the Machines referenced by the System are in that state. See clause 5.14.1 for the list of available actions based on the state of a Machine. Such transitional states may just indicate that all Machines in a System are undergoing the same operation (e.g., "start"), without the System being actually operated on (e.g., no "start" done at System level). An actual operation on a System may be traced by querying the "job" entity. MIXED: The System shall be in this state if either no Machines are referenced by this System or Machines referenced by this System are in varying states. Such varying states are likely to occur when an operation is in progress on a System, resulting in transitions of its Machine states toward a new common state (e.g., STOPPED, STARTED) but at a different pace, or sequentially one after the other. DELETING: The System is in the process of being deleted. ERROR: The Provider has detected an error in the System. The operations that result in transitions to the above defined states are defined in clause 5.13.1.2. Constraints: Provider: support mandatory; mutable	
systems	collection [System System]	Consumer: support mandatory; read-only A reference to the list of references to nested Systems owned by this System. Adding an item (of type System) to this list is logically equivalent to associating the referenced System to this System with a "containment relationship." Removing an item from this list is logically equivalent to de-associating the referenced System from this System. Note: The SystemSystem Resource type represents an association between the System and another System. It is defined in clause 5.13.1.1.1. Constraints: Provider: support optional; mutable	
machines	collection [System Machine]	Consumer: support optional; read-only A reference to the list of references to Machines owned by this System. Adding an item (of type Machine) to this list is logically equivalent to associating the Machine to this System with a "containment relationship." Removing an item from this list is logically equivalent to de-associating the Machine from this System. Note: The SystemMachine Resource type represents an association between the System and a Machine. It is defined in clause 5.13.1.1.2. Constraints: Provider: support optional; mutable Consumer: support optional; read-only	
credentials	collection [System Credential]	A reference to the list of references to Credentials owned by this System. Adding an item (of type Credential) to this list is logically equivalent to associating the Credential to this System with a "containment relationship."	

Name	System	
Type URI	http://schemas.dmtf.org/cimi/1/System	
Attribute	Туре	Description
		Removing an item from this list is logically equivalent to de-associating the Credential from this System. Note: The SystemCredential Resource type represents an association between the System and a Credential. It is defined in clause 5.13.1.1.3. Constraints: Provider: support optional; mutable
	! +:	Consumer: support optional; read-only
volumes	collection [System Volume]	A reference to the list of references <code>Volumes</code> owned by this <code>System</code> . Adding an item (of type <code>Volume</code>) to this list is logically equivalent to associating the <code>Volume</code> to this <code>System</code> with a "containment relationship." Removing an item from this list is logically equivalent to de-associating the <code>Volume</code> from this <code>System</code> . Note: The <code>SystemVolume</code> Resource type represents an association between the <code>System</code> and a <code>Volume</code> . It is defined in clause 5.13.1.1.4. Constraints: Provider: support optional; mutable Consumer: support optional; read-only
networks	collection [System Network]	A reference to the list of references <code>Networks</code> owned by this <code>System</code> . Adding an item (of type <code>Network</code>) to this list is logically equivalent to associating the <code>Network</code> to this <code>System</code> with a "containment relationship." Removing an item from this list is logically equivalent to de-associating the <code>Network</code> from this <code>System</code> . Note: The <code>SystemNetwork</code> Resource type represents an association between the <code>System</code> and a <code>Network</code> . It is defined in clause 5.13.1.1.5. Constraints: Provider: support optional; mutable Consumer: support optional; read-only
networkPorts	collection [System NetworkPort]	A reference to the list of references <code>NetworkPorts</code> owned by this <code>System</code> . Adding an item (of type <code>NetworkPort</code>) to this list is logically equivalent to associating the <code>NetworkPort</code> to this <code>System</code> with a "containment relationship." Removing an item from this list is logically equivalent to de-associating the <code>NetworkPort</code> from this <code>System</code> . Note: The <code>SystemNetworkPort</code> Resource type represents an association between the <code>System</code> and a <code>NetworkPort</code> . It is defined in clause 5.13.1.1.6. Constraints: Provider: support optional; mutable Consumer: support optional; read-only
addresses	collection [System Address]	A reference to the list of references Addresses owned by this System. Adding an item (of type Address) to this list is logically equivalent to associating the Address to this System with a "containment relationship." Removing an item from this list is logically equivalent to de-associating the Address from this System. Note: The SystemAddress Resource type represents an association between the System and a Address. It is defined in clause 5.13.1.1.7. Constraints: Provider: support optional; mutable Consumer: support optional; read-only
forwardingGroups	collection [System Forwarding Group]	A reference to the list of references ForwardingGroups owned by this System. Adding an item (of type ForwardingGroup) to this list is logically equivalent to associating the ForwardingGroup to this System with a "containment relationship." Removing an item from this list is logically equivalent to de-associating the ForwardingGroup from this System. Note: The SystemForwardingGroup Resource type represents an association between the System and a ForwardingGroup. It is defined in clause 5.13.1.1.8. Constraints:

Name	System	System	
Type URI	http://schema	http://schemas.dmtf.org/cimi/1/System	
Attribute	Type	Description	
		Provider: support optional; mutable Consumer: support optional; read-only	
meters	collection [Meter]	A reference to the list of Meters monitored for this System. Note that these Meters are for the System and not for any individual component in the System. Constraints: Provider: support optional; mutable Consumer: support optional; read-only	
eventLog	ref	A reference to the EventLog of this System. Note that this EventLog is for the System and not for any individual component in the System. Constraints: Provider: support optional; mutable Consumer: support optional; read-only	

2079

2080

2081

2082

2083

20842085

2086

When implementing or using System, Providers and Consumers shall adhere to the syntax and semantics of its attributes as described in the above table as well as in the tables describing embedded Resources or related Collections. Both Consumer and Provider shall serialize this Resource as described below. The following pseudo-schemas (see notation in 1.3) describe the serialization of the Resource in both JSON and XML.

JSON media type: application/json

```
2087
              { "resourceURI": "http://schemas.dmtf.org/cimi/1/System",
2088
                "id": string,
2089
                "name": string, ?
2090
                "description": string, ?
2091
                "created": string, ?
2092
                "updated": string, ?
2093
                "properties": { string: string, + }, ?
2094
                "state": string,
2095
                "systems": { "href": string }, ?
2096
                "machines": { "href": string }, ?
2097
                "credentials": { "href": string }, ?
2098
                "volumes": { "href": string }, ?
2099
                "networks": { "href": string }, ?
2100
                "networkPorts": { "href": string }, ?
2101
                "addresses": { "href": string }, ?
2102
                "forwardingGroups": { "href": string }, ?
2103
                "meters": { "href": string }, ?
2104
                "eventLog": { "href": string }, ?
2105
                 "operations": [
2106
                   { "rel": "edit", "href": string }, ?
```

```
2107
                  { "rel": "delete", "href": string }, ?
2108
                  { "rel": "http://schemas.dmtf.org/cimi/1/action/start", "href": string }, ?
2109
                  { "rel": "http://schemas.dmtf.org/cimi/1/action/stop", "href": string }, ?
2110
                  { "rel": "http://schemas.dmtf.org/cimi/1/action/restart", "href": string },
2111
              ?
2112
                  { "rel": "http://schemas.dmtf.org/cimi/1/action/pause", "href": string }, ?
2113
                  { "rel": "http://schemas.dmtf.org/cimi/1/action/suspend", "href": string },
2114
2115
                  { "rel": "http://schemas.dmtf.org/cimi/1/action/export", "href": string } ?
2116
                ] ?
2117
                . . .
2118
```

XML media type: application/xml

XML serialization:

2119

```
2121
              <System xmlns="http://schemas.dmtf.org/cimi/1">
2122
                <id> xs:anyURI </id>
2123
                <name> xs:string </name> ?
2124
                <description> xs:string </description> ?
2125
                <created> xs:dateTime </created> ?
2126
                <updated> xs:dateTime </updated> ?
2127
                property key="xs:string"> xs:string  *
2128
                <state> xs:string </state>
2129
                <systems href="xs:anyURI"/> ?
2130
                <machines href="xs:anyURI"/> ?
2131
                <credentials href="xs:anyURI"/> ?
2132
                <volumes href="xs:anyURI"/> ?
2133
                <networks href="xs:anyURI"/> ?
2134
                <networkPorts href="xs:anyURI"/> ?
2135
                <addresses href="xs:anvURI"/> ?
2136
                <forwardingGroups href="xs:anyURI"/> ?
2137
                <meters href="xs:anyURI"/> ?
2138
                <eventLog href="xs:anyURI"/> ?
2139
                <operation rel="edit" href="xs:anyURI"/> ?
2140
                <operation rel="delete" href="xs:anyURI"/> ?
2141
                <operation rel="http://schemas.dmtf.org/cimi/1/action/start"</pre>
2142
                           href="xs:anyURI"/> ?
2143
                <operation rel="http://schemas.dmtf.org/cimi/1/action/stop"</pre>
2144
                           href="xs:anyURI"/> ?
2145
                <operation rel="http://schemas.dmtf.org/cimi/1/action/restart"</pre>
2146
                           href="xs:anyURI"/> ?
```

```
2147
                 <operation rel="http://schemas.dmtf.org/cimi/1/action/pause"</pre>
2148
                             href="xs:anyURI"/> ?
2149
                 <operation rel="http://schemas.dmtf.org/cimi/1/action/suspend"</pre>
2150
                             href="xs:anyURI"/> ?
2151
                 <operation rel="http://schemas.dmtf.org/cimi/1/action/export"</pre>
2152
                             href="xs:anyURI"/> ?
2153
                 <xs:any>*
2154
               </System>
```

2155 **5.13.1.1 Collections**

The following clause describes the Collection Resources owned by Systems.

5.13.1.1.1 SystemSystem Collection

2158 The Resource type for each item of this Collection is "SystemSystem", defined in Table 10:

2159

2156

2157

Table 10 – SystemSystem attributes

Name	SystemS	SystemSystem	
Type URI	http://sch	http://schemas.dmtf.org/cimi/1/SystemSystem	
Attribute	Туре	Description	
system	ref	Reference to a System Resource.	
		Constraints:	
		Provider: support mandatory; mutable	
		Consumer: support mandatory; read-only	

```
2161
              { "resourceURI": "http://schemas.dmtf.org/cimi/1/SystemSystemCollection",
2162
                "id": string,
2163
                "count": number,
2164
                "systemSystems": [
2165
                  { "resourceURI": "http://schemas.dmtf.org/cimi/1/SystemSystem",
2166
                    "id": string,
2167
                    "name": string, ?
2168
                    "description": string, ?
2169
                    "created": string, ?
2170
                    "updated": string, ?
2171
                    "properties": { string: string, + }, ?
2172
                    "system": { "href": string },
2173
                    "operations": [
                       { "rel": "edit", "href": string }, ?
2174
2175
                       { "rel": "delete", "href": string } ?
2176
2177
2178
                  }, +
2179
```

```
2180 "operations": [ { "rel": "add", "href": string } ? ]
2181 ...
2182 }
```

XML serialization:

2183

2204

2205

```
2184
              <Collection
2185
                  resourceURI="http://schemas.dmtf.org/cimi/1/SystemSystemCollection"
2186
                  xmlns="http://schemas.dmtf.org/cimi/1">
2187
                <id> xs:anyURI </id>
2188
                <count> xs:integer </count>
2189
                <SystemSystem>
2190
                  <id> xs:anyURI </id>
2191
                  <name> xs:string </name> ?
2192
                  <description> xs:string </description> ?
2193
                  <created> xs:dateTime </created> ?
2194
                  <updated> xs:dateTime </updated> ?
2195
                  property key="xs:string"> xs:string  *
2196
                  <system href="xs:anyURI"/>
2197
                  <operation rel="edit" href="xs:anyURI"/> ?
2198
                  <operation rel="delete" href="xs:anyURI"/> ?
2199
                  <xs:anv>*
2200
                </SystemSystem> *
2201
                <operation rel="add" href="xs:anyURI"/> ?
2202
                <xs:anv>*
2203
              </Collection>
```

5.13.1.1.2 SystemMachine Collection

The Resource type for each item of this Collection is "SystemMachine", defined in Table 11:

2206 Table 11 – SystemMachine attributes

Name	SystemM	SystemMachine	
Type URI	http://sche	http://schemas.dmtf.org/cimi/1/SystemMachine	
Attribute	Type	Description	
machine	ref	Reference to a Machine Resource.	
		Constraints:	
		Provider: support mandatory; mutable	
		Consumer: support mandatory; read-only	

```
2213
                     "id": string,
2214
                     "name": string, ?
2215
                     "description": string, ?
2216
                     "created": string, ?
2217
                     "updated": string, ?
2218
                     "properties": { string: string, + }, ?
2219
                     "machine": { "href": string },
2220
                     "operations": [
2221
                       { "rel": "edit", "href": string }, ?
2222
                      { "rel": "delete", "href": string } ?
2223
                    ] ?
2224
                     . . .
2225
                  }, +
2226
                ], ?
2227
                "operations": [ { "rel": "add", "href": string } ? ]
2228
2229
```

XML serialization:

```
2231
              <Collection
2232
                  resourceURI="http://schemas.dmtf.org/cimi/1/SystemMachineCollection"
2233
                  xmlns="http://schemas.dmtf.org/cimi/1">
2234
                <id> xs:anyURI </id>
2235
                <count> xs:integer </count>
2236
                <SystemMachine>
2237
                  <id> xs:anyURI </id>
2238
                  <name> xs:string </name> ?
2239
                  <description> xs:string </description> ?
2240
                  <created> xs:dateTime </created> ?
2241
                  <updated> xs:dateTime </updated> ?
2242
                  property key="xs:string"> xs:string /property> *
2243
                  <machine href="xs:anyURI"/>
2244
                  <operation rel="edit" href="xs:anyURI"/> ?
2245
                  <operation rel="delete" href="xs:anyURI"/> ?
2246
                  <xs:any>*
2247
                </SystemMachine> *
2248
                <operation rel="add" href="xs:anyURI"/> ?
2249
                <xs:any>*
2250
              </Collection>
```

2251 5.13.1.1.3 SystemCredential Collection

The Resource type for each item of this Collection is "SystemCredential", defined in Table 12:

2253

2252

Table 12 - SystemCredential attributes

Name	SystemC	SystemCredential	
Type URI	http://sch	http://schemas.dmtf.org/cimi/1/SystemCredential	
Attribute	Туре	Description	
credential	ref	Reference to a Credential Resource.	
		Constraints:	
		Provider: support mandatory; mutable	
		Consumer: support mandatory; read-only	

2254 JSON serialization:

```
2255
              { "resourceURI": "http://schemas.dmtf.org/cimi/1/SystemCredentialCollection",
2256
                "id": string,
2257
                "count": number,
2258
                "systemCredentials": [
2259
                  { "resourceURI": "http://schemas.dmtf.org/cimi/1/SystemCredential",
2260
                    "id": string,
2261
                    "name": string, ?
2262
                    "description": string, ?
2263
                    "created": string, ?
2264
                    "updated": string, ?
2265
                    "properties": { string: string, + }, ?
2266
                    "credential": { "href": string },
2267
                    "operations": [
2268
                      { "rel": "edit", "href": string }, ?
2269
                      { "rel": "delete", "href": string } ?
2270
                    ] ?
2271
2272
                  }, +
2273
                ], ?
2274
                "operations": [ { "rel": "add", "href": string } ? ]
2275
2276
```

XML serialization:

```
2284
                  <id> xs:anyURI </id>
2285
                  <name> xs:string </name> ?
2286
                  <description> xs:string </description> ?
2287
                  <created> xs:dateTime </created> ?
2288
                  <updated> xs:dateTime </updated> ?
2289
                  property key="xs:string"> xs:string  *
2290
                  <credential href="xs:anyURI"/>
2291
                  <operation rel="edit" href="xs:anyURI"/> ?
2292
                  <operation rel="delete" href="xs:anyURI"/> ?
2293
                  <xs:any>*
2294
                </SystemCredential> *
2295
                <operation rel="add" href="xs:anyURI"/> ?
2296
                <xs:anv>*
2297
              </Collection>
```

5.13.1.1.4 SystemVolume Collection

The Resource type for each item of this Collection is "SystemVolume", defined in Table 13:

2300

2298

2299

Table 13 – SystemVolume attributes

Name	SystemV	SystemVolume	
Type URI	http://sch	http://schemas.dmtf.org/cimi/1/SystemVolume	
Attribute	Туре	Description	
volume	ref	Reference to a Volume Resource.	
		Constraints:	
		Provider: support mandatory; mutable	
		Consumer: support mandatory; read-only	

```
2302
              {-"resourceURI": "http://schemas.dmtf.org/cimi/1/SystemVolumeCollection",
2303
                "id": string,
2304
                "count": number,
2305
                "systemVolumes": [
2306
                  { "resourceURI": "http://schemas.dmtf.org/cimi/1/SystemVolume",
2307
                    "id": string,
2308
                    "name": string, ?
2309
                    "description": string, ?
2310
                    "created": string, ?
2311
                    "updated": string, ?
                    "properties": { string: string, + }, ?
2312
2313
                    "volume": { "href": string },
2314
                    "operations": [
2315
                      { "rel": "edit", "href": string }, ?
2316
                      { "rel": "delete", "href": string } ?
```

XML serialization:

2324

2345

2346

```
2325
              <Collection
2326
                  resourceURI="http://schemas.dmtf.org/cimi/1/SystemVolumeCollection"
2327
                  xmlns="http://schemas.dmtf.org/cimi/1">
2328
                <id> xs:anyURI </id>
2329
                <count> xs:integer </count>
2330
                <SystemVolume>
2331
                  <id> xs:anyURI </id>
2332
                  <name> xs:string </name> ?
2333
                  <description> xs:string </description> ?
2334
                  <created> xs:dateTime </created> ?
2335
                  <updated> xs:dateTime </updated> ?
2336
                  property key="xs:string"> xs:string  *
2337
                  <volume href="xs:anyURI"/>
2338
                  <operation rel="edit" href="xs:anyURI"/> ?
2339
                  <operation rel="delete" href="xs:anyURI"/> ?
2340
                  <xs:any>*
2341
                </SystemVolume> *
2342
                <operation rel="add" href="xs:anyURI"/> ?
2343
                <xs:any>*
2344
              </Collection>
```

5.13.1.1.5 SystemNetwork Collection

The Resource type for each item of this Collection is "SystemNetwork", defined in Table 14:

2347 Table 14 – SystemNetwork attributes

Name	SystemNe	SystemNetwork	
Type URI	http://sche	http://schemas.dmtf.org/cimi/1/SystemNetwork	
Attribute	Туре	Description	
network	ref	Reference to a Network Resource.	
		Constraints:	
		Provider: support mandatory; mutable	
		Consumer: support mandatory; read-only	

2348 JSON serialization:

2349 { "resourceURI": "http://schemas.dmtf.org/cimi/1/SystemNetworkCollection",

```
2350
                "id": string,
2351
                "count": number,
2352
                "systemNetworks": [
2353
                   { "resourceURI": "http://schemas.dmtf.org/cimi/1/SystemNetwork",
2354
                     "id": string,
2355
                     "name": string, ?
2356
                     "description": string, ?
2357
                     "created": string, ?
2358
                     "updated": string, ?
2359
                     "properties": { string: string, + }, ?
2360
                     "network": { "href": string },
2361
                    "operations": [
2362
                      { "rel": "edit", "href": string }, ?
2363
                      { "rel": "delete", "href": string } ?
2364
                    ] ?
2365
                     . . .
2366
                  }, +
2367
                ], ?
2368
                "operations": [ { "rel": "add", "href": string } ? ]
2369
2370
```

XML serialization:

```
2372
              <Collection
2373
                  resourceURI="http://schemas.dmtf.org/cimi/1/SystemNetworkCollection"
2374
                  xmlns="http://schemas.dmtf.org/cimi/1">
2375
                <id> xs:anyURI </id>
2376
                <count> xs:integer </count>
2377
                <SystemNetwork>
2378
                  <id> xs:anyURI </id>
2379
                  <name> xs:string </name> ?
2380
                  <description> xs:string </description> ?
2381
                  <created> xs:dateTime </created> ?
2382
                  <updated> xs:dateTime </updated> ?
2383
                  property key="xs:string"> xs:string  *
2384
                  <network href="xs:anyURI"/>
2385
                  <operation rel="edit" href="xs:anyURI"/> ?
2386
                  <operation rel="delete" href="xs:anyURI"/> ?
2387
                  <xs:any>*
2388
                </SystemNetwork> *
2389
                <operation rel="add" href="xs:anyURI"/> ?
```

5.13.1.1.6 SystemNetworkPort Collection

The Resource type for each item of this Collection is "SystemNetworkPort", defined in Table 15:

2394

2395

2392

2393

Table 15 - SystemNetworkPort attributes

Name	SystemN	SystemNetworkPort		
Type URI	http://sch	http://schemas.dmtf.org/cimi/1/SystemNetworkPort		
Attribute	Туре	Type Description		
networkPort	ref	Reference to a NetworkPort Resource.		
		Constraints:		
		Provider: support mandatory; mutable		
		Consumer: support mandatory; read-only		

JSON serialization:

```
2396
              { "resourceURI": "http://schemas.dmtf.org/cimi/1/SystemNetworkPortCollection",
2397
                "id": string,
2398
                "count": number,
2399
                "systemNetworkPorts": [
2400
                  { "resourceURI": "http://schemas.dmtf.org/cimi/1/SystemNetworkPort",
2401
                    "id": string,
2402
                    "name": string, ?
2403
                    "description": string, ?
2404
                    "created": string, ?
2405
                    "updated": string, ?
2406
                    "properties": { string: string, + }, ?
2407
                    "networkPort": { "href": string },
2408
                    "operations": [
                       { "rel": "edit", "href": string }, ?
2409
2410
                      { "rel": "delete", "href": string } ?
2411
                    ] ?
2412
                     . . .
2413
                  }, +
2414
                ], ?
2415
                "operations": [ { "rel": "add", "href": string } ? ]
2416
2417
```

XML serialization:

```
2423
                <count> xs:integer </count>
2424
                <SystemNetworkPort>
2425
                  <id> xs:anyURI </id>
2426
                  <name> xs:string </name> ?
2427
                  <description> xs:string </description> ?
2428
                  <created> xs:dateTime </created> ?
2429
                  <updated> xs:dateTime </updated> ?
2430
                  property key="xs:string"> xs:string  *
2431
                  <networkPort href="xs:anyURI"/>
2432
                  <operation rel="edit" href="xs:anyURI"/> ?
2433
                  <operation rel="delete" href="xs:anyURI"/> ?
2434
                  <xs:any>*
2435
                </SystemNetworkPort> *
2436
                <operation rel="add" href="xs:anyURI"/> ?
2437
                <xs:any>*
2438
              </Collection>
```

5.13.1.1.7 SystemAddress Collection

The Resource type for each item of this Collection is "SystemAddress", defined in Table 16:

2441

2439

2440

Table 16 - SystemAddress attributes

Name	SystemA	SystemAddress		
Type URI	http://sch	http://schemas.dmtf.org/cimi/1/SystemAddress		
Attribute	Туре	Type Description		
address	ref	Reference to a Address Resource.		
		Constraints:		
		Provider: support mandatory; mutable		
		Consumer: support mandatory; read-only		

2442 **JSON serialization:**

```
2443
              { "resourceURI": "http://schemas.dmtf.org/cimi/1/SystemAddressCollection",
2444
                "id": string,
2445
                "count": number,
2446
                "systemAddresses": [
2447
                  { "resourceURI": "http://schemas.dmtf.org/cimi/1/SystemAddress",
2448
                    "id": string,
2449
                    "name": string, ?
2450
                    "description": string, ?
2451
                     "created": string, ?
2452
                    "updated": string, ?
2453
                    "properties": { string: string, + }, ?
2454
                    "address": { "href": string },
2455
                    "operations": [
```

XML serialization:

2465

2486

2489

```
2466
              <Collection
2467
                  resourceURI="http://schemas.dmtf.org/cimi/1/SystemAddressCollection"
2468
                  xmlns="http://schemas.dmtf.org/cimi/1">
2469
                <id> xs:anyURI </id>
2470
                <count> xs:integer </count>
2471
                <SystemAddress>
2472
                  <id> xs:anyURI </id>
2473
                  <name> xs:string </name> ?
2474
                  <description> xs:string </description> ?
2475
                  <created> xs:dateTime </created> ?
2476
                  <updated> xs:dateTime </updated> ?
2477
                  property key="xs:string"> xs:string  *
2478
                  <address href="xs:anyURI"/>
2479
                  <operation rel="edit" href="xs:anyURI"/> ?
2480
                  <operation rel="delete" href="xs:anyURI"/> ?
2481
                  <xs:any>*
2482
                </SystemAddress> *
2483
                <operation rel="add" href="xs:anyURI"/> ?
2484
                <xs:any>*
2485
              </Collection>
```

5.13.1.1.8 SystemForwardingGroup Collection

2487 The Resource type for each item of this Collection is "SystemForwardingGroup", defined in Table 2488 17:

Table 17 – SystemForwardingGroup attributes

Name	SystemForwardingGroup			
Type URI	http://sch	http://schemas.dmtf.org/cimi/1/SystemForwardingGroup		
Attribute	Type	Type Description		
forwardingGroup	ref	Reference to a ForwardingGroup Resource.		
		Constraints:		
		Provider: support mandatory; mutable		
		Consumer: support mandatory; read-only		

JSON serialization:

2490

```
2491
              { "resourceURI":
2492
                  "http://schemas.dmtf.org/cimi/1/SystemForwardingGroupCollection",
2493
                "id": string,
2494
                "count", number,
2495
                "systemForwardingGroups": [
2496
                   { "resourceURI": "http://schemas.dmtf.org/cimi/1/SystemForwardingGroup",
2497
                    "id": string,
2498
                    "name": string, ?
2499
                    "description": string, ?
2500
                    "created": string, ?
2501
                    "updated": string, ?
2502
                    "properties": { string: string, + }, ?
2503
                    "forwardingGroup": { "href": string },
2504
                    "operations": [
2505
                       { "rel": "edit", "href": string }, ?
2506
                      { "rel": "delete", "href": string } ?
2507
                    ] ?
2508
2509
                  }, +
2510
2511
                "operations": [ { "rel": "add", "href": string } ? ]
2512
2513
```

XML serialization:

```
2515
              <Collection
2516
               resourceURI="http://schemas.dmtf.org/cimi/1/SystemForwardingGroupCollection"
2517
                  xmlns="http://schemas.dmtf.org/cimi/1">
2518
                <id> xs:anyURI </id>
2519
                <count> xs:integer </count>
2520
                <SystemForwardingGroup>
2521
                  <id> xs:anyURI </id>
2522
                  <name> xs:string </name> ?
2523
                  <description> xs:string </description> ?
2524
                  <created> xs:dateTime </created> ?
2525
                  <updated> xs:dateTime </updated> ?
2526
                  property key="xs:string"> xs:string  *
2527
                  <forwardingGroup href="xs:anyURI"/>
2528
                  <operation rel="edit" href="xs:anyURI"/> ?
2529
                  <operation rel="delete" href="xs:anyURI"/> ?
```

5.13.1.1.9 SystemMeter Collection

The Resource type for each item of this Collection is "Meter" as defined in clause 5.17.3.

JSON serialization:

2535

2536

2537

2550

2562

```
2538
              { "resourceURI": "http://schemas.dmtf.org/cimi/1/SystemMeterCollection",
2539
                 "id": string,
2540
                "count": number,
2541
                "meters": [
2542
                   { "resourceURI": "http://schemas.dmtf.org/cimi/1/Meter",
2543
                     "id": string,
2544
                     ... remaining Meter attributes ...
2545
                  }, +
2546
                ], ?
2547
                "operations": [ { "rel": "add", "href": string } ? ]
2548
                 . . .
2549
```

XML serialization:

```
2551
              <Collection resourceURI="http://schemas.dmtf.org/cimi/1/SystemMeterCollection"
2552
                  xmlns="http://schemas.dmtf.org/cimi/1">
2553
                <id> xs:anyURI </id>
2554
                <count> xs:integer </count>
2555
                <Meter>
2556
                  <id> xs:anyURI </id>
2557
                  ... remaining Meter attributes ...
2558
                </Meter> *
2559
                <operation rel="add" href="xs:anyURI"/> ?
2560
                <xs:anv>*
2561
              </Collection>
```

5.13.1.2 Operations

- The System Resource supports the Read, Update, and Delete operations. Create is supported through the SystemCollection Resource.
- 2565 The following custom operations are also defined:

2566 start/stop/restart/pause/suspend

- 2567 /link@rel: http://schemas.dmtf.org/cimi/1/action/xxx
- 2568 Where "xxx" is either "start", "stop", "restart", "pause", or "suspend".
- 2569 This operation shall recursively perform the requested operation on each component of the System
- 2570 (Machine or sub-System). Note that not all Machines need to be in the same state for this operation
- 2571 to be available and the impact that this operation varies depending on the component's current state; see
- 2572 clause 5.14.1.2 for more details about performing operations on Machines. If the operation fails for a
- 2573 Machine, that Machine shall not be affected by the operation.
- 2574 export

2581

2582 2583

2584 2585

2586

2587

2588

2589

- 2575 /link@rel: http://schemas.dmtf.org/cimi/1/action/export
- This operation shall export a System. If an export package exists at that URI, it is updated with the values of the System and any component management Resources. Otherwise, a new export package is created at that URI with a Media Type as specified by the "format" parameter. Other formats may be used if supported, but are not specified by this standard.
- 2580 Input parameters:
 - "format" type: string optional Indicates the Media Type of the exported data. If not present, the default value shall be "application/ovf."
 - 2) "destination" type: URI optional Indicates the location to where the exported data is placed. If not present, the HTTP response Location header shall contain the URL to the exported data. Based on the specific protocol specified within the URI, the Consumer might need to provide additional information (such as credentials) in the "properties" field. In the case of HTTP, a PUT shall be used to place the data at the specified location.
- 2591 Output parameters: None.
- 2592 HTTP protocol
- To export a System, a POST is sent to the "http://schemas.dmtf.org/cimi/1/action/export" URI of the System where the HTTP request body shall be as described below.
- 2595 **JSON media type:** application/json
- 2596 JSON serialization:

- 2603 XML media type: application/xml
- 2604 XML serialization

5.13.2 SystemCollection Resource

A SystemCollection Resource represents the Collection of System Resources within a Provider and follows the Collection pattern defined in clause 5.5.12. This Resource shall be serialized as follows:

JSON serialization:

2612

2613

2614

2615

2631

2645

2646

```
2616
               {-"resourceURI": "http://schemas.dmtf.org/cimi/1/SystemCollection",
2617
                 "id": string,
2618
                "count", number,
2619
                "systems": [
2620
                   { "resourceURI": "http://schemas.dmtf.org/cimi/1/System",
2621
                     "id": string,
2622
                     ... remaining System attributes ...
2623
                  }, +
2624
                ], ?
2625
                "operations": [
2626
                   { "rel": "add", "href": string }, ?
2627
                   { "rel": "http://schemas.dmtf.org/cimi/1/action/import", "href": string } ?
2628
2629
2630
```

XML serialization:

```
2632
              <Collection resourceURI="http://schemas.dmtf.org/cimi/1/SystemCollection"
2633
                  xmlns="http://schemas.dmtf.org/cimi/1">
2634
                 <id> xs:anyURI </id>
2635
                 <count> xs:integer </count>
2636
                 <System>
2637
                  <id> xs:anyURI </id>
2638
                   ... remaining System attributes ...
2639
                 </System> *
2640
                 <operation rel="add" href="xs:anyURI"/> ?
2641
                 <operation rel="http://schemas.dmtf.org/cimi/1/action/import"</pre>
2642
              href="xs:anyURI"/> ?
2643
                 <xs:any>*
2644
              </Collection>
```

5.13.2.1 Operations

NOTE The "add" operation requires that a SystemTemplate be used (see 4.2.1.1).

- Resources created during the process of creating a System shall be "owned" by the System (see

 5.13.1). For example, a componentDescriptor that references a MachineTemplate, and within
 that MachineTemplate is a reference to a VolumeTemplate, results in a reference to the new
 Machine being added to the System.machines attribute and a reference to the new Volume being
 added to the System.volumes attribute. However, if this MachineTemplate refers to an existing
 Volume, this Volume shall not be added to the top-level System attributes.
- 2653 The following custom operations are also defined:
- 2654 import

2659

2660

2661 2662

2674

2682

- 2655 /link@rel:http://schemas.dmtf.org/cimi/1/action/import
- This operation shall import a System. Not only is a System created, but Machines, Volumes, and Networks and possibly recursive Systems and their components may also be created corresponding to imported descriptor entries. More detail about this process is in ANNEX A.
 - Input parameters: "source" type: URI mandatory
 Indicates the location from which the imported data is retrieved. Based on the specific protocol
 specified within the URI, the Consumer might need to provide additional information (such as
 credentials) in the "properties" field.
- 2663 Output parameters: None.
- 2664 HTTP protocol
- To import a System, a POST is sent to the "http://schemas.dmtf.org/cimi/1/action/import" URI of the System Collection where the HTTP request body shall be as described below.
- 2667 **JSON media type:** application/json
- 2668 JSON serialization:

- XML media type: application/xml
- 2675 XML serialization

5.13.3 SystemTemplate Resource

The SystemTemplate Resource contains the set of individual descriptors that are necessary to create the components of a System. Each component descriptor can be considered to be the persisted view of the create operation that instantiates the component. In practice, the Provider interprets the set of

component descriptors as a set of creation operations to be executed in an order compatible with the dependencies (e.g., attachments or references between components) that are expressed between these components.

A SystemTemplate may include component references in the descriptors, used to express links between components of the resulting System. A component reference uses the "name" of the target (referred) component. For example, <volume href="#newVolume"/> would reference a Volume named "newVolume." The reference name -#newVolume - is replaced by the actual Resource URL in the instantiated System.

A SystemTemplate shall not contain two component descriptors of the same type that would result in the same non-null value for the "name" attribute of resulting components. Attempting to create or to update a SystemTemplate that fails this rule shall result in an error.

Table 18 describes the SystemTemplate attributes.

2698

2694

2695

2696

Table 18 – SystemTemplate attributes

Name	SystemTemp	late			
Type URI		http://schemas.dmtf.org/cimi/1/SystemTemplate			
Attribute	Туре	Description	•		
component Descriptors	component Descriptor[]	The list of com realized from t corresponding component de provide addition components is	chis System componer escriptor reformal metades not specific	scriptors describing the components of a System instance emTemplate. For each component descriptor, the nt is created when a System instance is created. Each fers to a Template (either by reference or by value), and may also ata (name, description, properties). The creation order of fied in SystemTemplate; in particular the order of the nthis array is not meaningful in terms of creation order.	
		Name		entDescriptor	
		Data	Туре	Description	
		name	string	The value of the "name" attribute that is associated with a System component created from this component descriptor. Note: This name is not to be confused with the name that may be present in the component Template – e.g., a MachineTemplate – from which this component is instantiated. Constraints: Provider: support mandatory; mutable Consumer: support optional; read-write The value of the "description" attribute that is associated with a System component created from this component descriptor. Constraints:	
				Provider: support mandatory; mutable Consumer: support optional; read-write	
		properties	тар	The key/value pairs that is associated with a System component created from this component descriptor. Constraints: Provider: support mandatory; mutable Consumer: support optional; read-write	
		type	URI	The TypeURI of the component to be created from this component descriptor, e.g., for a Machine: http://schemas.dmtf.org/cimi/1/Machine Constraints: Provider: support mandatory; mutable Consumer: support mandatory; read-write	
		component Template	any	Reference either to a component Template or to the Template data itself inlined (i.e., the Template "value"). Note that the exact name of this attribute varies depending on the type of Resource being created, e.g.,	

Name	SystemTemplate				
Type URI	http://schema	http://schemas.dmtf.org/cimi/1/SystemTemplate			
Attribute	Туре	Description			
				MachineTemplate for a Machine.	
				This attribute shall contain either:	
				A Template that is provided inline. Such an	
				embedded Template may contain component	
				references, each one of which shall resolve to the	
				URI of a component with same name once created from this SystemTemplate.	
				 A reference to an externally defined Template. Some attribute name/value pairs may be added inside the 	
				componentTemplate element to override similar	
				attributes in the referred Template (as described in	
				4.2.1.1). This example shows how component	
				references can be added to an external Template.	
				Example (JSON):	
				<pre>"machineTemplate": { "href":</pre>	
				"http://example.com/machineTemplates/72000",	
				"credential": { "href": "#MyCredential" }	
				This "availantial" attails ut a convene that the wais another	
				This "credential" attribute assumes that there is another componentDescriptor item named "MyCredential" of type	
				"Credential" in the SystemTemplate. It shall set or override	
				similar attribute in the referred MachineTemplate if	
				instantiating the Machine component.	
				Constraints	
				Constraints: Provider: support mandatory; mutable	
				Consumer: support mandatory; madable Consumer: support mandatory; read-write	
		quantity	integer	Number of component instances to be created from this	
				component descriptor. By default, this number is equal to 1. If	
				the value is 2 or more, the actual name assigned to each	
				instance is the "name" value concatenated with a sequential	
				number (e.g., if name="mymachine", and quantity=3, the names are: mymachine1, mymachine2, mymachine3.)	
				Constraints:	
				Provider: support optional; mutable	
				Consumer: support optional; read-write	
		Constraints:	_		
		Provider: sup			
Meter	Meter			datory; read-write terTemplates that shall be used to create and connect a set	
Templates	Templates[]	of new Meter			
	, 5			f the MeterTemplate may be specified rather than a	
				MeterTemplate Resource.	
		Constraints:		-	
		Provider: sup			
ovent! ca	ref			onal; read-write	
eventLog Template	161	EventLog to		LLogTemplate that shall be used to create and connect a new	
				f the EventLogTemplate may be specified rather than a	
				EventLogTemplate Resource.	
		Constraints:		y <u>r</u>	
		Provider: sup			
				onal; read-write	
Import	ref			ult of an import – e.g., of an OVF package - this attribute should	
Image		be usea. It pre	esent, it sna	all reference the import source (e.g., OVF package) used to	

Name	SystemTemplate			
Type URI	http://schem	http://schemas.dmtf.org/cimi/1/SystemTemplate		
Attribute	Туре	Type Description		
		create this Template.		
		Constraints:		
		Provider: support optional; mutable		
		Consumer: support optional; read-only		

When implementing or using SystemTemplate, Providers and Consumers shall adhere to the syntax and semantics of its attributes as described in the above table as well as in the tables describing embedded Resources or related Collections. Both Consumer and Provider shall serialize this Resource as described below. The following pseudo-schemas (see notation in 1.3) describe the serialization of the Resource in both JSON and XML

JSON media type: application/json

JSON serialization:

2699

2700

2701

2702 2703

2704

```
2706
              { "resourceURI": "http://schemas.dmtf.org/cimi/1/SystemTemplate",
2707
                "id": string,
2708
                "name": string, ?
2709
                "description": string, ?
2710
                "created": string, ?
2711
                "updated": string, ?
2712
                "properties": { string: string, + }, ?
2713
                "componentDescriptors": [
2714
                   { "name": string, ?
2715
                     "description": string, ?
2716
                     "properties": { string: string, + }, ?
2717
                    "type": string,
2718
                    "componentTemplate": {
2719
                       "href": string, ?
2720
                       ... ComponentTemplate attributes ... ?
2721
                    },
2722
                     "quantity": number ?
2723
                  }, +
2724
2725
                "meterTemplates": [
2726
                  { "href": string, ?
2727
                     ... MeterTemplate attributes ... ?
2728
                  }, *
2729
                ], ?
2730
                "eventLogTemplate": {
2731
                  "href": string, ?
2732
                  ... EventLogTemplate attributes ... ?
2733
               }, ?
```

XML media type: application/xml

XML serialization:

2743

```
2745
              <SystemTemplate xmlns="http://schemas.dmtf.org/cimi/1">
2746
                <id> xs:anyURI </id>
2747
                <name> xs:string </name> ?
2748
                <description> xs:string </description> ?
2749
                <created> xs:dateTime </created> ?
2750
                <updated> xs:dateTime </updated> ?
2751
                property key="xs:string"> xs:string  *
2752
                <componentDescriptor>
2753
                  <name> xs:string </name> ?
2754
                  <description> xs:string </description> ?
2755
                  property key="xs:string"> xs:string  *
2756
                  <type> xs:anyURI </type>
2757
                  <componentTemplate href="xs:anyURI"? >
2758
                    ... ComponentTemplate attributes ... ?
2759
                  </componentTemplate> *
2760
2761
                  <quantity> xs:integer </quantity>
2762
                </componentDescriptor> *
2763
                <meterTemplate href="xs:anyURI"? >
2764
                  ... MeterTemplate attributes ... ?
2765
                </meterTemplate> *
2766
                <eventLogTemplate href="xs:anyURI"? >
2767
                  ... EventLogTemplate attributes ... ?
2768
                </eventLogTemplate> ?
2769
                <importImage href="xs:anyURI"? >
2770
                <operation rel="edit" href="xs:anyURI"/> ?
2771
                <operation rel="delete" href="xs:anyURI"/> ?
2772
                <operation rel="http://schemas.dmtf.org/cimi/1/action/export"</pre>
2773
              href="xs:anyURI"/> ?
```

5.13.3.1 Operations

- This Resource supports the Read, Update, and Delete operations. Create is supported through the SystemTemplateCollection Resource.
- 2779 The following custom operations are also defined:
- 2780 export

2776

2787

2788

2789

2790

2791

2792

2793 2794

- 2781 /link@rel: http://schemas.dmtf.org/cimi/1/action/export
- This operation shall export a SystemTemplate. If an export package exists at that URI, it is updated with the values of the SystemTemplate and any component management Resources. Otherwise a new export package is created at that URI with a Media Type as specified by the "format" parameter.
- 2785 Other formats may be used if supported, but are not specified by this standard.
- 2786 Input parameters:
 - "format" type: string optional Indicates the Media Type of the exported data. If not present, the default value shall be "application/ovf."
 - 2) "destination" type: URI optional Indicates the location to where the exported data is placed. If not present, the HTTP response Location header shall contain the URL to the exported data. Based on the specific protocol specified within the URI, the Consumer might need to provide additional information (such as credentials) in the "properties" field. In the case of HTTP, a PUT shall be used to place the data at the specified location.
- 2796 Output parameters: None.
- 2797 HTTP protocol
- To export a SystemTemplate, a POST is sent to the "http://schemas.dmtf.org/cimi/1/action/export"
 URI of the SystemTemplate where the HTTP request body shall be as described below.
- 2800 **JSON media type:** application/json
- 2801 JSON serialization:

- 2808 XML media type: application/xml
- 2809 XML serialization

5.13.4 SystemTemplateCollection Resource

A SystemTemplateCollection Resource represents the Collection of SystemTemplate Resources within a Provider and follows the Collection pattern defined in clause 5.5.12. This Resource shall be serialized as follows:

JSON serialization:

2817

2818

2819 2820

2821

2837

```
2822
              { "resourceURI": "http://schemas.dmtf.org/cimi/1/SystemTemplateCollection",
2823
                 "id": string,
2824
                "count": number,
2825
                 "systemTemplates": [
2826
                   { "resourceURI": "http://schemas.dmtf.org/cimi/1/SystemTemplate",
2827
                     "id": string,
2828
                     ... remaining SystemTemplate attributes ...
2829
                  }, +
2830
                ], ?
2831
                "operations": [
2832
                   { "rel": "add", "href": string }, ?
2833
                   { "rel": "http://schemas.dmtf.org/cimi/1/action/import", "href": string } ?
2834
                ]
2835
2836
```

XML serialization:

```
2838
              <Collection
2839
                   resourceURI="http://schemas.dmtf.org/cimi/1/SystemTemplateCollection"
2840
                  xmlns="http://schemas.dmtf.org/cimi/1">
2841
                 <id> xs:anyURI </id>
2842
                 <count> xs:integer </count>
2843
                 <SystemTemplate>
2844
                   <id> xs:anyURI </id>
2845
                   ... remaining SystemTemplate attributes ...
2846
                 </SystemTemplate> *
2847
                 <operation rel="add" href="xs:anyURI"/> ?
2848
                 <operation rel="http://schemas.dmtf.org/cimi/1/action/import"</pre>
2849
              href="xs:anyURI"/> ?
2850
                 <xs:any>*
2851
              </Collection>
```

2852 **5.13.4.1 Operations**

2853 The following custom operations are defined:

2854 import

- 2855 //ink@rel: http://schemas.dmtf.org/cimi/1/action/import
- This operation shall import a SystemTemplate. Not only is a SystemTemplate created, but
 MachineTemplates, VolumeTemplates, and NetworkTemplates and possibly recursive
 SystemTemplates and their components may also be created, corresponding to imported descriptor
- 2859 entries. More detail about this process is in ANNEX A.

2860 Input parameters:

- 2861 1) "source" type: URI mandatory
 2862 Indicates the location from which the imported data is retrieved. Based on the specific protocol
 2863 specified within the URI, the Consumer might need to provide additional information (such as
 2864 credentials) in the "properties" field.
- 2865 Output parameters: None.

HTTP protocol

2866

28772878

2885

- To import a SystemTemplate, a POST is sent to the "http://schemas.dmtf.org/cimi/1/action/import"

 URI of the SystemTemplateCollection where the HTTP request body shall be as described below.
- 2870 **JSON media type:** application/json

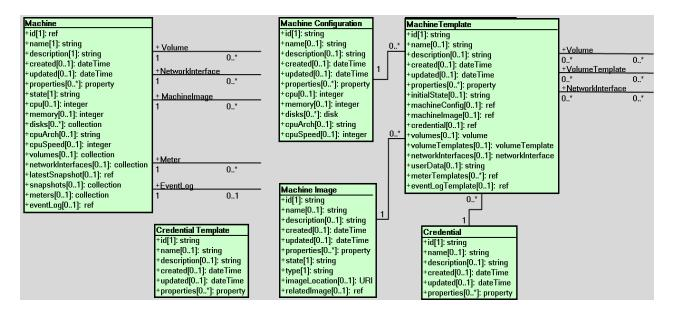
2871 **JSON serialization**:

XML media type: application/xml

XML serialization

5.14 Machine Resources and relationships

Figure 3 illustrates the Resources involved in constructing a Machine and their relationships. Although this drawing is in the style of a Resource Relationship diagram, the use of UML is neither rigorous nor normative.



2889

Figure 3 - Machine Resources

5.14.1 Machine

An instantiated compute Resource that encapsulates both CPU and Memory. Table 19 describes the Machine attributes.

2893

Table 19 - Machine attributes

Name	Machine			
Type URI	http://schemas.dmtf.org/cimi/1/Machine			
Attribute	Туре	Description		
state	string	The operational state of the Machine. Allowable values include: CREATING: The Machine is in the process of being created. STARTING: The Machine is in the process of being started. STARTED: The Machine is available and ready for use. STOPPING: The Machine is in the process of being stopped. STOPPED: This value is the virtual equivalent of powering off a physical Machine. There is no saved CPU or memory state. Clause 5.14.2.1 defines the initial state of a Machine. PAUSING: The Machine in the process of being PAUSED. PAUSED: In this state the Machine and its virtual resources remain instantiated and resources remain allocated, similar to the "STARTED" state, but the Machine and its virtual resources are not enabled to perform tasks. SUSPENDING: The Machine is in the process of being suspended. SUSPENDED: In this state the Machine and its virtual resources are stored on nonvolatile storage. The Machine and its resources are not enabled to perform tasks. DELETING: The Machine is in the process of being deleted. ERROR: The Provider has detected an error in the Machine. The operations that result in transitions to the above defined states are defined in clause 5.14.1.2. Constraints: Provider: support mandatory; mutable Consumer: support mandatory; read-only		
cpu	integer	The amount of CPU that this Machine has.		

Name	Machine				
Type URI	http://schemas.dmtf.org/cimi/1/Machine				
Attribute	Туре	Description			
	1	Constraints:			
		Provider: support optional; mutable			
		Consumer: support optional; read-write			
memory	integer	The size of the memory (RAM) in kibibytes allocated to this Machine.			
,		If this value is increased, it implies that the Machine is allocated more RAM, and			
		vice versa if the value is decreased.			
		Constraints:			
		Provider: support mandatory; mutable			
		Consumer: support mandatory; read-write			
disks	collection	A reference to the list of disks (local storage) that are part of the Machine. Adding			
	[Disk]	an element to this list creates a disk.			
		Note: The Disk Resource type is defined in clause 5.14.1.1.			
		Constraints:			
		Provider: support optional; mutable			
		Consumer: support optional; read-only			
cpuArch	string	The CPU architecture that is supported by Machines created by using this			
		configuration.			
		Allowable values include: 68000, Alpha, ARM, Itanium, MIPS, PA_RISC, POWER,			
		PowerPC, x86, x86_64, z/Architecture, SPARC. Providers may define additional			
		values.			
		Constraints:			
		Provider: support optional; immutable			
0 1	to to see	Consumer: support optional; read-only			
cpuSpeed	integer	The approximate CPU speed of this Machine - in megahertz.			
		Constraints:			
		Provider: support optional; mutable			
	a a lla ation	Consumer: support optional; read-write			
volumes	collection [Machine	A reference to the list of references to Volumes that are connected to this			
	Volume]	Machine.			
	Volumej	Adding a Volume to this list means that the Machine has some access to the data			
		on the Volume. Removing a Volume from this list means that the Machine no			
		longer has access to the data on the Volume.			
		Note: The MachineVolume Resource type represents an association between the			
		Machine and a Volume. It is defined in clause 5.14.1.1.2.			
		Constraints:			
		Provider: support optional; mutable			
	<u> </u>	Consumer: support optional; read-only			
networkInterfaces		A reference to the list of MachineNetworkInterfaces on this Machine.			
	[Machine	Note: The MachineNetworkInterface Resource type represents an			
	Network	association between the Machine and a NetworkInterface. It is defined in			
	Interface]	clause 5.14.1.1.3.			
		Constraints:			
		Provider: support optional; mutable			
lete etCue c = -1t		Consumer: support optional; read-only			
latestSnapshot	ref	A reference to the SNAPSHOT representing the latest state captured for this			
		Machine (either most recent Snapshot or the last Snapshot reverted to).			
		Constraints: Provider: support optional; mutable			
		Consumer: support optional; mutable Consumer: support optional; read-only			
snapshots	collection				
SHAPSHUIS	[Machine	A reference to the list of references to the SNAPSHOT Machine Images taken of			
	Snapshot]	this Machine.			
	σπαρεποι	Note: The MachineSnapshot Resource type represents an association between			
		the Machine and a Snapshot. It is defined in clause 5.14.1.1.5.			
		Constraints:			
		Provider: support optional; mutable			
		Consumer: support optional; read-only			

Name	Machine			
Type URI	http://schem	http://schemas.dmtf.org/cimi/1/Machine		
Attribute	Туре	Description		
meters	collection	A reference to the list of Meters monitored for this Machine.		
	[Meter]	Constraints:		
		Provider: support optional; mutable		
		Consumer: support optional; read-only		
eventLog	ref	A reference to the EventLog of this Machine.		
		Constraints:		
		Provider: support optional; mutable		
		Consumer: support optional; read-only		

When implementing or using Machine, Providers and Consumers shall adhere to the syntax and semantics of its attributes as described in the above table, as well as in the tables describing embedded Resources or related Collections. Both Consumer and Provider shall serialize this Resource as described below. The following pseudo-schemas (see notation in 1.3) describe the serialization of the Resource in both JSON and XML:

JSON media type: application/json

JSON serialization:

2894

2895

2896

2897

2898 2899

```
2901
              { "resourceURI": "http://schemas.dmtf.org/cimi/1/Machine",
2902
                "id": string,
2903
                "name": string, ?
2904
                "description": string, ?
2905
                "created": string, ?
2906
                "updated": string, ?
2907
                "properties": { string: string, + }, ?
2908
                "state": string,
2909
                "cpu": number,
2910
                "memory": number,
2911
                "disks" : { "href": string }, ?
2912
                "cpuArch": string, ?
2913
                "cpuSpeed": number, ?
2914
                "volumes": { "href": string }, ?
2915
                "networkInterfaces": { "href": string }, ?
2916
                "latestSnapshot": { "href": string }, ?
2917
                "snapshots": { "href": string }, ?
2918
                "meters": { "href": string }, ?
2919
                "eventLog": { "href": string }, ?
2920
                "operations": [
2921
                  { "rel": "edit", "href": string }, ?
2922
                  { "rel": "delete", "href": string }, ?
2923
                  { "rel": "http://schemas.dmtf.org/cimi/1/action/start", "href": string }, ?
2924
                  { "rel": "http://schemas.dmtf.org/cimi/1/action/stop", "href": string }, ?
2925
                  { "rel": "http://schemas.dmtf.org/cimi/1/action/restart", "href": string },
2926
```

```
2927
                  { "rel": "http://schemas.dmtf.org/cimi/1/action/pause", "href": string }, ?
2928
                  { "rel": "http://schemas.dmtf.org/cimi/1/action/suspend", "href": string }
2929
              ?
2930
                  { "rel": "http://schemas.dmtf.org/cimi/1/action/snapshot", "href": string }
2931
2932
                  { "rel": "http://schemas.dmtf.org/cimi/1/action/restore", "href": string }
2933
2934
                1
2935
2936
```

XML media type: application/xml

XML serialization:

2937

```
2939
              <Machine xmlns="http://schemas.dmtf.org/cimi/1">
2940
                <id> xs:anyURI </id>
2941
                <name> xs:string </name> ?
2942
                <description> xs:string </description> ?
2943
                <created> xs:dateTime </created> ?
2944
                <updated> xs:dateTime </updated> ?
2945
                property key="xs:string"> xs:string  *
2946
                <state> xs:string </state>
2947
                <cpu> xs:integer </cpu>
2948
                <memory> xs:integer </memory>
2949
                <disks href="xs:anyURI"/> ?
2950
                <cpuArch> xs:string </cpuArch> ?
2951
                <cpuSpeed> xs:integer </cpuSpeed> ?
2952
                <volumes href="xs:anyURI"/> ?
2953
                <networkInterfaces href="xs:anyURI"/> ?
2954
                <latestSnapshot href="xs:anyURI"/> ?
2955
                <snapshots href="xs:anyURI"/> ?
2956
                <meters href="xs:anvURI"/> ?
2957
                <eventLog href="xs:anyURI"/> ?
2958
                <operation rel="edit" href="xs:anyURI"/> ?
2959
                <operation rel="delete" href="xs:anyURI"/> ?
2960
                <operation rel="http://schemas.dmtf.org/cimi/1/action/start"</pre>
2961
              href="xs:anyURI"/> ?
2962
                <operation rel="http://schemas.dmtf.org/cimi/1/action/stop"</pre>
2963
              href="xs:anyURI"/> ?
2964
                <operation rel="http://schemas.dmtf.org/cimi/1/action/restart"</pre>
2965
              href="xs:anyURI"/> ?
2966
                <operation rel="http://schemas.dmtf.org/cimi/1/action/pause"</pre>
2967
              href="xs:anyURI"/> ?
2968
                <operation rel="http://schemas.dmtf.org/cimi/1/action/suspend"</pre>
```

```
2969
              href="xs:anyURI"/> ?
2970
                 <operation rel="http://schemas.dmtf.org/cimi/1/action/capture"</pre>
2971
              href="xs:anyURI"/> ?
2972
                 <operation rel="http://schemas.dmtf.org/cimi/1/action/snapshot"</pre>
2973
              href="xs:anvURI"/> ?
2974
                 <operation rel="http://schemas.dmtf.org/cimi/1/action/restore"</pre>
2975
              href="xs:anyURI"/> ?
2976
                 <xs:any>*
2977
               </Machine>
```

2978 **5.14.1.1 Collections**

2979 The following clause describes the Collection Resources owned by Machines.

2980 **5.14.1.1.1 Disk Collection**

2981 The Resource type for each item of this Collection is "Disk", defined in Table 20:

2982

2983

Table 20 - Disk attributes

Name	Disk	Disk				
Type URI	http://sch	emas.dmtf.org/cimi/1/Disk				
Attribute	Type	Description				
capacity	integer	The initial capacity, in kilobytes, of the disk.				
		Constraints:				
		Provider: support mandatory; mutable				
		Consumer: support mandatory; read-write				
initialLocation	string	Operating System-specific location (path) in its namespace where this disk first appears. After deployment, Consumers may consider moving the location of this Disk				
		Support of this attribute indicates that the Provider can report this information back to the				
		Consumer.				
		Constraints:				
		Provider: support optional; immutable				
		Consumer: support optional; read-only				

JSON serialization:

```
2984
              { "resourceURI": "http://schemas.dmtf.org/cimi/1/DiskCollection",
2985
                "id": string,
2986
                "count": number,
2987
                "disks": [
2988
                   { "resourceURI": "http://schemas.dmtf.org/cimi/1/Disk",
2989
                     "id": string,
2990
                     "name": string, ?
2991
                     "description": string, ?
2992
                     "created": string, ?
2993
                     "updated": string, ?
2994
                     "properties": { string: string, + }, ?
2995
                     "capacity": number,
2996
                     "initialLocation": string, ?
2997
                     "operations": [
```

XML serialization:

3007

3028

3030

```
3008
              <Collection resourceURI="http://schemas.dmtf.org/cimi/1/DiskCollection"
3009
                  xmlns="http://schemas.dmtf.org/cimi/1">
3010
                <id> xs:anyURI </id>
3011
                <count> xs:integer </count>
3012
                <Disk>
3013
                  <id> xs:anyURI </id>
3014
                  <name> xs:string </name> ?
3015
                  <description> xs:string </description> ?
3016
                  <created> xs:dateTime </created> ?
3017
                  <updated> xs:dateTime </updated> ?
3018
                  property key="xs:string"> xs:string  *
3019
                  <capacity> xs:integer </capacity>
3020
                  <initialLocation> xs:string </initialLocation> ?
3021
                  <operation rel="edit" href="xs:anyURI"/> ?
3022
                  <operation rel="delete" href="xs:anyURI"/> ?
3023
                  <xs:any>*
3024
                </Disk> *
3025
                <operation rel="add" href="xs:anyURI"/> ?
3026
                <xs:any>*
3027
              </Collection>
```

5.14.1.1.2 MachineVolumeCollection Resource

3029 The Resource type for each item of this Collection is "MachineVolume", defined in Table 21:

Table 21 – MachineVolume attributes

Name	MachineVolume		
Type URI	http://schemas.dmtf.org/cimi/1/MachineVolume		
Attribute	Type	Type Description	
initialLocation	string	Operating System-specific location (path) in its namespace where this Volume first appears. Note, once deployed, Consumers might move the location of this Volume. Support of this attribute indicates that the Provider can report this information back to the Consumer. Constraints:	

Name	Machine	MachineVolume		
Type URI	http://sc	http://schemas.dmtf.org/cimi/1/MachineVolume		
Attribute	Type	Type Description		
		Provider: support optional; immutable		
		Consumer: support optional; read-only		
volume	ref	A reference to the Volume that is connected.		
		Constraints:		
		Provider: support mandatory; mutable		
		Consumer: support mandatory; read-write		

JSON serialization:

3031

```
3032
              { "resourceURI": "http://schemas.dmtf.org/cimi/1/MachineVolumeCollection",
3033
                "id": string,
3034
                "count": number,
3035
                "machineVolumes": [
3036
                  { "resourceURI": "http://schemas.dmtf.org/cimi/1/MachineVolume",
3037
                    "id": string,
3038
                    "name": string, ?
3039
                    "description": string, ?
3040
                    "created": string, ?
3041
                    "updated": string, ?
3042
                    "properties": { string: string, + }, ?
3043
                    "initialLocation": string, ?
3044
                    "volume": { "href": string },
3045
                    "operations": [
                      { "rel": "edit", "href": string }, ?
3046
3047
                      { "rel": "delete", "href": string } ?
3048
                    1 ?
3049
                     . . .
3050
                  }, +
3051
3052
                "operations": [ { "rel": "add", "href": string } ? ]
3053
3054
```

XML serialization:

```
3056
              <Collection
3057
                  resourceURI="http://schemas.dmtf.org/cimi/1/MachineVolumeCollection"
3058
                  xmlns="http://schemas.dmtf.org/cimi/1">
3059
                <id> xs:anyURI </id>
3060
                <count> xs:integer </count>
3061
                <MachineVolume>
3062
                  <id> xs:anyURI </id>
3063
                 <name> xs:string </name> ?
```

```
3064
                  <description> xs:string </description> ?
3065
                 <created> xs:dateTime </created> ?
3066
                 <updated> xs:dateTime </updated> ?
3067
                 property key="xs:string"> xs:string  *
3068
                 <initialLocation> xs:string </initialLocation> ?
3069
                 <volume href="xs:anyURI"/>
3070
                 <operation rel="edit" href="xs:anyURI"/> ?
3071
                 <operation rel="delete" href="xs:anyURI"/> ?
3072
                  <xs:any>*
3073
                </MachineVolume> *
3074
                <operation rel="add" href="xs:anyURI"/> ?
3075
                <xs:any>*
3076
              </Collection>
```

5.14.1.1.3 MachineNetworkInterfaceCollection Resource

3077

3078

3079

The Resource type for each item of this Collection is "MachineNetworkInterface", defined in Table 22:

Table 22 – MachineNetworkInterface attributes

Name	MachineNetworkInterface		
Type URI	http://schemas.dmtf.org/cimi/1/MachineNetworkInterface		
Attribute	Туре	Description	
addresses	collection [Machine Network Interface Address]	A reference to the list of references to the Addresses for this network interface. Note: the MachineNetworkInterfaceAddress Resource type represents an association between the MachineNetworkInterface and an Address. It is defined in clause 5.14.1.1.4. Constraints: Provider: support mandatory; mutable Consumer: support mandatory; read-only	
network	ref	A reference to a Network for this network interface. Constraints: Provider: support mandatory; mutable Consumer: support mandatory; read-write	
networkPort	ref	A reference to the <code>NetworkPort</code> for this network interface. If this attribute is provided, the "network" attribute in the referenced <code>NetworkPort</code> shall have the same value as the "network" attribute in this network Interface. Constraints: Provider: support optional; mutable Consumer: support optional; read-write	
state	string	The state of the MachineNetworkInterface. Allowable values include: ACTIVE: An active interface is the primary interface, able to forward traffic. PASSIVE: A passive interface is in a standby mode ready to forward traffic if the primary interface fails. DISABLED: A disabled interface is one that is not able to forward traffic. Constraints: Provider: support mandatory; mutable Consumer: support mandatory; read-write	
macAddress	string	Address assigned by the hypervisor when a machine is created or a unique address can be manually assigned. While this attribute can be specified, in most cases it is expected to be supplied by the Provider. Specifying this value is typically only done if the Template is only used for one particular Machine. Constraints:	

Name	MachineNetworkInterface		
Type URI	http://schemas.dmtf.org/cimi/1/MachineNetworkInterface		
Attribute	Type	Description	
		Provider: support optional; mutable	
		Consumer: support optional; read-write	
mtu	integer	To set the largest supported maximum transmission unit packet size.	
		Constraints:	
		Provider: support optional; mutable	
		Consumer: support optional; read-write	

JSON serialization:

3080

```
3081
              { "resourceURI":
3082
                  "http://schemas.dmtf.org/cimi/1/MachineNetworkInterfaceCollection",
3083
                "id": string,
3084
                "count": number,
3085
                "machineNetworkInterfaces": [
3086
                  { "resourceURI": "http://schemas.dmtf.org/cimi/1/MachineNetworkInterface",
3087
                    "id": string,
3088
                    "name": string, ?
3089
                    "description": string, ?
3090
                    "created": string, ?
3091
                    "updated": string, ?
3092
                    "properties": { string: string, + }, ?
3093
                    "addresses": { "href": string },
3094
                    "network": { "href": string },
                    "networkPort": { "href": string }, ?
3095
3096
                    "state": string, ?
3097
                    "macAddress": string, ?
3098
                    "mtu": number, ?
3099
                    "operations": [
3100
                       { "rel": "edit", "href": string }, ?
3101
                      { "rel": "delete", "href": string } ?
3102
                    1 ?
3103
                     . . .
3104
                  }, +
3105
3106
                "operations": [ { "rel": "add", "href": string } ? ]
3107
3108
```

XML serialization:

```
3113
                <id> xs:anyURI </id>
3114
                <count> xs:integer </count>
3115
                <MachineNetworkInterface>
                  <id> xs:anyURI </id>
3116
3117
                  <name> xs:string </name> ?
3118
                  <description> xs:string </description> ?
3119
                  <created> xs:dateTime </created> ?
3120
                  <updated> xs:dateTime </updated> ?
3121
                  property key="xs:string"> xs:string  *
3122
                  <addresses href="xs:anyURI"/>
3123
                  <network href="xs:anyURI"/>
3124
                  <networkPort href="xs:anyURI"/> ?
3125
                  <state> xs:string </state> ?
3126
                  <macAddress> xs:string </macAddress> ?
3127
                  <mtu> xs:integer </mtu> ?
3128
                  <operation rel="edit" href="xs:anyURI"/> ?
3129
                  <operation rel="delete" href="xs:anyURI"/> ?
3130
                  <xs:any>*
3131
                </MachineNetworkInterface> *
3132
                <operation rel="add" href="xs:anyURI"/> ?
3133
                <xs:any>*
3134
              </Collection>
```

5.14.1.1.4 MachineNetworkInterfaceAddressCollection Resource

3136 The Resource type for each item of this Collection is "MachineNetworkInterfaceAddress", 3137 defined in Table 23:

Table 23 - MachineNetworkInterfaceAddress attributes

Name	MachineNetworkInterfaceAddress			
Type URI	http://sch	http://schemas.dmtf.org/cimi/1/MachineNetworkInterfaceAddress		
Attribute	Type	Description		
address	ref	Reference to an Address Resource.		
		Constraints:		
		Provider: support mandatory; mutable		
		Consumer: support mandatory; read-only		

JSON serialization:

3135

3138

```
3147
                     "id": string,
3148
                     "name": string, ?
3149
                     "description": string, ?
3150
                     "created": string, ?
3151
                     "updated": string, ?
3152
                     "properties": { string: string, + }, ?
3153
                     "address": { "href": string },
3154
                     "operations": [
3155
                       { "rel": "edit", "href": string }, ?
3156
                      { "rel": "delete", "href": string } ?
3157
                    ] ?
3158
3159
                  }, +
3160
                ], ?
3161
                "operations": [ { "rel": "add", "href": string } ? ]
3162
3163
```

XML serialization:

```
3165
              <Collection
3166
              resourceURI="http://schemas.dmtf.org/cimi/1/MachineNetworkInterfaceAddressColle
3167
3168
                 xmlns="http://schemas.dmtf.org/cimi/1">
3169
                <id> xs:anyURI </id>
3170
                <count> xs:integer </count>
3171
                <MachineNetworkInterfaceAddress>
3172
                  <id> xs:anyURI </id>
3173
                  <name> xs:string </name> ?
3174
                  <description> xs:string </description> ?
3175
                  <created> xs:dateTime </created> ?
3176
                  <updated> xs:dateTime </updated> ?
3177
                  property key="xs:string"> xs:string  *
3178
                  <address href="xs:anyURI"/>
3179
                  <operation rel="edit" href="xs:anyURI"/> ?
3180
                  <operation rel="delete" href="xs:anyURI"/> ?
3181
                  <xs:any>*
3182
                </MachineNetworkInterfaceAddress> *
3183
                <operation rel="add" href="xs:anyURI"/> ?
3184
                <xs:anv>*
3185
              </Collection>
```

5.14.1.1.5 MachineSnapshotCollection Resource

The Resource type for each item of this Collection is "MachineSnapshot", defined in Table 24:

3188

3189

3186

3187

Table 24 - MachineSnapshot attributes

Name	MachineSnapshot	
Type URI	http://schemas.dmtf.org/cimi/1/MachineSnapshot	
Attribute	Type	Description
snapshot	ref	Reference to a SNAPSHOT Machine Image Resource.
		Constraints:
		Provider: support mandatory; mutable
		Consumer: support mandatory; read-only

JSON serialization:

```
3190
              {-"resourceURI": "http://schemas.dmtf.org/cimi/1/MachineSnapshotCollection",
3191
                "id": string,
3192
                "count": number,
3193
                "machineSnapshots": [
3194
                  { "resourceURI": "http://schemas.dmtf.org/cimi/1/MachineSnapshot",
3195
                     "id": string,
3196
                    "name": string, ?
3197
                    "description": string, ?
3198
                    "created": string, ?
3199
                    "updated": string, ?
3200
                    "properties": { string: string, + }, ?
3201
                    "snapshot": { "href": string },
3202
                     "operations": [
                      { "rel": "edit", "href": string }, ?
3203
3204
                      { "rel": "delete", "href": string } ?
3205
                    ] ?
3206
3207
                  }, +
3208
                ] ?
3209
3210
```

XML serialization:

```
3212
              <Collection
3213
              resourceURI="http://schemas.dmtf.org/cimi/1/MachineSnapshotCollection"
3214
                  xmlns="http://schemas.dmtf.org/cimi/1">
3215
                <id> xs:anyURI </id>
3216
                <count> xs:integer </count>
3217
                <MachineSnapshot>
3218
                  <id> xs:anyURI </id>
3219
                  <name> xs:string </name> ?
```

```
3220
                  <description> xs:string </description> ?
3221
                  <created> xs:dateTime </created> ?
3222
                  <updated> xs:dateTime </updated> ?
3223
                  property key="xs:string"> xs:string  *
3224
                  <snapshot href="xs:anyURI"/>
3225
                  <operation rel="edit" href="xs:anyURI"/> ?
3226
                  <operation rel="delete" href="xs:anyURI"/> ?
3227
                  <xs:anv>*
3228
                </MachineSnapshot> *
3229
                <xs:anv>*
3230
              </Collection>
```

NOTE Previous versions of this specification included an "add" operation on this Resource. It is now deprecated in favor of creating a new MachineImage with the imageLocation attribute pointing to the Machine to be taken a snapshot from.

5.14.1.1.6 MachineMeterCollection Resource

The Resource type for each item of this Collection is "Meter" as defined in clause 5.17.3.

JSON serialization:

3231

3232

3233

3234

3235

3236

3249

```
3237
              { "resourceURI": "http://schemas.dmtf.org/cimi/1/MachineMeterCollection",
3238
                 "id": string,
3239
                "count": number,
3240
                "meters": [
3241
                   { "resourceURI": "http://schemas.dmtf.org/cimi/1/Meter",
3242
                     "id": string,
3243
                     ... remaining Meter attributes ...
3244
                  }, +
3245
                1, ?
3246
                 "operations": [ { "rel": "add", "href": string } ? ]
3247
3248
```

XML serialization:

```
3250
              <Collection
3251
                  resourceURI="http://schemas.dmtf.org/cimi/1/MachineMeterCollection"
3252
                  xmlns="http://schemas.dmtf.org/cimi/1">
3253
                <id> xs:anyURI </id>
3254
                <count> xs:integer </count>
3255
                <Meter>
3256
                  <id> xs:anyURI </id>
3257
                  ... remaining Meter attributes ...
3258
                </Meter> *
```

3262 **5.14.1.2 Operations**

- This Resource supports the Read, Update, and Delete operations. Create is supported through the MachineCollection Resource.
- 3265 The following custom operations are also defined:
- 3266 **start**
- 3267 /link@rel: http://schemas.dmtf.org/cimi/1/action/start
- 3268 This operation shall start a Machine.
- 3269 Input parameters: None.
- 3270 Output parameters: None.
- 3271 During the processing of this operation, the Machine shall be in the "STARTING" state.
- 3272 Upon successful completion of this operation, the Machine shall be in the "STARTED" state.
- 3273 If a Machine is in the "STOPPED" state, starting it shall be the virtual equivalent of powering on a
- physical machine. There is no restored CPU or Memory state, so the guest OS typically performs boot or
- 3275 installation tasks.
- 3276 If the Machine was in the "SUSPENDED" or "PAUSED" state, starting it shall have the effect of
- 3277 resuming it.
- 3278 HTTP protocol
- 3279 To start a Machine, a POST is sent to the "http://schemas.dmtf.org/cimi/1/action/start" URI of the
- 3280 Machine where the HTTP request body shall be as described below.
- 3281 **JSON media type:** application/json
- 3282 JSON serialization:

- 3288 XML media type: application/xml
- 3289 XML serialization

3295 Upon successful processing of the request, the HTTP response body may be empty.

3296 **stop**

3298

3299

3300

3301

3302

3303

3304

3305

3297 /link@rel: http://schemas.dmtf.org/cimi/1/action/stop

This operation shall stop a Machine.

Input parameters:

1) "force" - type: boolean - optional
A flag to indicate whether the Provider shall simulate a power off condition (force=true) or shall
simulate a shutdown operation that allows applications to save their state and the file system to
be made consistent (force=false). Inclusion of this parameter by Consumers is optional and if
not specified, the Provider may choose either mechanism. Providers are encouraged to
advertise this choice by the way of the MachineStopForceDefault capability.

3306 Output parameters: None.

- 3307 During the processing of this operation, the Machine shall be in the "STOPPING" state.
- Upon successful completion of this operation, the Machine shall be in the "STOPPED" state. Stopping a Machine with force=true shall be the virtual equivalent of powering off a physical machine. There is no saved CPU or Memory state. Stopping a Machine with force=false shall result in a machine with consistent file systems.
- A Consumer may reissue a stop operation if the state is STOPPING, perhaps with force=true, but Providers shall not issue a force=true stop operation on their own.

3314 HTTP protocol

- To stop a Machine, a POST is sent to the "http://schemas.dmtf.org/cimi/1/action/stop" URI of the Machine where the HTTP request body shall be as described below.
- 3317 **JSON media type:** application/json
- 3318 JSON serialization:

XML media type: application/xml

XML serialization

3333 Upon successful processing of the request, the HTTP response body may be empty.

3334 restart

3340

3341

3342 3343

3344

3345

3352

3355

3363

3364

3371

3335 /link@rel: http://schemas.dmtf.org/cimi/1/action/restart

This operation shall restart a Machine. If the Machine is in the "STARTED" state, this operation shall have the effect of executing the "stop" and then "start" operations. If the Machine is in the "STOPPED" state, this operation shall have the effect of executing the "start" operation.

3339 Input parameters:

1) "force" - type: boolean - optional
A flag to indicate whether the Provider shall simulate a power off condition (force=true) or shall simulate a shutdown operation that allows applications to save their state and the file system to be made consistent (force=false). Inclusion of this parameter by Consumers is optional and if not specified, the Provider may choose either mechanism. Providers are encouraged to advertise this choice by the way of the MachineStopForceDefault capability.

3346 Output parameters: None.

- During the processing of this operation, the Machine shall be in the "STOPPING" and/or "STARTING" states, as appropriate depending on its initial state.
- Upon successful completion of this operation, the Machine shall be in the "STARTED" state. Restarting a Machine shall be the virtual equivalent of powering off, and then powering on a physical machine.
- 3351 There is no restored CPU or Memory state, so the guest OS typically performs boot or installation tasks.

HTTP protocol

To restart a Machine, a POST is sent to the "http://schemas.dmtf.org/cimi/1/action/restart" URI of the Machine where the HTTP request body shall be as described below.

JSON media type: application/json

3356 JSON serialization:

XML media type: application/xml

XML serialization

Upon successful processing of the request, the HTTP response body may be empty.

- 3372 **pause**
- 3373 /link@rel: http://schemas.dmtf.org/cimi/1/action/pause
- 3374 This operation shall pause a Machine.
- 3375 Input parameters: None.
- 3376 Output parameters: None.
- 3377 During the processing of this operation, the Machine shall be in the "PAUSING" state.
- 3378 Upon successful completion of this operation, the Machine shall be in the "PAUSED" state. Pausing a
- 3379 Machine shall keep the Machine and its resources instantiated, but the Machine shall not be
- 3380 available to perform any tasks. The current state of the CPU and Memory shall be retained in volatile
- 3381 memory.
- 3382 HTTP protocol
- To pause a Machine, a POST is sent to the "http://schemas.dmtf.org/cimi/1/action.pause" URI of the
- 3384 Machine where the HTTP request body shall be as described below.
- 3385 **JSON media type:** application/json
- 3386 JSON serialization:

- XML media type: application/xml
- 3393 XML serialization

- 3399 Upon successful processing of the request, the HTTP response body may be empty.
- 3400 suspend
- 3401 /link@rel: http://schemas.dmtf.org/cimi/1/action/suspend
- 3402 This operation shall suspend a Machine.
- 3403 Input parameters: None.
- 3404 Output parameters: None.
- 3405 During the processing of this operation, the Machine shall be in the "SUSPENDING" state.

- 3406 Upon successful completion of this operation, the Machine shall be in the "SUSPENDED" state.
- 3407 Suspending a Machine shall keep the Machine and its resources instantiated, but the Machine shall
- 3408 not be available to perform any tasks. The current state of the CPU and Memory shall be retained in
- 3409 non-volatile memory.
- 3410 HTTP protocol
- 3411 To suspend a Machine, a POST is sent to the "http://schemas.dmtf.org/cimi/1/action/suspend" URI of
- 3412 the Machine where the HTTP request body shall be as described below.
- 3413 **JSON media type:** application/json
- 3414 JSON serialization:

```
3415
{ "resourceURI": "http://schemas.dmtf.org/cimi/1/Action",
3416
    "action": "http://schemas.dmtf.org/cimi/1/action/suspend",
3417
    "properties": { string: string, + } ?
3418
    ...
3419
}
```

- 3420 XML media type: application/xml
- 3421 XML serialization

- 3427 Upon successful processing of the request, the HTTP response body may be empty.
- 3428 capture
- 3429 /link@rel: http://schemas.dmtf.org/cimi/1/action/capture
- 3430 This operation shall create a new Machine Image from an existing Machine. This operation is
- 3431 defined within the Machine Image Resource; see 5.14.7.1 for more details. Note that while this
- operation is performed against a Machine Image, its presence in the Machine serialization is used to
- 3433 advertise support for the operation.
- 3434 Snapshotting a Machine
- 3435 /link@rel: http://schemas.dmtf.org/cimi/1/action/snapshot
- 3436 This operation shall create a new SNAPSHOT Machine Image from an existing Machine. This
- 3437 operation is defined within the Machine Image Resource; see 5.14.7.1 for more details. Note that while
- 3438 this operation is performed against a Machine Image, its presence in the Machine serialization is
- 3439 used to advertise support for the operation.
- 3440 Restoring a Machine
- 3441 //ink@rel: http://schemas.dmtf.org/cimi/1/action/restore
- 3442 This operation shall restore a Machine from a previously created Machine Image.

- 3443 Input parameters:
- 3444 1) "image" type: URI mandatory 3445 A reference to the Machine Image.
- 3446 Output parameters: None.
- 3447 During the processing of this operation, the Machine shall be in the "RESTORING" state.
- Upon successful completion of this operation, the Machine shall be in the same state as the state specified in the Machine Image, if specified. See 5.14.2.1 for more details.
- Note that Providers can indicate support for restoring from non-SNAPSHOT MachineImages by the
- 3451 way of the Machine "RestoreFromImage" capability. If the RestoreFromImage capability is not supported,
- 3452 and the restore operation is supported, then the restore operation can only restore from a SNAPSHOT
- 3453 MachineImage.

3454 HTTP protocol

- To restore a Machine, a POST is sent to the "http://schemas.dmtf.org/cimi/1/action/restore" URI of the Machine where the HTTP request body shall be as described below.
- 3457 **JSON media type:** application/json
- 3458 JSON serialization:

- XML media type: application/xml
- 3466 XML serialization

3465

3473

- Where the "image" URI is a reference to the Machine Image to be used.
- 3474 Upon successful processing of the request, the HTTP response body may be empty.
 - 5.14.2 MachineCollection
- 3476 A MachineCollection Resource represents the Collection of Machine Resources within a
- Provider and follows the Collection pattern defined in clause 5.5.12. This Resource shall be serialized as
- 3478 follows:

JSON serialization:

3479

3492

3504

3505

3506

3507

3508

3509

3510

3511

3512

3513

```
3480
              { "resourceURI": "http://schemas.dmtf.org/cimi/1/MachineCollection",
3481
                 "id": string,
3482
                "count": number,
3483
                "machines": [
3484
                   { "resourceURI": "http://schemas.dmtf.org/cimi/1/Machine",
3485
                     "id": string,
3486
                     ... remaining Machine attributes ...
3487
                  }, +
3488
                ], ?
3489
                 "operations": [ { "rel": "add", "href": string } ? ]
3490
3491
```

XML serialization:

```
3493
              <Collection resourceURI="http://schemas.dmtf.org/cimi/1/MachineCollection"
3494
                  xmlns="http://schemas.dmtf.org/cimi/1">
3495
                <id> xs:anyURI </id>
3496
                <count> xs:integer </count>
3497
                <Machine>
3498
                  <id> xs:anyURI </id>
3499
                   ... remaining Machine attributes ...
3500
                </Machine> *
3501
                <operation rel="add" href="xs:anyURI"/> ?
3502
                <xs:anv>*
3503
              </Collection>
```

5.14.2.1 Operations

NOTE The "add" operation requires that a MachineTemplate be used (see 4.2.1.1).

Within the NetworkInterface portion of the MachineTemplate, there may be a reference to an Address Resource. If one is not provided, the Provider shall create one on the Consumer's behalf. In these cases, and unless some action is taken to change this behavior, the Address is bound to the new Machine that is created and shall be deleted by the Provider if the Machine is deleted. Additionally, if these Provider-created Address Resources are disassociated from the Machine, the Provider shall delete them. If the Consumer does provide an Address Resource, the Address shall not be deleted if the Machine is deleted and it is then up to the Consumer to delete the Address through some other mechanism.

Upon successful processing of the "add" operation, unless otherwise specified by the way of the
MachineTemplate "initialState" attribute, the state of the new Machine shall be the value of the
DefaultInitialState capability, if defined. If no DefaultInitialState capability is defined, the default value shall
be "STOPPED." The semantics of "initialState" shall be equivalent to the Provider issuing the appropriate
actions against the new Machine to move it into that state. Note that this controls the actions of the
hypervisor and the state of the resources within the Machine (e.g., the operating system) are also

- influenced by the data within the MachineImage used to create the new Machine. For example, if a new Machine's initialState is "STARTED" and a SNAPSHOT MachineImage was used to create the new Machine, the Machine would not be "booted" but rather resume executing from the saved state in the MachineImage.
- If a Provider is unable to change the state of the new Machine to the appropriate "initialState" (either as specified by the MachineTemplate or as implied by the previous stated rules), the Machine creation
- 3526 shall fail.

3531

3534

- 3527 If a Provider is unable to create the new Machine due to invalid or inconsistent credentials in the
- 3528 MachineTemplate, the Machine creation process shall fail. If any credentials are included in the
- 3529 MachineTemplate, they shall be part of the new Machine regardless of the type of
- 3530 MachineImage used.

5.14.3 MachineTemplate

- ${\tt 3532} \qquad {\tt A\, Machine Template} \ \textbf{represents the set of metadata and instructions used in the creation of a}$
- 3533 Machine. Table 25 describes the MachineTemplate attributes.

Table 25 – MachineTemplate attributes

Name	MachineTem	nplate
Type URI	http://schema	as.dmtf.org/cimi/1/MachineTemplate
Attribute	Type	Description
initialState	string	The initial state of the new Machine.
		Possible values include the non-transient states as specified by the
		Machine "state" attribute (e.g., STARTED, STOPPED) and are
		determined by the actions supported by the Provider. Providers should
		advertise the list of available values through the Machine's "initialStates"
		capability.
		Constraints:
		Provider: support optional; mutable
0 #		Consumer: support optional; read-write
machineConfig	ref	A reference to the MachineConfiguration that is used to create a
		Machine from this MachineTemplate.
		Note that the attributes of the MachineConfiguration may be
		specified rather than a reference to an existing
		MachineConfiguration Resource.
		Constraints:
		Provider: support optional; mutable
		Consumer: support optional; read-write
machinelmage	ref	A reference to the Machine Image that is used to create a Machine
		from this MachineTemplate.
		Constraints:
		Provider: support optional; mutable
1 2 1		Consumer: support optional; read-write
credential	ref	A reference to the Credential that is used to create the initial login
		credentials for the new Machine.
		Note that the attributes of the Credential may be specified rather than a
		reference to an existing Credential Resource.
		Constraints:
		Provider: support optional; mutable
1		Consumer: support optional; read-write

DSI	D^{\prime}	าว	a	2
பப	тι	JZ	u	J

Name	MachineTemplat	MachineTemplate			
Type URI	http://schemas.d	mtf.org/cimi/1/Mad	chineTen	nplate	
Attribute	Туре	Description			
volumes	volume[]	potentially de connected to	scribing the Mac	ch containing a reference to an existing Volume and aspects of the way that the given Volume is to be hine during its creation from this e. Each volume structure has the following attributes:	
		Name	volume)	
		Attribute	Type	Description	
		initialLoca tion	string	An Operating System-specific location (path) in its namespace where the Volume appears. Support of this attribute indicates that the Provider allows for Consumers to choose where the Volume appears. Constraints: Provider: support optional; mutable Consumer: support optional; read-write	
			pport opt	Reference to the Volume that is connected. Constraints: Provider: support mandatory; mutable Consumer: support mandatory; read-write ional; mutable ptional; read-write	

Name	MachineTemplate			
Type URI	http://schemas.dmtf	.org/cimi/1/MachineTe	emplate	
Attribute	Туре	Description		
volumeTemplates	volumeTemplate[]	A list of structures, of from which a Volum from this Machine aspects of the way is created Machine. If the Machine is considered from these without the need for volumeTemplates a VolumeTemplat attribute of a System a MachineTempl that multiple, distinct	me is cre Templa n which of created a Template these Vo ttribute of e reference mTemp a te cor t Volum	taining a reference to a <code>VolumeTemplate</code> sated and connected to the <code>Machine</code> resulting ate. Each structure can potentially also include each created <code>Volume</code> is connected to the as part of a <code>System</code> creation, the <code>Volumes</code> as are considered as part of that <code>System</code> columeTemplates to also be listed in the finite relevant <code>SystemTemplate</code> . If the same note is listed in both the volumeTemplates attribute of that and in the <code>VolumeTemplate</code> , this means the instances are created as part of the overall
		System creation. E attributes: Name		umeTemplate structure has the following eTemplate
		Attribute	Type	Description
		initialLocation	string	An Operating System-specific location (path) in its namespace where the Volume appears. Support of this attribute indicates that the Provider allows for Consumers to choose where the Volume appears. Constraints: Provider: support optional; mutable Consumer: support optional; read-write
		volumeTemplate Constraints:	ref	Reference to the VolumeTemplate that is used to create a new Volume. Note that the attributes of the VolumeTemplate may be specified rather than a reference to an existing VolumeTemplate Resource. Constraints: Provider: support mandatory; mutable Consumer: support mandatory; read-write
		Provider: support of Consumer: support		

Name	MachineTemplate			
Type URI	http://schemas.dmtf	.org/cimi/1/Mach	ineTempla	ite
Attribute	Туре	Description		
networkInterfaces	networkInterface[]	attributes defining instantiated from each networking	ing a netwo m this Mac iterface str	containing references to the Resources and ork interface to be created on a Machine chineTemplate. The Resources referenced by ucture are a Network, a NetworkPort, and a
		list of Addres		
		Name	network	
		Attribute	Туре	Description
		addresses	ref[]	A list of references to the Addresses for this network interface. Array item name: address Constraints: Provider: support mandatory; mutable Consumer: support mandatory; read-only
		network	ref	A reference to the Network for this network interface. It is expected that NetworkPorts and Networks are defined separately and prior to the Machines that connect to them. Constraints: Provider: support mandatory; mutable Consumer: support mandatory; read-write
		networkPort	ref	A reference to the NetworkPort for this network interface. Note this is a reference to a NetworkPort and not a NetworkPortTemplate. It is expected that NetworkPorts and Networks are defined separately and prior to the Machines that connect to them. If this attribute is provided, the "network" attribute in the referenced NetworkPort shall have the same value as the "network" attribute in this network Interface. Constraints: Provider: support optional; mutable Consumer: support optional; read-write
		state	string	The state of the network interface. Allowable values include: ACTIVE: An active interface is the primary interface, able to forward traffic. PASSIVE: A passive interface is in a standby mode ready to forward traffic if the primary interface fails. DISABLED: A disabled interface is one that is not able to forward traffic. Constraints: Provider: support optional; mutable Consumer: support optional; read-write
		Constraints: Provider: supp	integer	To set the largest supported packet size. Constraints: Provider: support optional; mutable Consumer: support optional; read-write
		Consumer: su		
userData	string	A Base64 enco	ded string ted by usin	whose decoded version is to be injected into ag this Template. See the discussion of injection of

Name	MachineTemplate	
Type URI	http://schemas.dmtf	.org/cimi/1/MachineTemplate
Attribute	Туре	Description
		Constraints:
		Provider: support optional; mutable
		Consumer: support optional; read-write
meterTemplates	meterTemplates[]	A list of references to MeterTemplates that shall be used to create and
		connect a set of new Meters to the new Machine.
		Note that the attributes of the MeterTemplate may be specified rather
		than a reference to an existing MeterTemplate Resource.
		Constraints:
		Provider: support optional; mutable
		Consumer: support optional; read-write
eventLogTemplate	ref	A reference to an EventLogTemplate that shall be used to create and
		connect a new EventLog to the new Machine.
		Note that the attributes of the EventLogTemplate may be specified
		rather than a reference to an existing EventLogTemplate Resource.
		Constraints:
		Provider: support optional; mutable
		Consumer: support optional; read-write

When implementing or using MachineTemplate, Providers and Consumers shall adhere to the syntax and semantics of its attributes as described in the above table, as well as in the tables describing embedded Resources or related Collections. Both Consumer and Provider shall serialize this Resource as described below. The following pseudo-schemas (see notation in 1.3) describe the serialization of the Resource in both JSON and XML:

JSON media type: application/json

JSON serialization:

3535

3536 3537

3538

3539

3540

```
3542
                "resourceURI": "http://schemas.dmtf.org/cimi/1/MachineTemplate",
3543
                "id": string,
3544
                "name": string, ?
3545
                "description": string, ?
3546
                "created": string, ?
3547
                "updated": string, ?
3548
                "properties": { string: string, + }, ?
3549
                "initialState": string, ?
3550
                "machineConfig": {
                  "href": string | ... MachineConfiguration attributes ...
3551
3552
                }, ?
3553
                "machineImage": {
3554
                  "href": string | ... MachineImage attributes ...
3555
                }, ?
3556
                "credential": {
3557
                  "href": string | ... CredentialTemplate attributes ...
3558
                }, ?
3559
                "volumes": [
3560
                  { "initialLocation": string?, "href": string }, +
```

```
3561
                ], ?
3562
                "volumeTemplates": [
3563
                  { "initialLocation": string?,
3564
                    "href": string, ?
3565
                     ... VolumeTemplate attributes ... ?
3566
                  }, +
                ], ?
3567
3568
                "networkInterfaces": [
3569
                  { "addresses": [
3570
                      {"href": string}, +
3571
                    ],
3572
                    "network": {"href": string},
3573
                    "networkPort": {"href": string}, ?
3574
                    "state": string,
3575
                    "mtu": number ?
3576
                  }, +
3577
                ], ?
3578
                "userData": string, ?
3579
                "meterTemplates": [
3580
                  { "href": string, ?
3581
                    ... MeterTemplate attributes ... ?
3582
                  }, *
3583
                ], ?
3584
                "eventLogTemplate": {
3585
                  "href": string, ?
3586
                  ... EventLogTemplate attributes ... ?
3587
                }, ?
3588
                "operations": [
3589
                  { "rel": "edit", "href": string }, ?
3590
                  { "rel": "delete", "href": string } ?
3591
                ] ?
3592
3593
```

XML media type: application/xml

XML serialization:

3594

```
3600
                <created> xs:dateTime </created> ?
3601
                <updated> xs:dateTime </updated> ?
3602
                property key="xs:string"> xs:string  *
3603
                <initialState> xs:string </initialState> ?
3604
                <machineConfig href="xs:anyURI"?>
3605
                  ... MachineConfiguration attributes ... ?
3606
                </machineConfig> ?
3607
                <machineImage href="xs:anyURI"?>
3608
                  ... MachineImage attributes ... ?
3609
                </machineImage> ?
3610
                <credential href="xs:anyURI"?>
3611
                  ... Credential Template attributes ... ?
3612
                </credential> ?
3613
                <volume initialLocation="xs:string"? href="xs:anyURI" /> *
3614
                <volumeTemplate initialLocation="xs:string"? href="xs:anyURI"? >
3615
                  ... VolumeTemplate attributes ... ?
3616
                </volumeTemplate> *
3617
                <networkInterface>
3618
                  <address href="xs:anyURI"/> *
3619
                  <network href="xs:anyURI"/>
3620
                  <networkPort href="xs:anyURI"/> ?
3621
                  <state> xs:string </state>
3622
                  <mtu> xs:integer </mtu> ?
3623
                </networkInterface> *
3624
                <userData> xs:string </userData> ?
3625
                <meterTemplate href="xs:anyURI"? >
3626
                  ... MeterTemplate attributes ... ?
3627
                </meterTemplate> *
3628
                <eventLogTemplate href="xs:anyURI"? >
3629
                  ... EventLogTemplate attributes ... ?
3630
                </eventLogTemplate> ?
3631
                <operation rel="edit" href="xs:anyURI"/> ?
3632
                <operation rel="delete" href="xs:anyURI"/> ?
3633
                <xs:any>*
3634
              </MachineTemplate>
```

Injection of user-defined data

3635

3636

3637

3638

3639

To simplify the customization of individual Machines, it is possible to pass arbitrary data into the new Machine by using the userData parameter. The value of this parameter shall be the Base64-encoded payload. The Provider shall arrange for this data to be available from inside the Machine by using one of the following three methods:

- Metadata server. The data can be retrieved from within the instance by using an HTTP GET request to http://169.254.169.254/cimi/latest/user-data.
 - 2. Disk: The Machine has access to a Disk with an ISO 9660 file system on it. The data can be found in a file at <location>/cimi/user-data.
 - 3. Image modification: The Provider modifies the root file system of the machine image just before launching the Machine. In UNIX-like operating systems, the data can be found in the file /var/lib/cimi/user-data.

It is strongly recommended that Providers implement a metadata server, or, failing that, injection by the way of <code>Disk</code>, as image modification is brittle and may not work for every operating system in use. The Provider shall indicate which of these three methods is supported with the <code>Machine</code> 'UserData' capability in the <code>ResourceMetadata</code> for <code>Machines</code>. The value for this feature shall be one of metadata, disk, or imgmod, corresponding to the three methods listed above.

The Provider shall preserve this data across restarts of the Machine. The data is the Base64-decoded version of the data that was passed into the MachineCreate request.

5.14.3.1 Operations

3642

3643

3644

3645 3646

3647

3648

3649 3650

3651

3654

3657

3658

3659

3660

3661

3674

This Resource supports the Read, Update, and Delete operations. Create is supported through the MachineTemplateCollection Resource.

5.14.4 MachineTemplateCollection Resource

A MachineTemplateCollection Resource represents the Collection of MachineTemplate Resources within a Provider and follows the Collection pattern defined in clause 5.5.12. This Resource shall be serialized as follows:

JSON serialization:

```
3662
              { "resourceURI": "http://schemas.dmtf.org/cimi/1/MachineTemplateCollection",
3663
                 "id": string,
3664
                "count": number,
3665
                "machineTemplates": [
3666
                   { "resourceURI": "http://schemas.dmtf.org/cimi/1/MachineTemplate",
3667
                     "id": string,
3668
                     ... remaining MachineTemplate attributes ...
3669
                  }, +
3670
3671
                "operations": [ { "rel": "add", "href": string } ? ]
3672
3673
```

XML serialization:

5.14.4.1 Operations

This Resource supports the Read and Update operations. Creation of new MachineTemplate
Resources is supported by the way of a POST to the "add" operation's URI as described in clause
4.2.1.1.

5.14.5 MachineConfiguration Resource

The MachineConfiguration Resource represents the set of configuration values that define the (virtual) hardware resources of a to-be-realized Machine Instance. MachineConfigurations are created by Providers and may, at the Providers discretion, be created by Consumers.

Table 26 describes the MachineConfiguration attributes.

3696

3695

3687

Table 26 - MachineConfiguration attributes

Name	Machine	Configuration				
Type URI	http://sch	nemas.dmtf.org/cin	ni/1/Machi	neConfiguration		
Attribute	Туре	Description	Description			
cpu	integer	The amount of C	The amount of CPU that a Machine realized from this configuration has.			
		Constraints:				
			Provider: support optional; mutable			
		Consumer: sup				
memory	integer		RAM, in kil	bibytes, that a Machine realized from this configuration has.		
		Constraints:				
		Provider: suppo				
		•		datory; read-write		
disks	disk[]			ontaining the attributes defining the disks to be created for the		
				th this MachineConfiguration Resource. The disks are local		
		storage to the M				
				ne following sub-attributes:		
		Name	disk			
		Attribute	Туре	Description		
		capacity	integer	The initial capacity, in kilobytes, of the disk described by this		
				attribute.		
				Constraints: Provider: support mandatory; mutable		
				Consumer: support mandatory; read-write		
		format	string	The format/type of this disk (e.g., ext4, NTFS).		
		lioiniat	Sumg	Constraints:		
				Provider: support mandatory; mutable		
				Consumer: support mandatory; read-write		
		initialLocation	string	An Operating System-specific location (path) in its		
				namespace where this Disk first appears. After creation of a		
				Machine, Consumers may change the location of this		
				Disk.		
				Constraints:		
				Provider: support optional; mutable		

Name	Machine	Configuration		
Type URI	http://sch	nemas.dmtf.org/cimi/1/MachineConfiguration		
Attribute	Туре	Description		
		Consumer: support optional; read-write		
		Constraints:		
		Provider: support optional; mutable		
		Consumer: support optional; read-write		
cpuArch	string	Indicates the CPU architecture that is supported by Machines created by using this configuration.		
		Allowable values include: 68000, Alpha, ARM, Itanium, MIPS, PA_RISC, POWER,		
		PowerPC, x86, x86_64, z/Architecture, SPARC. Providers may define additional values.		
		Constraints:		
		Provider: support optional; mutable		
		Consumer: support optional; read-write		
cpuSpeed	integer	The approximate CPU speed of this Machine in megahertz.		
		Constraints:		
		Provider: support optional; mutable		
		Consumer: support optional; read-write		

NOTE The disk attributes "format" does not appear on Machine Resources because after the Machine is created, the user of the Machine is able modify this attribute of a disk, possibly without the Provider's knowledge. Therefore these attributes might not be an aspect of the Machine that the Provider can reliably manage.

JSON media type: application/json

JSON serialization:

3697

3698

3699

3700

```
3702
              { "resourceURI": "http://schemas.dmtf.org/cimi/1/MachineConfiguration",
3703
                "id": string,
3704
                "name": string, ?
3705
                "description": string, ?
3706
                "created": string, ?
3707
                "updated": string, ?
3708
                "properties": { string: string, + }, ?
3709
                "cpu": number,
3710
                "memory": number,
3711
                "disks" : [
3712
                  { "capacity": number,
3713
                    "format": string,
3714
                    "initialLocation": string?
3715
                  }, +
3716
                ], ?
3717
                "cpuArch": string, ?
3718
                "cpuSpeed": number, ?
3719
                "operations": [
3720
                  { "rel": "edit", "href": string }, ?
3721
                  { "rel": "delete", "href": string } ?
3722
                ] ?
3723
3724
```

3725 XML media type: application/xml

XML serialization:

3726

3747

3750

3754

```
3727
             <MachineConfiguration xmlns="http://schemas.dmtf.org/cimi/1">
               <id> xs:anyURI </id>
3728
3729
               <name> xs:string </name> ?
3730
               <description> xs:string </description> ?
3731
               <created> xs:dateTime </created> ?
3732
               <updated> xs:dateTime </updated> ?
3733
               3734
               <cpu> xs:integer </cpu>
3735
               <memory> xs:integer </memory>
3736
               <disk>
3737
                 <capacity> xs:integer </capacity>
3738
                 <format> xs:string </format>
3739
                 <initialLocation> xs:string </initialLocation> ?
3740
               </disk> *
3741
               <cpuArch> xs:string </cpuArch> ?
3742
               <cpuSpeed> xs:integer </cpuSpeed> ?
3743
               <operation rel="edit" href="xs:anyURI"/> ?
3744
               <operation rel="delete" href="xs:anyURI"/> ?
3745
               <xs:any>*
3746
             </MachineConfiguration>
```

5.14.5.1 Operations

This Resource supports the Read, Update, and Delete operations. Create is supported through the MachineConfigurationCollection Resource.

5.14.6 MachineConfigurationCollection Resource

3751 A MachineConfigurationCollection Resource represents the Collection of
3752 MachineConfiguration Resources within a Provider and follows the Collection pattern defined in
3753 clause 5.5.12. This Resource shall be serialized as follows:

JSON serialization:

```
3755
              { "resourceURI":
3756
                   "http://schemas.dmtf.org/cimi/1/MachineConfigurationCollection",
3757
                "id": string,
3758
                "count": number,
3759
                "machineConfigurations": [
                   { "resourceURI": "http://schemas.dmtf.org/cimi/1/MachineConfiguration",
3760
3761
                     "id": string,
3762
                     ... remaining MachineConfiguration attributes ...
3763
                   }, +
```

XML serialization:

3768

3781

3785

3786 3787

3788

3789

3790 3791

3792

3793 3794

3795

```
3769
              <Collection
                  resourceURI="http://schemas.dmtf.org/cimi/1/MachineConfigurationCollection"
3770
3771
                  xmlns="http://schemas.dmtf.org/cimi/1">
3772
                <id> xs:anyURI </id>
3773
                <count> xs:integer </count>
3774
                <MachineConfiguration>
3775
                  <id> xs:anyURI </id>
3776
                   ... remaining MachineConfiguration attributes ...
3777
                </MachineConfiguration> *
3778
                <operation rel="add" href="xs:anyURI"/> ?
3779
                <xs:any>*
3780
              </Collection>
```

5.14.6.1 Operations

This Resource supports the Read and Update operations. Creation of new MachineConfiguration
Resources is supported by the way of a POST to the "add" operation's URI as described in clause
4.2.1.1.

5.14.7 Machinelmage Resource

This Resource represents the information necessary for hardware virtualized Resources to create a Machine Instance; it contains configuration data such as startup instructions, including possible combinations of the following items, depending on the "type" of MachineImage created:

- the software image (i.e., a copy of an installed Machine),that is to be instantiated on the disk and other virtual resources. The image can be a snapshot that consists of disk images plus memory and other resource state information.
- installation software, which, when executed on the hardware (virtual) resources, builds the machine instance
- both a disk image and a set of software and parameters to install new components not included in the original disk image
- 3796 Table 27 describes the Machine Image attributes.

3797 Table 27 – Machinelmage attributes

Name	Machine	Machinelmage			
Type URI	http://sch	http://schemas.dmtf.org/cimi/1/MachineImage			
Attribute	Туре	Type Description			
state	string	The operational state of the Machine Image.			
		Allowable values include:			
		CREATING: The Machine Image is in the process of being created.			
		AVAILABLE: The Machine Image is available and ready for use. Unless otherwise			

DSP0263 Cloud Infrastructure Management Interface (CIMI) Model and RESTful HTTP-based Protocol

Name	Machine	Machinelmage		
Type URI	http://scl	hemas.dmtf.org/cimi/1/Machinelmage		
Attribute	Туре	Description		
		specified, the Machinelmage shall initially be in this state after successful creation. DELETING: The Machinelmage is in the process of being deleted.		
		ERROR: The Provider has detected an error in the MachineImage. The operations that result in transitions to the above defined states are defined in clause 5.14.7.1 Constraints:		
		Provider: support mandatory; mutable		
		Consumer: support mandatory; read-only		

Name	Machine	elmage
Type URI	http://scl	hemas.dmtf.org/cimi/1/Machinelmage
Attribute	Type	Description
type	string	The type of MachineImage that is represented by this Resource. This specification defines the following values: IMAGE: This type represents the persisted data of a stopped Machine. Unlike "snapshots", it does not contain any runtime information. If this value is used, the "relatedImage" attribute shall not be present. SNAPSHOT: This type represents the persisted data of a Machine. If the Machine was not in a stopped state if this Image was created, it also contains runtime information. If this value is used, the "relatedImage" attribute shall reference the most recently created (or reverted to) snapshot Image for that Machine, which allows for easy discovery of the "previous" snapshot. The "relatedImage" attribute shall not be set by Consumers. PARTIAL_SNAPSHOT: This type follows the same semantics as the "SNAPSHOT" MachineImage except that it contains just the changes (deltas) made to the Machine based on the referenced "relatedImage" MachineImage rather than a complete representation of the Machine. If a MachineImage is deleted, the following semantics shall apply: • Any "SNAPSHOT" MachineImages that have a "relatedImage" value that references the deleted MachineImage shall have that value changed to the "relatedImage" attribute of the delete MachineImage.
		Any "PARTIAL_SNAPSHOT" MachineImages that have a "relatedImage" value that references the deleted MachineImage shall also be deleted. This detail applies recursively to any subsequent "PARTIAL_SNAPSHOT" MachineImages as well. Constraints: Provider: support mandatory; immutable Consumer: support mandatory; read-only
imageLocation	URI	A reference to the location of the binary data that makes up this image. Constraints: Provider: support mandatory; mutable Consumer: support mandatory; read-write
relatedImage	ref	A reference to another Machinelmage Resource that is related to this one. The specific meaning of this value varies depending on the type of MachineImage. Constraints: Provider: support optional; mutable Consumer: support optional; read-only

3798 The following pseudo-schemas describe the serialization of the Resource in both JSON and XML:

JSON media type: application/json

JSON serialization:

3799

3800

3818

3819

```
3801
              { "resourceURI": "http://schemas.dmtf.org/cimi/1/MachineImage",
3802
                "id": string,
3803
                "name": string, ?
3804
                "description": string, ?
3805
                "created": string, ?
3806
                "updated": string, ?
3807
                "properties": { string: string, + }, ?
3808
                "state": string,
3809
                "type": string,
3810
                "imageLocation": string,
3811
                "relatedImage": { "href": string }, ?
3812
                "operations": [
3813
                   { "rel": "edit", "href": string }, ?
3814
                   { "rel": "delete", "href": string } ?
3815
                ] ?
3816
3817
```

XML media type: application/xml

XML serialization:

```
3820
              <MachineImage xmlns="http://schemas.dmtf.org/cimi/1">
3821
                <id> xs:anyURI </id>
3822
                <name> xs:string </name> ?
3823
                <description> xs:string </description> ?
3824
                <created> xs:dateTime </created> ?
3825
                <updated> xs:dateTime </updated> ?
3826
                property key="xs:string"> xs:string  *
3827
                <state> xs:string </state>
3828
                <type> xs:string </type>
3829
                <imageLocation> xs:anyURI </imageLocation>
3830
                <relatedImage href="xs:anyURI"/> ?
3831
                <operation rel="edit" href="xs:anyURI"/> ?
3832
                <operation rel="delete" href="xs:anyURI"/> ?
3833
                <xs:any>*
3834
              </MachineImage>
```

5.14.7.1 Operations

3835

3849

3850

3851

3852

3853

3866

- This Resource supports the Read, Update, and Delete operations. Create is supported through the MachineImageCollection Resource.
- 3838 If creating a new MachineImage, the representation of the new MachineImage may include a
- 3839 reference in the "imageLocation" attribute. Providers shall inspect this reference (most likely by the way of
- an HTTP HEAD) to determine if any special processing is required. This specification defines the
- 3841 following additional steps that Providers shall take depending on the type of Resource being referenced:
- 3842 http://schemas.dmtf.org/cimi/1/Machine
- 3843 If the "imageLocation" is a reference to a Machine, the Provider shall create a new SNAPSHOT
- 3844 Machine Image based on the Machine being referenced. Upon completion of the create operation,
- 3845 the Machine Image's "imageLocation" attribute shall not reference the Machine (as the Machine
- 3846 might change over time), but instead it shall reference (or contain the data of) the static representation of
- 3847 the Machine. Additionally, the referenced Machine's MachineSnapshotCollection shall be
- 3848 updated to include a reference to this newly created SNAPSHOT Machine Image Resource.

5.14.8 MachinelmageCollection Resource

A MachineImageCollection Resource represents the Collection of MachineImage Resources within a Provider and follows the Collection pattern defined in clause 5.5.12. This Resource shall be serialized as follows:

JSON serialization:

```
3854
              { "resourceURI": "http://schemas.dmtf.org/cimi/1/MachineImageCollection",
3855
                 "id": string,
3856
                "count": number,
3857
                "machineImages": [
3858
                  { "resourceURI": "http://schemas.dmtf.org/cimi/1/MachineImage",
3859
                     "id": string,
3860
                     ... remaining MachineImage attributes ...
3861
                  }, +
3862
                ], ?
3863
                "operations": [ { "rel": "add", "href": string } ? ]
3864
3865
```

XML serialization:

```
3867
              <Collection resourceURI="http://schemas.dmtf.org/cimi/1/MachineImageCollection"
3868
                  xmlns="http://schemas.dmtf.org/cimi/1">
3869
                <id> xs:anyURI </id>
3870
                <count> xs:integer </count>
3871
                <MachineImage>
3872
                  <id> xs:anyURI </id>
3873
                   ... remaining Machine Image attributes ...
3874
                </MachineImage> *
```

5.14.8.1 Operations

3878

3882

3892

3896

This Resource supports the Read and Update operations. Creation of new MachineImage Resources is supported by the way of a POST to the "add" operation's URI as described in clause 4.2.1.1, where the request body and the way it is processed are described in clause 5.14.7.1.

5.14.9 Credential Resource

A Credential Resource contains the information required to create the initial administrative superuser of a newly created Machine or to represent the credentials needed to perform some operation. Due to the variation between operating systems and Providers, this specification does not mandate one particular set of attributes that all implementations need to support. However, Providers are expected to extend this Resource with additional attributes to meet their requirements.

For example, a Provider might extend this Resource with username and password attributes, which would then be the login information for new Machines. These extension attributes would appear as siblings to the common attributes like "name" and "description."

3891 Table 28 describes the Credential attributes.

Table 28 - Credential attributes

Name	Credential			
Type URI	http://sche	http://schemas.dmtf.org/cimi/1/Credential		
Attribute	Туре	Description		
TBD		The exact set of attributes is determined by the Provider.		

3893 Some common extension attributes that Providers might use include:

3894 Table 29 – UserName/Password attributes

Attribute	Type	Description
userName	string	Initial superuser's user name.
		Constraints:
		Provider: support mandatory; mutable
		Consumer: support mandatory; read-write
password	string	Initial superuser's password.
		Constraints:
		Provider: support mandatory; mutable
		Consumer: support mandatory; write-only

3895 Table 30 – Public key attributes

Attribute	Type	Description
key	byte[]	The digit of the public key for the initial superuser.
		Constraints:
		Provider: support mandatory; mutable
		Consumer: support mandatory; read-write

When implementing or using Credential, Providers and Consumers shall adhere to the syntax and semantics of its attributes as described in the above table, as well as in the table describing related

Collections. Both Consumer and Provider shall serialize this Resource as described below. The following pseudo-schemas (see notation in 1.3)

3901 JSON media type: application/json

JSON serialization:

3902

3916

3929

3932

```
3903
              { "resourceURI": "http://schemas.dmtf.org/cimi/1/Credential",
3904
                 "id": string,
3905
                "name": string, ?
3906
                "description": string, ?
3907
                "created": string, ?
3908
                "updated": string, ?
3909
                "properties": { string: string, + }, ?
3910
                 "operations": [
3911
                   { "rel": "edit", "href": string }, ?
3912
                   { "rel": "delete", "href": string } ?
3913
                ] ?
3914
3915
```

XML media type: application/xml

3917 XML serialization:

```
3918
              <Credential xmlns="http://schemas.dmtf.org/cimi/1">
3919
                <id> xs:anyURI </id>
3920
                <name> xs:string </name> ?
3921
                <description> xs:string </description> ?
3922
                <created> xs:dateTime </created> ?
3923
                <updated> xs:dateTime </updated> ?
3924
                property key="xs:string"> xs:string  *
3925
                <operation rel="edit" href="xs:anyURI"/> ?
3926
                <operation rel="delete" href="xs:anyURI"/> ?
3927
                <xs:anv>*
3928
              </Credential>
```

5.14.9.1 Operations

This Resource supports the Read, Update, and Delete operations. Create is supported through the CredentialCollection Resource.

5.14.10 CredentialCollection Resource

A CredentialCollection Resource represents the Collection of Credential Resources within a Provider and follows the Collection pattern defined in clause 5.5.12. This Resource shall be serialized as follows:

JSON serialization:

3936

3949

3961

3963

3967

3968

3969

3970

```
3937
              { "resourceURI": "http://schemas.dmtf.org/cimi/1/CredentialCollection",
3938
                "id": string,
3939
                "count": number,
3940
                "credential": [
3941
                  { "resourceURI": "http://schemas.dmtf.org/cimi/1/Credential",
3942
                     "id": string,
3943
                     ... remaining Credential attributes ...
3944
                  }, +
3945
                ], ?
3946
                "operations": [ { "rel": "add", "href": string } ? ]
3947
3948
```

XML serialization:

```
3950
              <Collection resourceURI="http://schemas.dmtf.org/cimi/1/CredentialCollection"
3951
                  xmlns="http://schemas.dmtf.org/cimi/1">
3952
                <id> xs:anyURI </id>
3953
                <count> xs:integer </count>
3954
                <Credential>
3955
                  <id> xs:anyURI </id>
3956
                   ... remaining Credential attributes ...
3957
                </Credentials> *
3958
                <operation rel="add" href="xs:anyURI"/> ?
3959
                <xs:anv>*
3960
              </Collection>
```

5.14.10.1 Operations

3962 NOTE The "add" operation requires that a CredentialTemplate be used (see 4.2.1.1).

5.14.11 CredentialTemplate Resource

This Resource captures the configuration values for realizing a Credential Resource. A

CredentialTemplate may be used to create multiple Credentials. Table 31 describes the

CredentialTemplate attributes.

Table 31 – CredentialTemplate attributes

Name	CredentialTemplate		
Type URI	http://sc	http://schemas.dmtf.org/cimi/1/CredentialTemplate	
Attribute	Type	Description	
TBD		The exact set of attributes is determined by the provider.	

When implementing or using CredentialTemplate, Providers and Consumers shall adhere to the syntax and semantics of its attributes as described in the above table as well as in the table describing related Collections. Both Consumer and Provider shall serialize this Resource as described below. The

following pseudo-schemas (see notation in 1.3) describe the serialization of the Resource in both JSON and XML:

3973 3974

3975

3989

3990

4002

4005

3971

3972

JSON media type: application/json

JSON serialization:

```
3976
              { "resourceURI": "http://schemas.dmtf.org/cimi/1/CredentialTemplate",
3977
                 "id": string,
3978
                "name": string, ?
3979
                "description": string, ?
3980
                "created": string, ?
3981
                "updated": string, ?
3982
                "properties": { string: string, + }, ?
3983
                 "operations": [
3984
                   { "rel": "edit", "href": string }, ?
3985
                   { "rel": "delete", "href": string } ?
3986
3987
3988
```

XML media type: application/xml

XML serialization:

```
3991
              <CredentialTemplate xmlns="http://schemas.dmtf.org/cimi/1">
3992
                <id> xs:anyURI </id>
3993
                <name> xs:string </name> ?
3994
                <description> xs:string </description> ?
3995
                <created> xs:dateTime </created> ?
3996
                <updated> xs:dateTime </updated> ?
3997
                property key="xs:string"> xs:string  *
3998
                <operation rel="edit" href="xs:anyURI"/> ?
3999
                <operation rel="delete" href="xs:anyURI"/> ?
4000
                <xs:any>*
4001
              </CredentialTemplate>
```

5.14.11.1 Operations

This Resource supports the Read, Update, and Delete operations. Create is supported through the CredentialTemplateCollection Resource.

5.14.12 CredentialTemplateCollection Resource

4006 A CredentialTemplateCollection Resource represents the Collection of

4007 CredentialTemplate Resources within a Provider and follows the Collection pattern defined in

4008 clause 5.5.12. This Resource shall be serialized as follows:

JSON serialization:

```
4010
              { "resourceURI":
4011
                  "http://schemas.dmtf.org/cimi/1/CredentialTemplateCollection",
                "id": string,
4012
4013
                "count": number,
4014
                "credentialTemplates": [
4015
                  { "resourceURI": "http://schemas.dmtf.org/cimi/1/CredentialTemplate",
4016
                    "id": string,
4017
                    ... remaining CredentialTemplate attributes ...
4018
                 }, +
4019
                ], ?
4020
                "operations": [ { "rel": "add", "href": string } ? ]
4021
4022
```

XML serialization:

4023

4036

4040

4041

4042

4043

4044

```
4024
              <Collection
4025
                   resourceURI="http://schemas.dmtf.org/cimi/1/CredentialTemplateCollection"
4026
                  xmlns="http://schemas.dmtf.org/cimi/1">
4027
                <id> xs:anyURI </id>
4028
                <count> xs:integer </count>
4029
                <CredentialTemplate>
4030
                  <id> xs:anyURI </id>
4031
                   ... remaining Credential Template attributes ...
4032
                </CredentialTemplate> *
4033
                <operation rel="add" href="xs:anyURI"/> ?
4034
                <xs:any>*
4035
              </Collection>
```

5.14.12.1 Operations

This Resource supports the Read and Update operations. Creation of new CredentialTemplate
Resources is supported by the way of a POST to the "add" operation's URI as described in clause
4039 4.2.1.1.

5.15 Volume Resources and relationships

Figure 4 illustrates the Resources involved in constructing a Volume and their relationships. Although this drawing is in the style of a Resource Relationship diagram, the use of UML is neither rigorous nor normative.

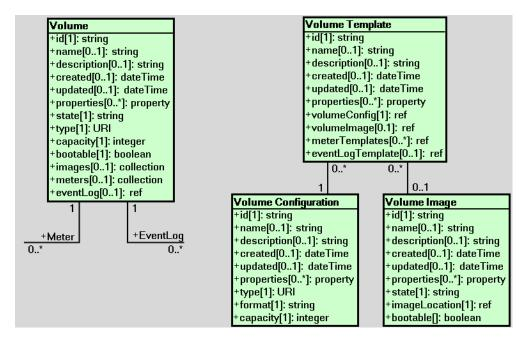


Figure 4 - Volume Resources

5.15.1 Volume

4047 A Volume represents storage at either the block or the file-system level. Volumes can be connected to
4048 Machines. Once connected, Volumes can be accessed by processes on that Machine. Table 32
4049 describes the Volume attributes.

4050

4046

Table 32 - Volume attributes

Name	Volume			
Type URI		http://schemas.dmtf.org/cimi/1/Volume		
Attribute	Туре	Description		
state	string	The operational state of the Volume. Allowable values include: CREATING: The Volume is in the process of being created. AVAILABLE: The Volume is available and ready for use. Unless otherwise specified, the Volume shall be in this state initially after successful creation. CAPTURING: The Volume is in the process of being captured (snapshotted) into a new VolumeImage. Allowable action if in this state is: delete. DELETING: The Volume is in the process of being deleted. ERROR: The Provider has detected an error in the Volume. The operations that result in transitions to the above defined states are defined in clause 5.15.1.2 Constraints: Provider: support mandatory; mutable Consumer: support mandatory; read-only		
type	URI	A URI that indicates the type of Volume to be created. This specification defines the following URI: http://schemas.dmtf.org/cimi/1/mapped: Indicates a Volume that shall be used for shared storage that might be available to multiple Machines, but which does not require an explicit mount operation from within the guest operating system. Additional values may be defined. If certain types of Volumes require additional data, it is expected that this Resource is extended. For example, a "sharedFileSystem" type might require additional networking information and credentials to be specified. Constraints: Provider: support mandatory; immutable Consumer: support mandatory; read-only		
capacity	integer	The maximum size, if limited, of the Volume in kilobytes. If this value is increased, the Volume can contain more data. Decreasing this value may require evaluations. Constraints: Provider: support mandatory; mutable Consumer: support mandatory; read-write		
bootable	boolean	This property indicates whether this Volume is bootable. Constraints: Provider: support mandatory; mutable Consumer: support mandatory; read-write		
images	collection [Volume Volume Image]	A reference to the list of references to <code>VolumeImages</code> that represent snapshots taken from the <code>Volume</code> . Note: The <code>VolumeVolumeImage</code> Resource type represents an association between the <code>Volume</code> and a <code>VolumeImage</code> . It is defined in clause 5.15.1.1.1. Constraints: Provider: support optional; mutable Consumer: support optional; read-only		
meters	collection [Meter]	A reference to the list of Meters monitored for this Volume. Constraints: Provider: support optional; mutable Consumer: support optional; read-only		
eventLog	ref	A reference to the EventLog of this Volume. Constraints: Provider: support optional; mutable		

Name	Volume		
Type URI	http://schemas.dmtf.org/cimi/1/Volume		
Attribute	Туре	Description	
		Consumer: support optional; read-only	

When implementing or using Volume, Providers and Consumers shall adhere to the syntax and semantics of its attributes as described in the above table as well as in the tables describing embedded Resources or related Collections. Both Consumer and Provider shall serialize this Resource as described below. The following pseudo-schemas (see notation in 1.3) describe the serialization of the Resource in both JSON and XML:

4056

4057

4058

4051

4052

4053

4054

4055

JSON media type: application/json

JSON serialization:

```
4059
              { "resourceURI": "http://schemas.dmtf.org/cimi/1/Volume",
4060
                "id": string,
4061
                "name": string, ?
4062
                "description": string, ?
4063
                "created": string, ?
4064
                "updated": string, ?
4065
                "properties": { string: string, + }, ?
4066
                "state": string,
4067
                "type": string,
4068
                "capacity": number,
4069
                "bootable": boolean,
4070
                "images": { "href": string }, ?
4071
                "meters": { "href": string }, ?
4072
                "eventLog": { "href": string }, ?
4073
                "operations": [
                   { "rel": "edit", "href": string }, ?
4074
4075
                  { "rel": "delete", "href": string } ?
4076
                ] ?
4077
4078
```

4079 XML media type: application/xml

XML serialization:

```
4087
               property key="xs:string"> xs:string  *
4088
               <state> xs:string </state>
4089
               <type> xs:anyURI </type>
4090
               <capacity> xs:integer </capacity>
4091
               <bootable> xs:boolean 
4092
               <images href="xs:anyURI"/> ?
4093
               <meters href="xs:anyURI"/> ?
4094
               <eventLog href="xs:anyURI"/> ?
4095
               <operation rel="edit" href="xs:anyURI"/> ?
4096
               <operation rel="delete" href="xs:anyURI"/> ?
4097
               <xs:any>*
4098
             </Volume>
```

4099 **5.15.1.1 Collections**

4101

4104

4100 The following clauses describe the Collection Resources owned by Volumes.

5.15.1.1.1 VolumeVolumeImageCollection Resource

4102 The Resource type for each item of this Collection is "VolumeVolumeImage", defined in Table 33:

4103 **Table 33 – VolumeVolumelmage attributes**

Name	Volume	VolumeVolumeImage	
Type URI	http://s	http://schemas.dmtf.org/cimi/1/VolumeVolumeImage	
Attribute	Туре	Type Description	
volumelmage	ref	Reference to a VolumeImage Resource, which represents a snapshot of this Volume.	
		Constraints:	
		Provider: support mandatory; mutable	
		Consumer: support mandatory; read-only	

JSON serialization:

```
4105
              { "resourceURI": "http://schemas.dmtf.org/cimi/1/VolumeVolumeImageCollection",
4106
                 "id": string,
4107
                "count": number,
4108
                "volumeVolumeImages": [
4109
                   { "resourceURI":
4110
                      "http://schemas.dmtf.org/cimi/1/VolumeVolumeImage",
4111
                    "id": string,
4112
                    "name": string, ?
4113
                     "description": string, ?
4114
                     "created": string, ?
4115
                     "updated": string, ?
4116
                     "properties": { string: string, + }, ?
4117
                     "volumeImage": { "href": string },
4118
                     "operations": [
4119
                       { "rel": "edit", "href": string }, ?
```

```
4120 { "rel": "delete", "href": string } ?
4121 ] ?
4122 ...
4123 }, +
4124 ] ?
4125 ...
4126 }
```

XML serialization:

4127

4147

4148

4149

4150

```
4128
             <Collection
4129
             resourceURI="http://schemas.dmtf.org/cimi/1/VolumeVolumeImageCollection"
4130
                 xmlns="http://schemas.dmtf.org/cimi/1">
4131
               <id> xs:anyURI </id>
4132
               <count> xs:integer </count>
4133
               <VolumeVolumeImage>
4134
                 <id> xs:anvURI </id>
4135
                 <name> xs:string </name> ?
4136
                 <description> xs:string </description> ?
4137
                 <created> xs:dateTime </created> ?
4138
                 <updated> xs:dateTime </updated> ?
4139
                 4140
                 <volumeImage href="xs:anyURI"/>
4141
                 <operation rel="edit" href="xs:anyURI"/> ?
4142
                 <operation rel="delete" href="xs:anyURI"/> ?
4143
                 <xs:any>*
4144
               </VolumeVolumeImage> *
4145
               <xs:any>*
4146
             </Collection>
```

NOTE Previous versions of this specification included an "add" operation on this Resource. It is now deprecated in favor of creating a new VolumeImage with the imageLocation attribute pointing to the Volume to be captured.

5.15.1.1.2 VolumeMeterCollection Resource

The Resource type for each item of this Collection is "Meter" as defined in clause 5.17.3.

4151 JSON serialization:

XML serialization:

4164

4176

4179

4182

4195

4196

```
4165
              <Collection resourceURI="http://schemas.dmtf.org/cimi/1/VolumeMeterCollection"
4166
                  xmlns="http://schemas.dmtf.org/cimi/1">
4167
                <id> xs:anyURI </id>
4168
                <count> xs:integer </count>
4169
                <Meter>
4170
                  <id> xs:anyURI </id>
4171
                  ... remaining Meter attributes ...
4172
                </Meter> *
4173
                <operation rel="add" href="xs:anyURI"/> ?
4174
                <xs:any>*
4175
              </Collection>
```

5.15.1.2 Operations

This Resource supports the Read, Update, and Delete operations. Create is supported through the VolumeCollection Resource.

5.15.2 VolumeCollection Resource

4180 A VolumeCollection Resource represents the Collection of Volumes within a Provider and follows the Collection pattern defined in clause 5.5.12. This Resource shall be serialized as follows:

JSON serialization:

```
4183
              { "resourceURI": "http://schemas.dmtf.org/cimi/1/VolumeCollection",
4184
                "id": string,
4185
                "count": number,
4186
                "volumes": [
4187
                  { "resourceURI": "http://schemas.dmtf.org/cimi/1/Volume",
4188
                    "id": string,
4189
                     ... remaining Volume attributes ...
4190
                  }, +
4191
                ], ?
4192
                "operations": [ { "rel": "add", "href": string } ? ]
4193
4194
```

XML serialization:

<Collection resourceURI="http://schemas.dmtf.org/cimi/1/VolumeCollection"</pre>

```
4197
                  xmlns="http://schemas.dmtf.org/cimi/1">
4198
                <id> xs:anyURI </id>
4199
                <count> xs:integer </count>
4200
                <Volume>
4201
                  <id> xs:anyURI </id>
4202
                  ... remaining Volume attributes ...
4203
                </Volume> *
4204
                <operation rel="add" href="xs:anyURI"/> ?
4205
                <xs:any>*
4206
              </Collection>
```

4207 **5.15.2.1 Operations**

4209

4208 NOTE The "add" operation requires that a VolumeTemplate be used (see 4.2.1.1).

5.15.3 VolumeTemplate Resource

This Resource captures the configuration values for realizing a Volume. A VolumeTemplate may be used to create multiple Volumes. Table 34 describes the VolumeTemplate attributes.

4212 Table 34 – VolumeTemplate attributes

Name	VolumeTemplate		
Type URI	http://schemas.dmtf.org/cimi/1/VolumeTemplate		
Attribute	Туре	Description	
volumeConfig	ref	A reference to the VolumeConfiguration that is used to create a Volume from	
		this VolumeTemplate.	
		Note that the attributes of the VolumeConfiguration may be specified rather	
		than a reference to an existing VolumeConfiguration Resource.	
		Constraints:	
		Provider: support mandatory; mutable	
		Consumer: support mandatory; read-write	
volumelmage	ref	A reference to the VolumeImage that is used to create a Volume from this	
		VolumeTemplate.	
		Constraints:	
		Provider: support optional; mutable	
		Consumer: support optional; read-write	
meterTemplates	Meter	A list of references to MeterTemplates that shall be used to create and connect a	
	Templates[]	set of new Meters to the new Volume.	
		Note that the attributes of the MeterTemplate may be specified rather than a	
		reference to an existing MeterTemplate Resource.	
		Constraints:	
		Provider: support optional; mutable	
		Consumer: support optional; read-write	
eventLog	ref	A reference to an EventLogTemplate that shall be used to create and connect a	
Template		new EventLog to the new Volume.	
		Note that the attributes of the EventLogTemplate may be specified rather than a	
		reference to an existing EventLogTemplate Resource.	
		Constraints:	
		Provider: support optional; mutable	
		Consumer: support optional; read-write	

When implementing or using VolumeTemplate, Providers and Consumers shall adhere to the syntax and semantics of its attributes as described in the above table as well as in the tables describing

embedded Resources or related Collections. Both Consumer and Provider shall serialize this Resource as described below. The following pseudo-schemas (see notation in 1.3) describe the serialization of the Resource in both JSON and XML.

4218 4219

4220

4215

4216

4217

JSON media type: application/json

JSON serialization:

```
4221
              { "resourceURI": "http://schemas.dmtf.org/cimi/1/VolumeTemplate",
4222
                "id": string,
4223
                "name": string, ?
4224
                "description": string, ?
4225
                "created": string, ?
4226
                "updated": string, ?
4227
                "properties": { string: string, + }, ?
4228
                "volumeConfig": {
4229
                  "href": string | ... VolumeConfiguration attributes ...
4230
                },
4231
                "volumeImage": { "href": string }, ?
4232
                "meterTemplates": [
4233
                  { "href": string, ?
4234
                    ... MeterTemplate attributes ... ?
4235
                  }, *
4236
                ], ?
4237
                "eventLogTemplate": {
4238
                  "href": string, ?
4239
                  ... EventLogTemplate attributes ... ?
4240
                }, ?
4241
                "operations": [
4242
                  { "rel": "edit", "href": string }, ?
4243
                  { "rel": "delete", "href": string } ?
4244
                ] ?
4245
4246
```

XML media type: application/xml

XML serialization:

4247

```
4254
                <updated> xs:dateTime </updated> ?
4255
                property key="xs:string"> xs:string /property> *
4256
                <volumeConfig href="xs:anyURI"?>
4257
                  ... VolumeConfiguration attributes ... ?
4258
                </volumeConfig>
4259
                <volumeImage href="xs:anyURI"/> ?
4260
                <meterTemplate href="xs:anyURI"? >
4261
                  ... MeterTemplate attributes ... ?
4262
                </meterTemplate> *
4263
                <eventLogTemplate href="xs:anyURI"? >
4264
                  ... EventLogTemplate attributes ... ?
4265
                </eventLogTemplate> ?
4266
                <operation rel="edit" href="xs:anyURI"/> ?
4267
                <operation rel="delete" href="xs:anyURI"/> ?
4268
                <xs:any>*
4269
              </VolumeTemplate>
```

5.15.3.1 Operations

4270

4273

- This Resource supports the Read, Update, and Delete operations. Create is supported through the
- 4272 VolumeTemplateCollection Resource.

5.15.4 VolumeTemplateCollection Resource

- 4274 A VolumeTemplateCollection Resource represents the Collection of VolumeTemplate
- 4275 Resources within a Provider and follows the Collection pattern defined in clause 5.5.12. This Resource
- 4276 shall be serialized as follows:

JSON serialization:

4277

4290

4303

4307

```
4278
              { "resourceURI": "http://schemas.dmtf.org/cimi/1/VolumeTemplateCollection",
4279
                 "id": string,
4280
                "count": number,
4281
                "volumeTemplates": [
4282
                   { "resourceURI": "http://schemas.dmtf.org/cimi/1/VolumeTemplate",
4283
                     "id": string,
4284
                     ... remaining volumeTemplate attributes ...
4285
                  }, +
4286
                ], ?
4287
                 "operations": [ { "rel": "add", "href": string } ? ]
4288
4289
```

XML serialization:

```
4291
              <Collection
4292
                  resourceURI="http://schemas.dmtf.org/cimi/1/VolumeTemplateCollection"
4293
                  xmlns="http://schemas.dmtf.org/cimi/1">
4294
                <id> xs:anyURI </id>
4295
                <count> xs:integer </count>
4296
                <VolumeTemplate>
4297
                  <id> xs:anyURI </id>
4298
                  ... remaining VolumeTemplates attributes ...
4299
                </VolumeTemplate> *
4300
                <operation rel="add" href="xs:anyURI"/> ?
4301
                <xs:any>*
4302
              </Collection>
```

5.15.4.1 Operations

This Resource supports the Read and Update operations. Creation of new VolumeTemplate
Resources is supported by the way of a POST to the "add" operation's URI as described in clause
4306 4.2.1.1.

5.15.5 VolumeConfiguration Resource

The VolumeConfiguration Resource represents the set of configuration values needed to create a
Volume with certain characteristics. VolumeConfigurations are created by Providers and may, at
the Providers discretion, be created by Consumers.

4311 Table 35 describes the VolumeConfiguration attributes.

Table 35 - VolumeConfiguration attributes

Name	VolumeConfiguration		
Type URI	http://schemas.dmtf.org/cimi/1/VolumeConfiguration		
Attribute	Туре	Description	
type	ŰRI	A URI that indicates the type of Volume to be created. This specification defines the following URI: http://schemas.dmtf.org/cimi/1/mapped: Indicates a Volume that shall be used for shared storage that might be available to multiple Machines, but which does not require an explicit mount operation from within the guest operating system. Additional values may be defined. If certain types of Volumes require additional data, it is expected that this Resource is extended. Constraints: Provider: support mandatory; mutable Consumer: support mandatory; read-write	
format	string	The format of the file system that is placed on <code>Volumes</code> created from this configuration. This attribute is only meaningful for <code>VolumeConfigurations</code> that describe block devices. This attribute is optional; the absence of this attribute indicates that Volumes created from this configuration are not formatted with a file system. Example values: "ext4," "ntfs." Constraints: Provider: support optional; mutable Consumer: support optional; read-write	
capacity	integer	The default size in kilobytes, if limited, of the Volume created from this VolumeConfiguration. Constraints: Provider: support mandatory; mutable Consumer: support mandatory; read-write	

- 4313 The following pseudo-schemas describe the serialization of the Resource in both JSON and XML:
- 4314 **JSON media type:** application/json
- 4315 **JSON serialization**:

```
4316
              { "resourceURI": "http://schemas.dmtf.org/cimi/1/VolumeConfiguration",
4317
                "id": string,
4318
                "name": string, ?
4319
                "description": string, ?
4320
                "created": string, ?
4321
                "updated": string, ?
4322
                "properties": { string: string, + }, ?
4323
                "type": string,
4324
                "format": string,
4325
                "capacity": number,
4326
                "operations": [
4327
                  { "rel": "edit", "href": string }, ?
4328
                  { "rel": "delete", "href": string } ?
4329
                ] ?
4330
4331
```

4332 XML media type: application/xml

XML serialization:

4333

4348

4351

4355

```
4334
             <VolumeConfiguration xmlns="http://schemas.dmtf.org/cimi/1">
4335
               <id> xs:anyURI </id>
4336
               <name> xs:string </name> ?
4337
               <description> xs:string </description> ?
4338
               <created> xs:dateTime </created> ?
4339
               <updated> xs:dateTime </updated> ?
4340
               4341
               <type> xs:anvURI </type>
4342
               <format> xs:string </format>
4343
               <capacity> xs:integer </capacity>
4344
               <operation rel="edit" href="xs:anyURI"/> ?
4345
               <operation rel="delete" href="xs:anyURI"/> ?
4346
               <xs:any>*
4347
             </VolumeConfiguration>
```

5.15.5.1 Operations

This Resource supports the Read, Update, and Delete operations. Create is supported through the VolumeConfigurationCollection Resource.

5.15.6 VolumeConfigurationCollection Resource

4352 A VolumeConfigurationCollection Resource represents the Collection of
4353 VolumeConfiguration Resources within a Provider and follows the Collection pattern defined in
4354 clause 5.5.12. This Resource shall be serialized as follows:

JSON serialization:

```
4356
              { "resourceURI":
4357
                   "http://schemas.dmtf.org/cimi/1/VolumeConfigurationCollection",
4358
                "id": string,
4359
                "count": number,
4360
                "volumeConfigurations": [
4361
                   { "resourceURI": "http://schemas.dmtf.org/cimi/1/VolumeConfiguration",
4362
                     "id": string,
4363
                     ... remaining VolumeConfiguration attributes ...
4364
                  }, +
4365
                ], ?
4366
                 "operations": [ { "rel": "add", "href": string } ? ]
4367
4368
```

XML serialization:

4369

```
4370
              <Collection
4371
                  resourceURI="http://schemas.dmtf.org/cimi/1/VolumeConfigurationCollection"
4372
                  xmlns="http://schemas.dmtf.org/cimi/1">
4373
                <id> xs:anyURI </id>
4374
                <count> xs:integer </count>
4375
                <VolumeConfiguration>
4376
                  <id> xs:anyURI </id>
4377
                  ... remaining VolumeConfiguration attributes ...
4378
                </VolumeConfiguration> *
4379
                <operation rel="add" href="xs:anyURI"/> ?
4380
                <xs:any>*
4381
              </Collection>
```

5.15.6.1 Operations

This Resource supports the Read and Update operations. Creation of new VolumeImage Resources is supported by the way of a POST to the "add" operations' URI as described in clause 4.2.1.1.

5.15.7 Volumelmage Resource

This Resource represents an image that could be placed on a pre-loaded volume. Table 36 describes the VolumeImage attributes.

4388

4382

4385

4386

4387

Table 36 - Volumelmage attributes

Name	Volumelmage		
Type URI	http://schemas.dmtf.org/cimi/1/VolumeImage		
Attribute	Туре	Description	
state	string	The operational state of the VolumeImage.	
		Allowable values include:	
		CREATING: The VolumeImage is in the process of being created.	
		AVAILABLE: The VolumeImage is available and ready for use. Unless otherwise	
		specified, the VolumeImage shall initially be in this state after successful creation.	
		DELETING : The VolumeImage is in the process of being deleted.	
		ERROR: The Provider has detected an error in the VolumeImage. The operations	
		that result in transitions to the above defined states are defined in clause 5.15.7.1	
		Constraints:	
		Provider: support mandatory; mutable	
		Consumer: support mandatory; read-only	
imageLocation	ref	A reference to the location of the binary data that makes up this image.	
		Constraints:	
		Provider: support mandatory; mutable	
	.	Consumer: support mandatory; read-write	
bootable	boolean	This property indicates whether Volumes created from this VolumeImage are	
		bootable.	
		Constraints:	
		Provider: support mandatory; mutable	
		Consumer: support mandatory; read-write	

4389 The following pseudo-schemas describe the serialization of the Resource in both JSON and XML:

4390 **JSON media type:** application/json

JSON serialization:

4391

4408

4409

4424

```
4392
               { "resourceURI": "http://schemas.dmtf.org/cimi/1/VolumeImage",
4393
                 "id": string,
4394
                "name": string, ?
4395
                "description": string, ?
4396
                "created": string, ?
4397
                "updated": string, ?
4398
                "properties": { string: string, + }, ?
4399
                "state": string,
                "imageLocation": { "href": string },
4400
4401
                "bootable": boolean,
4402
                "operations": [
4403
                   { "rel": "edit", "href": string }, ?
4404
                  { "rel": "delete", "href": string } ?
4405
                ] ?
4406
                 . . .
4407
```

XML media type: application/xml

XML serialization:

```
4410
             <VolumeImage xmlns="http://schemas.dmtf.org/cimi/1">
4411
               <id> xs:anyURI </id>
4412
               <name> xs:string </name> ?
4413
               <description> xs:string </description> ?
4414
               <created> xs:dateTime </created> ?
4415
               <updated> xs:dateTime </updated> ?
4416
               property key="xs:string"> xs:string  *
4417
               <state> xs:string </state>
4418
               <imageLocation href="xs:anyURI"/>
4419
               <bootable> xs:boolean 
4420
               <operation rel="edit" href="xs:anyURI"/> ?
4421
               <operation rel="delete" href="xs:anyURI"/> ?
4422
               <xs:any>*
4423
             </VolumeImage>
```

5.15.7.1 Operations

This Resource supports the Read, Update, and Delete operations. Create is supported through the VolumeImageCollection Resource.

5.15.8 VolumeImageCollection Resource

A VolumeImageCollection Resource represents the Collection of VolumeImage Resources within a Provider and follows the Collection pattern defined in clause 5.5.12. This Resource shall be serialized as follows:

JSON serialization:

4427

4428

4429

44304431

4444

4456

4457

4458

```
4432
              {-"resourceURI": "http://schemas.dmtf.org/cimi/1/VolumeImageCollection",
4433
                "id": string,
4434
                "count": number,
4435
                "volumeImages": [
4436
                   { "resourceURI": "http://schemas.dmtf.org/cimi/1/VolumeImage",
4437
                     "id": string,
4438
                     ... remaining VolumeImage attributes ...
4439
                  }, +
4440
                ], ?
4441
                "operations": [ { "rel": "add", "href": string } ? ]
4442
4443
```

XML serialization:

```
4445
              <Collection resourceURI="http://schemas.dmtf.org/cimi/1/VolumeImageCollection"
4446
                  xmlns="http://schemas.dmtf.org/cimi/1">
4447
                <id> xs:anyURI </id>
4448
                <count> xs:integer </count>
4449
                <VolumeImage>
4450
                  <id> xs:anyURI </id>
4451
                   ... remaining VolumeImage attributes ...
4452
                </VolumeImage> *
4453
                <operation rel="add" href="xs:anyURI"/> ?
4454
                <xs:any>*
4455
              </Collection>
```

5.15.8.1 Operations

This Resource supports the Read and Update operations. Creation of new VolumeImage Resources is supported by the way of a POST to the "add" operation's URI as described in clause 4.2.1.1.

During the creation of a new VolumeImage Resource, if the "imageLocation" attribute refers to an existing Volume, this operation shall be interpreted as a request to create a snapshot of the Volume.

Once completed, the "imageLocation" attribute of the new VolumeImage Resource shall not refer to the original Volume; instead it shall refer to a static copy of the Volume. Additionally, the referenced Volume's VolumeVolumeImageCollection shall be updated to include a reference to this newly created snapshot VolumeImage Resource. During this process, the Provider may put the Volume into a "CAPTURING" state if necessary.

5.16 Network Resources and relationships

4466

4467

4468

4469

Figure 5 illustrates the Resources involved in constructing <code>Networks</code> and their <code>NetworkPorts</code> and their relationships. Although this drawing is in the style of a Resource Relationship diagram, the use of UML is neither rigorous nor normative.

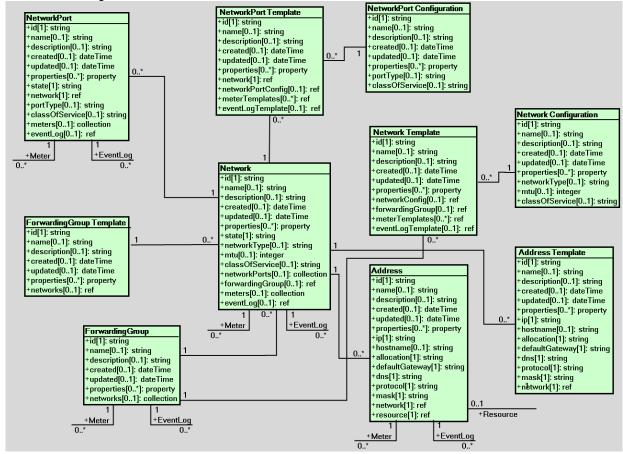


Figure 5 - Network Resources

5.16.1 Network

4470

4471

4472

4473

4474

4475

4476

4477

4478

A Network is a Collection of interconnected logical services with the purpose of forwarding data traffic between end points.

Networks in a ForwardingGroup should all have the same "networkType" attributes, which prevents a Network with a "private" access attribute from being publicly forwarded because it is a member of a ForwardingGroup that also contains Networks with a "public" access attribute.

Table 37 describes the Network attributes.

Table 37 - Network attributes

Name	Network	Network	
Type URI	http://sche	http://schemas.dmtf.org/cimi/1/Network	
Attribute	Type	Description	
state	string	The operational state of the Network.	
		Allowable values include:	

Name	Network	
Type URI	http://schemas.dmtf.org/cimi/1/Network	
Attribute	Туре	Description Description
, teti ibuto	.,,,,,	CREATING: The Network is in the process of being created.
		STARTING: The Network is in the process of being started.
		STARTED: The Network is available and ready for use.
		STOPPING: The Network is in the process of being stopped.
		STOPPED: The Network is stopped and not available for use.
		DELETING : The Network is in the process of being deleted.
		ERROR: The Provider has detected an error in the Network. The operations that
		result in transitions to the above defined states are defined in clause 5.16.1.2. clause 5.16.2.1 defines the initial state of a Network.
		Constraints:
		Provider: support mandatory; mutable
		Consumer: support mandatory; read-only
networkType	string	An indicator of whether the Machine Resource has access to a Public or Private
	oug	Network.
		Allowable values include:
		PUBLIC: represents an open and Internet routable network.
		PRIVATE: identifies a local non-routed network.
		Constraints:
		Provider: support mandatory; mutable
		Consumer: support optional; read-write
mtu	integer	(Maximum Transmission Unit) The largest Packet size supported on this Network.
		Constraints:
		Provider: support optional; mutable
		Consumer: support optional; read-write
classOfService	string	The Provider's supported category associated with a Collection of attributes
		characterizing a level of a quality experience.
		Example values: GOLD: High bandwidth, low latency, low jitter
		SILVER: An improved service experience over bronze for voice or video traffic
		BRONZE: Best effort
		The list of possible values, and their implied quality of service, is out of scope of this
		specification.
		Constraints:
		Provider: support optional; mutable
		Consumer: support optional; read-write
networkPorts	collection	A reference to the list of <code>NetworkPorts</code> that are associated with this <code>Network</code> .
	[Network	Constraints:
	Network	Provider: support optional; mutable
	Port]	Consumer: support optional; read-only
forwardingGroup	ref	A reference to a ForwardingGroup of which this Network is a part.
		Constraints:
		Provider: support optional; mutable
meters	collection	Consumer: support optional; read-only A reference to the list of Meters monitored for this Network.
meters	[Meter]	Constraints:
	[weter]	Provider: support optional; mutable
		Consumer: support optional; mutable
eventLog	ref	A reference to the EventLog of this Network.
5.5m259		Constraints:
		Provider: support optional; mutable
		Consumer: support optional; read-only

When implementing or using Network, Providers and Consumers shall adhere to the syntax and semantics of its attributes as described in the above table as well as in the tables describing embedded Resources or related Collections. Both Consumer and Provider shall serialize this Resource as described

4479

below. The following pseudo-schemas (see notation in 1.3) describe the serialization of the Resource in both JSON and XML.

4484 4485

4486

4482

4483

JSON media type: application/json

JSON serialization:

```
4487
              { "resourceURI": "http://schemas.dmtf.org/cimi/1/Network",
4488
                "id": string,
4489
                "name": string, ?
4490
                "description": string, ?
4491
                "created": string, ?
4492
                "updated": string, ?
4493
                "properties": { string: string, + }, ?
4494
                "state": string,
4495
                "networkType": string, ?
4496
                "mtu": number, ?
                "classOfService": string, ?
4497
4498
                "networkPorts": { "href": string }, ?
4499
                "forwardingGroup": { "href": string }, ?
4500
                "meters": { "href": string }, ?
4501
                "eventLog": { "href": string }, ?
4502
                "operations": [
4503
                  { "rel": "edit", "href": string }, ?
4504
                  { "rel": "delete", "href": string }, ?
4505
                  { "rel": "http://schemas.dmtf.org/cimi/1/action/start", "href": string }, ?
4506
                  { "rel": "http://schemas.dmtf.org/cimi/1/action/stop", "href": string } ?
4507
                ] ?
4508
4509
```

XML media type: application/xml

XML serialization:

4510

```
4512
              <Network xmlns="http://schemas.dmtf.org/cimi/1">
4513
                <id> xs:anyURI </id>
4514
                <name> xs:string </name> ?
4515
                <description> xs:string </description> ?
4516
                <created> xs:dateTime </created> ?
4517
                <updated> xs:dateTime </updated> ?
4518
                property key="xs:string"> xs:string  *
4519
                <state> xs:string </state>
4520
                <networkType> xs:string </networkType> ?
```

```
4521
                 <mtu> xs:integer </mtu> ?
4522
                 <classOfService> xs:string </classOfService> ?
4523
                 <networkPorts href="xs:anyURI"/> ?
4524
                 <forwardingGroup href="xs:anyURI"/> ?
4525
                 <meters href="xs:anyURI"/> ?
4526
                 <eventLog" href="xs:anyURI"/> ?
4527
                 <operation rel="edit" href="xs:anyURI"/> ?
4528
                 <operation rel="delete" href="xs:anyURI"/> ?
4529
                 <operation rel="http://schemas.dmtf.org/cimi/1/action/start"</pre>
4530
              href="xs:anvURI"/> ?
4531
                 <operation rel="http://schemas.dmtf.org/cimi/1/action/stop"</pre>
4532
              href="xs:anyURI"/> ?
4533
                 <xs:any>*
4534
              </Network>
```

5.16.1.1 Collections

4535

4537

4536 The following clauses describe the Collection Resources owned by Networks.

5.16.1.1.1 NetworkNetworkPortCollection Resource

- 4538 If NetworkPorts are created through a Network's NetworkPortCollection's "add"
- 4539 operation, they shall be added to the global (Cloud Entry Point) NetworkPortCollection as well.
- 4540 As specified in clause 5.5.12, if a Network is deleted, all of its Collections, and Resources in those
- 4541 Collections, shall also be deleted. This means that all of the <code>NetworkPorts</code> related to that <code>Network</code>
- 4542 shall also be deleted.
- 4543 The Resource type for each item of this Collection is "NetworkPort" as defined in clause 5.16.7.

```
4545
               { "resourceURI":
4546
                   "http://schemas.dmtf.org/cimi/1/NetworkNetworkPortCollection",
4547
                "id": string,
4548
                "count": number,
4549
                 "networkNetworkPorts": [
4550
                   { "resourceURI": "http://schemas.dmtf.org/cimi/1/NetworkNetworkPort",
4551
                     "id": string,
4552
                     "name": string, ?
4553
                     "description": string, ?
4554
                     "created": string, ?
4555
                     "updated": string, ?
4556
                     "properties": { string: string, + }, ?
4557
                     "networkPort": { "href": string },
4558
                     "operations": [
4559
                       { "rel": "edit", "href": string }, ?
```

```
4560 { "rel": "delete", "href": string } ?
4561 ] ?
4562 ...
4563 }, +
4564 ] ?
4565 ...
4566 }
```

XML serialization:

4567

4587

4588

4589

```
4568
              <Collection
4569
                  resourceURI="http://schemas.dmtf.org/cimi/1/NetworkNetworkPortCollection"
4570
                  xmlns="http://schemas.dmtf.org/cimi/1">
4571
                <id> xs:anyURI </id>
4572
                <count> xs:integer </count>
4573
                <NetworkNetworkPort>
4574
                  <id> xs:anyURI </id>
4575
                  <name> xs:string </name> ?
4576
                  <description> xs:string </description> ?
4577
                  <created> xs:dateTime </created> ?
4578
                  <updated> xs:dateTime </updated> ?
4579
                  property key="xs:string"> xs:string  *
4580
                  <networkPort href="xs:anyURI"/>
4581
                  <operation rel="edit" href="xs:anyURI"/> ?
4582
                  <operation rel="delete" href="xs:anyURI"/> ?
4583
                  <xs:any>*
4584
                </NetworkNetworkPort> *
4585
                <xs:any>*
4586
              </Collection>
```

5.16.1.1.2 NetworkMeterCollection Resource

The Resource type for each item of this Collection is "Meter" as defined in clause 5.17.3.

```
4590
              { "resourceURI": "http://schemas.dmtf.org/cimi/1/NetworkMeterCollection",
4591
                "id": string,
4592
                "count": number,
4593
                "meters": [
4594
                  { "resourceURI": "http://schemas.dmtf.org/cimi/1/Meter",
4595
                    "id": string,
4596
                     ... remaining Meter attributes ...
4597
                  }, +
4598
                ], ?
```

```
4599 "operations": [ { "rel": "add", "href": string } ? ]
4600 ...
4601 }
```

XML serialization:

4602

```
4603
              <Collection
4604
                  resourceURI="http://schemas.dmtf.org/cimi/1/NetworkMeterCollection"
4605
                  xmlns="http://schemas.dmtf.org/cimi/1">
4606
                <id> xs:anyURI </id>
4607
                <count> xs:integer </count>
4608
                <Meter>
4609
                  <id> xs:anyURI </id>
4610
                  ... remaining Meter attributes ...
4611
                </Meter> *
4612
                <operation rel="add" href="xs:anyURI"/> ?
4613
                <xs:any>*
4614
              </Collection>
```

5.16.1.2 Operations

- This Resource supports the Read, Update, and Delete operations. Create is supported through the
- 4617 NetworkCollection Resource.
- 4618 The following custom operations are also defined:
- 4619 **start**

- 4620 /link@rel: http://schemas.dmtf.org/cimi/1/action/start
- 4621 This operation shall start a Network.
- 4622 Input parameters: None.
- 4623 Output parameters: None.
- 4624 During the processing of this operation, the Network shall be in the "STARTING" state.
- 4625 Upon successful completion of this operation, the Network shall be in the "STARTED" state.
- 4626 HTTP protocol
- 4627 To start a Network, a POST is sent to the "http://schemas.dmtf.org/cimi/1/action/start" URI of the
- 4628 Network where the HTTP request body shall be as described below.
- 4629 **JSON media type:** application/json
- 4630 JSON serialization:

```
4631 { "resourceURI": "http://schemas.dmtf.org/cimi/1/Action",
4632 "action": "http://schemas.dmtf.org/cimi/1/action/start",
4633 "properties": { string: string, + } ?
4634 ...
```

4635 4636

}

4637 XML media type: application/xml

XML serialization

```
4639

<action xmlns="http://schemas.dmtf.org/cimi/1">
4640
<action> http://schemas.dmtf.org/cimi/1/action/start </action>
4641
<action> xs:string"> xs:string </property> *
<action>

<action><action><action><action><action><action><action><action><action><action><action><action><action><action><action><action><action><action><action><action><action><action><action><action><action><action><action><action><action><action><action><action><action><action><action><action><action><action><action><action><action><action><action><action><action><action><action><action><action><action><action><action><action><action><action><action><action><action><action><action><action><action><action><action><action><action><action><action><action><action><action><action><action><action><action><action><action><action><action><action><action><action><action><action><action><action><action><action><action><action><action><action><action><action><action><action><action><action><action><action><action><action><action><action><action><action><action><action><action><action><action><action><action><action><action><action><action><action><action><action><action><action><action><action><action><action><action><action><action><action><action><action><action><action><action><action><action><action><action><action><action><action><action><action><action><action><action><action><action><action><action><action><action><action><action><action><action><action><action><action><action><action><action><action><action><action><action><action><action><action><action><action><action><action><action><action><action><action><action><action><action><action><a
```

- 4644 Upon successful processing of the request, the HTTP response body may be empty.
- 4645 **stop**

4638

- 4646 /link@rel: http://schemas.dmtf.org/cimi/1/action/stop
- 4647 This operation shall stop a Network. If stopped, a Network shall not allow data to flow through it.
- 4648 Input parameters: None.
- 4649 Output parameters: None.
- 4650 During the processing of this operation, the Network shall be in the "STOPPING" state.
- 4651 Upon successful completion of this operation, the Network shall be in the "STOPPED" state.
- 4652 HTTP protocol
- To stop a Network, a POST is sent to the "http://schemas.dmtf.org/cimi/1/action/stop" URI of the
- Metwork where the HTTP request body shall be as described below.
- 4655 **JSON media type:** application/json
- 4656 JSON serialization:

- XML media type: application/xml
- 4663 XML serialization

4662

4669 Upon successful processing of the request, the HTTP response body may be empty.

5.16.2 NetworkCollection Resource

4671 A NetworkCollection Resource represents the Collection of Networks within a Provider and follows the Collection pattern that is defined in clause 5.5.12. This Resource shall be serialized as follows:

JSON serialization:

4670

4673

4686

4698

4705

```
4674
               { "resourceURI": "http://schemas.dmtf.org/cimi/1/NetworkCollection",
4675
                 "id": string,
4676
                "count": number,
4677
                "networks": [
4678
                   { "resourceURI": "http://schemas.dmtf.org/cimi/1/Network",
4679
                     "id": string,
4680
                     ... remaining Network attributes ...
4681
                  }, +
4682
                1, ?
4683
                "operations": [ { "rel": "add", "href": string } ? ]
4684
4685
```

XML serialization:

```
4687
              <Collection resourceURI="http://schemas.dmtf.org/cimi/1/NetworkCollection"
4688
                  xmlns="http://schemas.dmtf.org/cimi/1">
4689
                <id> xs:anyURI </id>
4690
                <count> xs:integer </count>
4691
                <Network>
4692
                  <id> xs:anyURI </id>
4693
                  ... remaining Network attributes ...
4694
                </Network> *
4695
                <operation rel="add" href="xs:anyURI"/> ?
4696
                <xs:any>*
4697
              </Collection>
```

5.16.2.1 Operations

to move it into that state.

4699 NOTE The "add" operation requires that a NetworkTemplate be used (see 4.2.1.1).

Upon successful processing of the "add" operation, unless otherwise specified by the way of the
NetworkTemplate "initialState" attribute, the state of the new Network shall be the value of the
DefaultInitialState capability of the Network Resource's ResourceMetadata, if defined. If no
DefaultInitialState capability is defined, the default value shall be "STOPPED." The semantics of
"initialState" shall be equivalent to the Provider issuing the appropriate actions against the new Network

If a Provider is unable to change the state of the new Network to the appropriate "initialState" (either as specified by the NetworkTemplate or as implied by the previous stated rules), the Network creation shall fail.

4709 5.16.3 NetworkTemplate Resource

4710 The NetworkTemplate is a set of configuration values for realizing a Network. An instance of 4711

NetworkTemplate may be used to create multiple Networks. Table 38 describes the

4712 NetworkTemplate attributes.

4713

Table 38 - NetworkTemplate attributes

Name	NetworkTemplate		
Type URI		s.dmtf.org/cimi/1/NetworkTemplate	
Attribute	Туре	Description	
initialState	string	The initial state of the new Network. Possible values include the non-transient states as specified by the Network "state" attribute (i.e., STARTED, STOPPED) and shall be determined by the actions supported by the Provider. Providers should advertise the list of available values by the way of the Network ResourceMetadata "initialStates" capability. Constraints: Provider: support optional; mutable	
		Consumer: support optional; mutable Consumer: support optional; read-write	
networkConfig	ref	A reference to the NetworkConfiguration that is used to create a Network from this NetworkTemplate. Note that the attributes of the NetworkConfiguration may be specified rather than a reference to an existing NetworkConfiguration Resource. Constraints: Provider: support optional; mutable Consumer: support optional; read-write	
forwardingGroup	ref	A reference to a ForwardingGroup of which this Network is a part. Note that Networks forward to themselves; therefore, this attribute only appears in cases where the Network that is created from this Template forwards to one or more additional Networks. Constraints: Provider: support optional; mutable Consumer: support optional; read-write	
meterTemplates	meterTemp lates[]	A list of references to MeterTemplates that shall be used to create and connect a set of new Meters to the new Network. Note that the attributes of the MeterTemplate may be specified rather than a reference to an existing MeterTemplate Resource. Constraints: Provider: support optional; mutable Consumer: support optional; read-write	
eventLogTemplate	ref	A reference to an EventLogTemplate that shall be used to create and connect a new EventLog to the new Network. Note that the attributes of the EventLogTemplate may be specified rather than a reference to an existing EventLogTemplate Resource. Constraints: Provider: support optional; mutable Consumer: support optional; read-write	

4714 When implementing or using NetworkTemplate, Providers and Consumers shall adhere to the syntax

and semantics of its attributes as described in the above table as well as in the tables describing 4715

embedded Resources or related Collections. Both Consumer and Provider shall serialize this Resource 4716

as described below. The following pseudo-schemas (see notation in 1.3) describe the serialization of the 4717

Resource in both JSON and XML 4718

4719 JSON media type: application/json

4720 JSON serialization:

4721 { "resourceURI": "http://schemas.dmtf.org/cimi/1/NetworkTemplate",

```
4722
                "id": string,
4723
                "name": string, ?
4724
                "description": string, ?
4725
                "created": string, ?
4726
                "updated": string, ?
4727
                "properties": { string: string, + }, ?
4728
                "initialState": string, ?
4729
                "networkConfig": {
4730
                  "href": string | ... NetworkingConfiguration attributes ...
4731
                }, ?
4732
                "forwardingGroup": { "href": string }, ?
4733
                "meterTemplates": [
4734
                  { "href": string, ?
4735
                     ... MeterTemplate attributes ... ?
4736
                 }, *
4737
                ], ?
4738
                "eventLogTemplate": {
4739
                  "href": string, ?
4740
                  ... EventLogTemplate attributes ... ?
4741
                }, ?
4742
                "operations": [
4743
                  { "rel": "edit", "href": string }, ?
4744
                  { "rel": "delete", "href": string } ?
4745
                1 ?
4746
4747
```

XML media type: application/xml

4749 XML serialization:

```
4750
              <NetworkTemplate xmlns="http://schemas.dmtf.org/cimi/1">
4751
                <id> xs:anyURI </id>
4752
                <name> xs:string </name> ?
4753
                <description> xs:string </description> ?
4754
                <created> xs:dateTime </created> ?
4755
                <updated> xs:dateTime </updated> ?
4756
                property key="xs:string"> xs:string  *
4757
                <initialState> xs:string </initialState> ?
4758
                <networkConfig href="xs:anyURI"?>
4759
                  ... NetworkConfiguration attributes ... ?
4760
                </networkConfig> ?
```

```
4761
                <forwardingGroup href="xs:anyURI"/> ?
4762
                <meterTemplate href="xs:anyURI"? >
4763
                   ... MeterTemplate attributes ... ?
4764
                </meterTemplate> *
4765
                <eventLogTemplate href="xs:anyURI"? >
4766
                   ... EventLogTemplate attributes ... ?
4767
                </eventLogTemplate> ?
4768
                <operation rel="edit" href="xs:anyURI"/> ?
4769
                <operation rel="delete" href="xs:anyURI"/> ?
4770
                <xs:anv>*
4771
              </NetworkTemplate>
```

5.16.3.1 Operations

4772

4775

4776

4777

4778 4779

4792

This Resource supports the Read, Update and Delete operations. Create is supported through the NetworkTemplateCollection Resource.

5.16.4 NetworkTemplateCollection Resource

A NetworkTemplateCollection Resource represents the Collection of NetworkTemplates within a Provider and follows the Collection pattern defined in clause 5.5.12. This Resource shall be serialized as follows:

JSON serialization:

```
4780
              {-"resourceURI": "http://schemas.dmtf.org/cimi/1/NetworkTemplateCollection",
4781
                 "id": string,
4782
                "count": number,
4783
                "networkTemplates": [
4784
                  { "resourceURI": "http://schemas.dmtf.org/cimi/1/NetworkTemplate",
4785
                     "id": string,
4786
                     ... remaining NetworkTemplate attributes ...
4787
                  }, +
4788
                ], ?
4789
                "operations": [ { "rel": "add", "href": string } ? ]
4790
4791
```

XML serialization:

```
4800 ... remaining NetworkTemplate attributes ...

4801 </NetworkTemplate> *

4802 <operation rel="add" href="xs:anyURI"/> ?

4803 <xs:any>*

4804 </Collection>
```

5.16.4.1 Operations

This Resource supports the Read and Update operations. Creation of new NetworkTemplate
Resources is supported by the way of a POST to the "add" operation's URI as described in clause
4808 4.2.1.1.

5.16.5 NetworkConfiguration Resource

The following set of configuration values (shown in Table 39) represent the information needed to create a Network with certain characteristics.

4812

4809

4805

Table 39 - NetworkConfiguration attributes

Name	NetworkC	NetworkConfiguration	
Type URI	http://sch	http://schemas.dmtf.org/cimi/1/NetworkConfiguration	
Attribute	Туре	Description	
networkType	string	An indicator of whether the Network is a Public or Private Network. Allowable values include: PUBLIC: represents an open and Internet routable network. PRIVATE: identifies a local non-Internet network. Constraints: Provider: support optional; mutable Consumer: support optional; read-write	
mtu	integer	(Maximum Transmission Unit) The largest supported packet size. Constraints: Provider: support optional; mutable Consumer: support optional; read-write	
classOfService	string	The Provider's supported category associated with a Collection of attributes characterizing a level of a quality experience. Example values: GOLD: High bandwidth, low latency, low jitter SILVER: An improved service experience over bronze for voice or video traffic BRONZE: Best effort The list of possible values, and their implied quality of service, is out of scope of this specification. Constraints: Provider: support optional; mutable Consumer: support optional; read-write	

- 4813 The following pseudo-schemas describe the serialization of the Resource in both JSON and XML:
- 4814 **JSON media type:** application/json

```
4816 { "resourceURI": "http://schemas.dmtf.org/cimi/1/NetworkConfiguration",
4817 "id": string,
4818 "name": string, ?
4819 "description": string, ?
4820 "created": string, ?
```

```
4821
                 "updated": string, ?
4822
                "properties": { string: string, + }, ?
4823
                "networkType": string, ?
4824
                "mtu": number, ?
4825
                "classOfService": string, ?
4826
                "operations": [
4827
                   { "rel": "edit", "href": string }, ?
4828
                   { "rel": "delete", "href": string } ?
4829
                1 ?
4830
4831
```

XML media type: application/xml

XML serialization:

4832

4833

4848

4851

```
4834
              <NetworkConfiguration xmlns="http://schemas.dmtf.org/cimi/1">
4835
                <id> xs:anyURI </id>
4836
                <name> xs:string </name> ?
4837
                <description> xs:string </description> ?
4838
                <created> xs:dateTime </created> ?
4839
                <updated> xs:dateTime </updated> ?
4840
                property key="xs:string"> xs:string  *
4841
                <networkType> xs:string </networkType> ?
4842
                <mtu> xs:integer <mtu> ?
4843
                <classOfService> xs:string </classOfService> ?
4844
                <operation rel="edit" href="xs:anyURI"/> ?
4845
                <operation rel="delete" href="xs:anyURI"/> ?
4846
                <xs:any>*
4847
              </NetworkConfiguration>
```

5.16.5.1 Operations

This Resource supports the Read, Update, and Delete operations. Create is supported through the NetworkConfigurationCollection Resource.

5.16.6 NetworkConfigurationCollection Resource

- 4852 A NetworkConfigurationCollection Resource represents the Collection of
 4853 NetworkConfigurations within a Provider and follows the Collection pattern defined in clause
- 4854 5.5.12. This Resource shall be serialized as follows:

```
4859
                "count": number,
4860
                "networkConfigurations": [
4861
                  { "resourceURI": "http://schemas.dmtf.org/cimi/1/NetworkConfiguration",
4862
                    "id": string,
4863
                     ... remaining NetworkConfiguration attributes ...
4864
                  }, +
4865
                ], ?
4866
                "operations": [ { "rel": "add", "href": string } ? ]
4867
4868
```

XML serialization:

4869

4882

```
4870
              <Collection
4871
                  resourceURI="http://schemas.dmtf.org/cimi/1/NetworkConfigurationCollection"
4872
                  xmlns="http://schemas.dmtf.org/cimi/1">
4873
                <id> xs:anyURI </id>
4874
                <count> xs:integer </count>
4875
                <NetworkConfiguration>
4876
                  <id> xs:anyURI </id>
4877
                  ... remaining NetworkConfiguration attributes ...
4878
                </NetworkConfiguration> *
4879
                <operation rel="add" href="xs:anyURI"/> ?
4880
                <xs:any>*
4881
              </Collection>
```

5.16.6.1 Operations

This Resource supports the Read and Update operations. Creation of new NetworkConfiguration
Resources is supported by the way of a POST to the "add" operation's URI as described in clause
4885 4.2.1.1.

5.16.7 NetworkPort

4887 A NetworkPort is a realized connection point between a Network and a Resource, such as a 4888 Machine. Table 40 describes the NetworkPort attributes.

4889

4886

Table 40 - NetworkPort attributes

Name	NetworkPort		
Type URI	http://sche	mas.dmtf.org/cimi/1/NetworkPort	
Attribute	Туре	Description	
state	string	The operational state of the NetworkPort. Allowable values include: CREATING: The NetworkPort is in the process of being created. STARTED: The NetworkPort is available (enabled) and ready for use. STOPPED: The NetworkPort is stopped(disabled) and not available for use. DELETING: The NetworkPort is in the process of being deleted. ERROR: The Provider has detected an error in the NetworkPort. The operations that result in transitions to the above defined states are defined in clause 5.16.7.2. Clause 5.16.8.1 defines the initial state of a NetworkPort. Constraints: Provider: support mandatory; mutable	
network	ref	Consumer: support mandatory; read-only A reference to the Network associated with this NetworkPort. Constraints: Provider: support mandatory; mutable Consumer: support mandatory; read-write	
portType	string	A port is used as either an Access port (a member of the network) or a Trunk port that becomes a transport for multiple networks. Allowable values include: ACCESS: a member of a network. TRUNK: transport more than one network. Constraints: Provider: support mandatory; mutable Consumer: support mandatory; read-write	
classOfService	string	The Provider-supported category associated with a collection of attributes characterizing a level of a quality experience. Example values: GOLD: High bandwidth, low latency, low jitter SILVER: An improved service experience over bronze for voice or video traffic BRONZE: Best effort The list of possible values, and their implied quality of service, is out of scope of this specification. Constraints: Provider: support mandatory; mutable Consumer: support mandatory; read-write	
meters	collection [Meter]	A reference to the list of Meters monitored for this NetworkPort. Constraints: Provider: support optional; mutable Consumer: support optional; read-only	
eventLog	ref	A reference to the EventLog of this NetworkPort. Constraints: Provider: support optional; mutable Consumer: support optional; read-only	

When implementing or using NetworkPort, Providers and Consumers shall adhere to the syntax and semantics of its attributes as described in the above table as well as in the tables describing embedded Resources or related Collections. Both Consumer and Provider shall serialize this Resource as described

4893 below. The following pseudo-schemas (see notation in 1.3) describe the serialization of the Resource in 4894 both JSON and XML.

JSON media type: application/json

JSON serialization:

4895

4896

```
4897
              { "resourceURI": "http://schemas.dmtf.org/cimi/1/NetworkPort",
4898
                "id": string,
4899
                "name": string, ?
4900
                "description": string, ?
4901
                "created": string, ?
4902
                "updated": string, ?
4903
                "properties": { string: string, + }, ?
4904
                "state": string,
                "network": { "href": string },
4905
4906
                "portType": string, ?
4907
                "classOfService": string, ?
4908
                "meters": { "href": string }, ?
4909
                "eventLog": { "href": string }, ?
4910
                "operations": [
4911
                  { "rel": "edit", "href": string }, ?
                  { "rel": "delete", "href": string }, ?
4912
4913
                  { "rel": "http://schemas.dmtf.org/cimi/1/action/start", "href": string }, ?
4914
                  { "rel": "http://schemas.dmtf.org/cimi/1/action/stop", "href": string } ?
4915
                1 ?
4916
4917
```

XML media type: application/xml

XML serialization:

4918

```
4920
              <NetworkPort xmlns="http://schemas.dmtf.org/cimi/1">
4921
                <id> xs:anyURI </id>
4922
                <name> xs:string </name> ?
4923
                <description> xs:string </description> ?
4924
                <created> xs:dateTime </created> ?
4925
                <updated> xs:dateTime </updated> ?
4926
                property key="xs:string"> xs:string  *
4927
                <state> xs:string </state>
4928
                <network href="xs:anyURI"/>
4929
                <portType> xs:string </portType> ?
4930
                <classOfService> xs:string </classOfService> ?
4931
                <meters href="xs:anyURI"/> ?
```

```
4932
                 <eventLog" href="xs:anyURI"/> ?
4933
                 <operation rel="edit" href="xs:anyURI"/> ?
4934
                 <operation rel="delete" href="xs:anyURI"/> ?
4935
                 <operation rel="http://schemas.dmtf.org/cimi/1/action/start"</pre>
4936
              href="xs:anyURI"/> ?
4937
                 <operation rel="http://schemas.dmtf.org/cimi/1/action/stop"</pre>
4938
              href="xs:anyURI"/> ?
4939
                 <xs:any>*
4940
               </NetworkPort>
```

4941 **5.16.7.1 Collections**

4943

4944

4945

4958

4942 The following clauses describe the Collection Resources owned by NetworkPorts.

5.16.7.1.1 NetworkPortMeterCollection Resource

The Resource type for each item of this Collection is "Meter" as defined in clause 5.17.3.

JSON serialization:

```
4946
               { "resourceURI": "http://schemas.dmtf.org/cimi/1/NetworkPortMeterCollection",
4947
                 "id": string,
4948
                 "count": number,
4949
                 "meters": [
4950
                   { "resourceURI": "http://schemas.dmtf.org/cimi/1/Meter",
                     "id": string,
4951
4952
                     ... remaining Meter attributes ...
4953
                  }, +
4954
                 ], ?
4955
                 "operations": [ { "rel": "add", "href": string } ? ]
4956
                 . . .
4957
```

XML serialization:

```
4959
              <Collection
                  resourceURI="http://schemas.dmtf.org/cimi/1/NetworkPortMeterCollection"
4960
4961
                  xmlns="http://schemas.dmtf.org/cimi/1">
4962
                <id> xs:anyURI </id>
4963
                <count> xs:integer </count>
4964
                <Meter>
4965
                  <id> xs:anyURI </id>
4966
                   ... remaining Meter attributes ...
4967
                </Meter> *
4968
                <operation rel="add" href="xs:anyURI"/> ?
4969
                <xs:any>*
4970
              </Collection>
```

4971 **5.16.7.2 Operations**

- 4972 This Resource supports the Read, Update, and Delete operations. Create is supported through the
- 4973 NetworkPortCollection Resource.
- 4974 Deleting a NetworkPort shall remove that NetworkPort from the global (Cloud Entry Point)
- 4975 NetworkPortCollection as well as from its corresponding Network's
- 4976 NetworkPortsCollection.
- 4977 The following custom operations are also defined:
- 4978 **start**
- 4979 /link@rel: http://schemas.dmtf.org/cimi/1/action/start
- 4980 This operation shall start a NetworkPort.
- 4981 Input parameters: None.
- 4982 Output parameters: None.
- 4983 Upon successful completion of this operation, the NetworkPort shall be in the "STARTED" state.
- 4984 HTTP protocol
- 4985 To start a NetworkPort, a POST is sent to the "http://schemas.dmtf.org/cimi/1/action/start" URI of the
- 4986 NetworkPort where the HTTP request body shall be as described below.
- 4987 **JSON media type:** application/json
- 4988 JSON serialization:

- 4994 XML media type: application/xml
- 4995 XML serialization

- 5001 Upon successful processing of the request, the HTTP response body may be empty.
- 5002 **stop**
- 5003 /link@rel: http://schemas.dmtf.org/cimi/1/action/stop
- This operation shall stop a NetworkPort. If stopped, the NetworkPort shall not be available for use and no network traffic shall flow through it.

- 5006 Input parameters: None.
- 5007 Output parameters: None.
- 5008 Upon successful completion of this operation, the NetworkPort shall be in the "STOPPED" state.

5009 HTTP protocol

To stop a NetworkPort, a POST is sent to the "http://schemas.dmtf.org/cimi/1/action/stop" URI of the NetworkPort where the HTTP request body shall be as described below.

5012 **JSON media type:** application/json

5013 JSON serialization:

5019 XML media type: application/xml

XML serialization

5020

5027

5026 Upon successful processing of the request, the HTTP response body may be empty.

5.16.8 NetworkPortCollection Resource

A NetworkPortCollection Resource represents the Collection of NetworkPorts within a
Provider and follows the Collection pattern defined in clause 5.5.12. This Resource shall be serialized as
follows:

```
5032
              { "resourceURI": "http://schemas.dmtf.org/cimi/1/NetworkPortCollection",
5033
                "id": string,
5034
                "count": number,
5035
                "networkPorts": [
5036
                  { "resourceURI": "http://schemas.dmtf.org/cimi/1/NetworkPort",
5037
                    "id": string,
5038
                     ... remaining NetworkPort attributes ...
5039
                  }, +
5040
5041
                "operations": [ { "rel": "add", "href": string } ? ]
5042
```

```
XML serialization:
```

}

5043

5044

5056

5063

5070

5074

```
5045
              <Collection resourceURI="http://schemas.dmtf.org/cimi/1/NetworkPortCollection"
5046
                  xmlns="http://schemas.dmtf.org/cimi/1">
5047
                <id> xs:anvURI </id>
5048
                <count> xs:integer </count>
5049
                <NetworkPort>
5050
                  <id> xs:anyURI </id>
5051
                   ... remaining NetworkPort attributes ...
5052
                </NetworkPort> *
5053
                <operation rel="add" href="xs:anyURI"/> ?
5054
                <xs:any>*
5055
              </Collection>
```

5.16.8.1 Operations

5057 The "add" operation requires that a NetworkPortTemplate be used (see 4.2.1.1).

5058 If NetworkPorts are created through the global (Cloud Entry Point) NetworkPortCollection's "add" operation, they are added automatically to the corresponding Network's 5059

NetworkPortCollection Resource as well. 5060

5061 Upon successful processing of the "add" operation, unless otherwise specified by the 5062

NetworkPortTemplate "initialState" attribute, the state of the new NetworkPort shall be the value of the DefaultInitialState capability of the NetworkPort Resource's ResourceMetadata, if

defined. If no DefaultInitialState capability is defined, the default value shall be "STOPPED." The 5064 5065

semantics of "initialState" shall be equivalent to the Provider issuing the appropriate actions against the

5066 new NetworkPort to move it into that state.

5067 If a Provider is unable to change the state of the new NetworkPort to the appropriate "initialState" 5068 (either as specified by the NetworkPortTemplate or as implied by the previous stated rules), the NetworkPort creation shall fail. 5069

5.16.9 NetworkPortTemplate Resource

5071 The NetworkPortTemplate is a set of Configuration values for realizing a NetworkPort. A 5072 NetworkPortTemplate may be used to create multiple NetworkPorts. Table 41 describes the 5073 NetworkPortTemplate attributes.

Table 41 - NetworkPortTemplate attributes

Name	NetworkPort	Template
Type URI	http://schema	as.dmtf.org/cimi/1/NetworkPortTemplate
Attribute	Туре	Description
initialState	string	The initial state of the new NetworkPort. Possible values include the non-transient states as specified by the NetworkPort "state" attribute (i.e., STARTED, STOPPED) and shall be determined by the actions supported by the Provider. Providers should advertise the list of available values via the NetworkPort
		ResourceMetadata "initialStates" capability. Constraints: Provider: support optional: mutable

Name	NetworkPortTempl	ate
Type URI		tf.org/cimi/1/NetworkPortTemplate
Attribute	Туре	Description
		Consumer: support optional; read-write
network	ref	A reference to the network to be associated with this <code>NetworkPort</code> .
		If this Template is used to create a new NetworkPort through the global
		(Cloud Entry Point) NetworkPort Collection, this attribute shall be present.
		If this Template is used to create a new NetworkPort through a
		Network's NetworkPortsCollection, this attribute shall either be
		absent or have the same value as the "id" of the <code>Network</code> to which this
		NetworkPort is being added.
		Constraints:
		Provider: support mandatory; mutable
		Consumer: support mandatory; read-write
networkPortConfig	ref	A reference to the NetworkPortConfiguration that is used to create a
		NetworkPort from this NetworkPortTemplate.
		Note that the attributes of the NetworkPortConfiguration may be
		specified rather than a reference to an existing
		NetworkPortConfiguration Resource.
		Constraints: Provider: support mandatory; mutable
		Consumer: support mandatory; mutable Consumer: support mandatory; read-write
meterTemplates	meterTemplates[]	A list of references to MeterTemplates that shall be used to create and
motorrompiatoo	motor rompiatoo[]	connect a set of new Meters to the new NetworkPort.
		Note that the attributes of the MeterTemplate may be specified rather
		than a reference to an existing MeterTemplate Resource.
		Constraints:
		Provider: support optional; mutable
		Consumer: support optional; read-write
eventLogTemplate	ref	A reference to an EventLogTemplate that shall be used to create and
		connect a new EventLog to the new NetworkPort.
		Note that the attributes of the EventLogTemplate may be specified rather
		than a reference to an existing EventLogTemplate Resource.
		Constraints:
		Provider: support optional; mutable
		Consumer: support optional; read-write

When implementing or using NetworkPortTemplate, Providers and Consumers shall adhere to the syntax and semantics of its attributes as described in the above table as well as in the tables describing embedded Resources or related Collections. Both Consumer and Provider shall serialize this Resource as described below. The following pseudo-schemas (see notation in 1.3) describe the serialization of the Resource in both JSON and XML.

JSON media type: application/json

JSON serialization:

5075

5076

5077 5078

5079

5080

```
5082
              {-"resourceURI": "http://schemas.dmtf.org/cimi/1/NetworkPortTemplate",
5083
                "id": string,
5084
                "name": string, ?
5085
                "description": string, ?
5086
                "created": string, ?
5087
                "updated": string, ?
5088
                "properties": { string: string, + }, ?
5089
                "initialState": string, ?
```

```
5090
                "network": { "href": string }, ?
5091
                "networkPortConfig": {
5092
                  "href": string | ... NetworkPortConfiguration attributes ...
5093
5094
                "meterTemplates": [
5095
                  { "href": string, ?
5096
                    ... MeterTemplate attributes ... ?
5097
                  }, *
5098
                ], ?
5099
                "eventLogTemplate": {
5100
                  "href": string, ?
5101
                  ... EventLogTemplate attributes ... ?
5102
                }, ?
5103
                "operations": [
5104
                  { "rel": "edit", "href": string }, ?
5105
                  { "rel": "delete", "href": string } ?
5106
                1 ?
5107
5108
```

XML media type: application/xml

XML serialization:

5109

```
5111
              <NetworkPortTemplate xmlns="http://schemas.dmtf.org/cimi/1">
5112
                <id> xs:anyURI </id>
5113
                <name> xs:string </name> ?
5114
                <description> xs:string </description> ?
5115
                <created> xs:dateTime </created> ?
5116
                <updated> xs:dateTime </updated> ?
5117
                property key="xs:string"> xs:string  *
5118
                <initialState> xs:string </initialState> ?
5119
                <network href="xs:anyURI"/> ?
5120
                <networkPortConfig href="xs:anyURI"?>
5121
                  ... NetworkPortConfiguration attributes ... ?
5122
                </networkPortConfig>
5123
                <meterTemplate href="xs:anyURI"? >
5124
                  ... MeterTemplate attributes ... ?
5125
                </meterTemplate> *
5126
                <eventLogTemplate href="xs:anyURI"? >
5127
                  ... EventLogTemplate attributes ... ?
5128
                </eventLogTemplate> ?
```

5.16.9.1 Operations

5133

5136

5138

5139

5140

5154

This Resource supports the Read, Update, and Delete operations. Create is supported through the NetworkPortTemplateCollection Resource.

5.16.10 NetworkPortTemplateCollection Resource

5137 A NetworkPortTemplateCollection Resource represents the Collection of

NetworkPortTemplates within a Provider and follows the Collection pattern defined in clause

5.5.12. This Resource shall be serialized as follows:

JSON serialization:

```
5141
              { "resourceURI":
5142
                   "http://schemas.dmtf.org/cimi/1/NetworkPortTemplateCollection",
5143
                "id": string,
5144
                "count": number,
5145
                "networkPortTemplates": [
5146
                   { "resourceURI": "http://schemas.dmtf.org/cimi/1/NetworkPortTemplate",
5147
                     "id": string,
5148
                     ... remaining NetworkPortTemplate attributes ...
5149
                  }, +
5150
                ], ?
5151
                "operations": [ { "rel": "add", "href": string } ? ]
5152
                 . . .
5153
```

XML serialization:

```
5155
              <Collection
5156
                  resourceURI="http://schemas.dmtf.org/cimi/1/NetworkPortTemplateCollection"
5157
                  xmlns="http://schemas.dmtf.org/cimi/1">
5158
                <id> xs:anyURI </id>
5159
                <count> xs:integer </count>
5160
                <NetworkPortTemplate>
5161
                  <id> xs:anyURI </id>
5162
                  ... remaining NetworkPortTemplate attributes ...
5163
                </NetworkPortTemplate> *
5164
                <operation rel="add" href="xs:anyURI"/> ?
5165
                <xs:any>*
5166
              </Collection>
```

5.16.10.1 Operations

5168 This Resource supports the Read and Update operations. Creation of new NetworkPortTemplate

5169 Resources is supported by the way of a POST to the "add" operation's URI as described in clause

5170 4.2.1.1.

5171 **5.16.11 NetworkPortConfiguration Resource**

The set of configuration values representing the information needed to create a NetworkPort with certain characteristics. Table 42 describes the NetworkPortConfiguration attributes.

5174

5176

5167

Table 42 - NetworkPortConfiguration attributes

Name	Network	PortConfiguration
Type URI	http://schemas.dmtf.org/cimi/1/NetworkPortConfiguration	
Attribute	Type	Description
portType	string	A port is used as an Access port (a member of the network) or a Trunk port that becomes a transport for multiple networks. Allowable values include: ACCESS: a member of a network. TRUNK: transport more than one network. Constraints: Provider: support mandatory; mutable
		Consumer: support mandatory; read-write
classOfService	string	The Provider-supported category associated with a collection of attributes characterizing a level of a quality experience Example values: GOLD: High bandwidth, low latency, low jitter SILVER: An improved service experience over bronze for voice or video traffic BRONZE: Best effort The list of possible values, and their implied quality of service, is out of scope of this specification. Constraints: Provider: support mandatory; mutable Consumer: support mandatory; read-write

5175 The following pseudo-schemas describe the serialization of the Resource in both JSON and XML:

JSON media type: application/json

```
5178
              { "resourceURI": "http://schemas.dmtf.org/cimi/1/NetworkPortConfiguration",
5179
                "id": string,
5180
                "name": string, ?
5181
                "description": string, ?
5182
                "created": string, ?
5183
                "updated": string, ?
5184
                "properties": { string: string, + }, ?
5185
                "portType": string, ?
5186
                "classOfService": string, ?
5187
                "operations": [
5188
                   { "rel": "edit", "href": string }, ?
5189
                   { "rel": "delete", "href": string } ?
```

```
5190 ] ?
5191 ...
5192 }
```

5193 XML media type: application/xml

XML serialization:

5194

5208

5211

```
5195
              <NetworkPortConfiguration xmlns="http://schemas.dmtf.org/cimi/1">
5196
                <id> xs:anyURI </id>
5197
                <name> xs:string </name> ?
5198
                <description> xs:string </description> ?
5199
                <created> xs:dateTime </created> ?
5200
                <updated> xs:dateTime </updated> ?
5201
                property key="xs:string"> xs:string  *
5202
                <portType> xs:string </portType> ?
5203
                <classOfService> xs:string </classOfService> ?
5204
                <operation rel="edit" href="xs:anyURI"/> ?
5205
                <operation rel="delete" href="xs:anyURI"/> ?
5206
                <xs:anv>*
5207
              </NetworkPortConfiguration>
```

5.16.11.1 Operations

5209 This Resource supports the Read, Update, and Delete operations. Create is supported through the 5210 NetworkPortConfigurationCollection Resource.

5.16.12 NetworkPortConfigurationCollection Resource

5212 A NetworkPortConfigurationCollection Resource represents the Collection of
5213 NetworkPortConfigurations within a Provider and follows the Collection pattern defined in
5214 clause 5.5.12. This Resource shall be serialized as follows:

```
5216
              { "resourceURI":
5217
                  "http://schemas.dmtf.org/cimi/1/NetworkPortConfigurationCollection",
5218
                "id": string,
5219
                "count": number,
5220
                "networkPortConfigurations": [
5221
                   { "resourceURI": "http://schemas.dmtf.org/cimi/1/NetworkPortConfiguration",
5222
                    "id": string,
5223
                     ... remaining NetworkPortConfiguration attributes ...
5224
                  }, +
5225
                1, ?
5226
                "operations": [ { "rel": "add", "href": string } ? ]
5227
```

5229 XML serialization:

}

5228

5242

5246

5247

5248

5249

5250

5251

5252

5253

5254 5255

5256

5257

5258 5259

5260

```
5230
              <Collection
5231
              resourceURI="http://schemas.dmtf.org/cimi/1/NetworkPortConfigurationCollection"
5232
                  xmlns="http://schemas.dmtf.org/cimi/1">
5233
                <id> xs:anyURI </id>
5234
                <count> xs:integer </count>
5235
                <NetworkPortConfiguration>
5236
                  <id> xs:anyURI </id>
5237
                  ... remaining NetworkPortConfiguration attributes ...
5238
                </NetworkPortConfiguration> *
5239
                <operation rel="add" href="xs:anyURI"/> ?
5240
                <xs:any>*
5241
              </Collection>
```

5.16.12.1 Operations

- 5243 This Resource supports the Read and Update operations. Creation of new
- 5244 NetworkPortConfiguration Resources is supported by the way of a POST to the "add"
- 5245 operation's URI as described in clause 4.2.1.1.

5.16.13 Address Resource

An Address represents an IP address, and its associated metadata, for a particular Network. If a Consumer creates an Address Resource, it is the semantic equivalent of asking for a static IP address that can then be associated with Resources at a later point in time. Addresses that are manually created by Consumers shall not be deleted automatically if the Resource (e.g., a Machine) that is using that Address is deleted because these manually created Addresses are expected to have a lifetime that is different from the Resources that use them. Addresses that are created by Providers on the Consumer's behalf shall be deleted at the Provider's discretion. In particular, the Provider shall delete Addresses that it created on behalf of the Consumer if the Resource that is using that Address is deleted or if the Address becomes disassociated from the Resource.

Addresses that are created by Providers may be converted to ones that are under the Consumer's control (i.e., are not deleted until explicitly requested by the Consumer) by changing the "allocation" attribute from "dynamic" to "static," if this feature supported by Providers.

Table 43 describes the Address attributes.

Table 43 – Address attributes

Name	Address	Address	
Type URI	http://sch	http://schemas.dmtf.org/cimi/1/Address	
Attribute	Type	Description	
ip	string	The IP address assigned to a virtual interface.	
		Constraints:	
		Provider: support mandatory; mutable	
		Consumer: support mandatory; read-write	
hostname	string	The DNS resolvable name associated with this network interface.	
		Constraints:	
		Provider: support optional; mutable	

Name	Address	Address		
Type URI	http://sch	nemas.dmtf.org/cimi/1/Address		
Attribute	Туре	Description		
		Consumer: support optional; read-write		
allocation	string	The value is either "dynamic" or "static". Expresses whether this Address is controlled		
		by the Provider or Consumer.		
		Constraints:		
		Provider: support mandatory; mutable		
		Consumer: support mandatory; read-only		
defaultGateway	string	An IP address of a router that serves other networks.		
		Constraints:		
		Provider: support optional; mutable		
		Consumer: support optional; read-write		
dns	string[]	The IP addresses of the Domain Name Services for host name to IP resolution.		
		Constraints:		
		Provider: support optional; mutable		
		Consumer: support optional; read-write		
protocol	string	The selected network protocol, such as IPv4 or IPv6.		
		Constraints: Provider: support mandatory; mutable		
		Consumer: support mandatory; read-write		
mask	string	The network mask associated with this Address.		
IIIask	Suring	Constraints:		
		Provider: support optional; mutable		
		Consumer: support optional; read-write		
network	ref	A reference to the Network with which this Address is associated.		
HOLWOIK	101	Constraints:		
		Provider: support mandatory; mutable		
		Consumer: support mandatory; read-write		
resource	ref	A reference to the Resource that is using this Address.		
		Constraints:		
		Provider: support mandatory; mutable		
		Consumer: support mandatory; read-only		
	1			

When implementing or using Address, Providers and Consumers shall adhere to the syntax and semantics of its attributes as described in the above table as well as in the table describing related Collections. Both Consumer and Provider shall serialize this Resource as described below. The following pseudo-schemas (see notation in 1.3) describe the serialization of the Resource in both JSON and XML.

JSON media type: application/json

JSON serialization:

5261

5262

5263

5264

5265

```
5267
              { "resourceURI": "http://schemas.dmtf.org/cimi/1/Address",
5268
                "id": string,
5269
                "name": string, ?
5270
                "description": string, ?
5271
                "created": string, ?
5272
                "updated": string, ?
5273
                "properties": { string: string, + }, ?
5274
                "ip": string,
5275
                "hostname": string, ?
5276
                "allocation": string,
5277
                "defaultGateway": string, ?
5278
                "dns": [ string, + ], ?
```

```
5279
                 "protocol": string,
5280
                 "mask": string, ?
5281
                 "network": { "href": string },
5282
                 "resource": { "href": string }, ?
5283
                 "operations": [
5284
                   { "rel": "edit", "href": string }, ?
5285
                   { "rel": "delete", "href": string } ?
5286
                 1 ?
5287
                 . . .
5288
```

XML media type: application/xml

XML serialization:

5289

5290

5311

5314

```
5291
              <Address xmlns="http://schemas.dmtf.org/cimi/1">
5292
                <id> xs:anyURI </id>
5293
                <name> xs:string </name> ?
5294
                <description> xs:string </description> ?
5295
                <created> xs:dateTime </created> ?
5296
                <updated> xs:dateTime </updated> ?
5297
                property key="xs:string"> xs:string  *
5298
                <ip> xs:string </ip>
5299
                <hostname> xs:string </hostname> ?
5300
                <allocation> xs:string </allocation>
5301
                <defaultGateway> xs:string </defaultGateway> ?
5302
                <dns> xs:string </dns> *
5303
                ocol> xs:string 
5304
                <mask> xs:string </mask> ?
5305
                <network href="xs:anyURI"/>
5306
                <resource href="xs:anyURI"/> ?
5307
                <operation rel="edit" href="xs:anyURI"/> ?
5308
                <operation rel="delete" href="xs:anyURI"/> ?
5309
                <xs:any>*
5310
              </Address>
```

5.16.13.1 Operations

This Resource supports the Read, Update, and Delete operations. Create is supported through the AddressCollection Resource.

5.16.14 AddressCollection Resource

An AddressCollection Resource represents the Collection of Addresses within a Provider that are owned/managed by the Consumer or Provider and follows the Collection pattern defined in clause 5.5.12. This Resource shall be serialized as follows:

JSON serialization:

5318

5331

5343

5344

5345

5346

5347

5348

```
5319
              { "resourceURI": "http://schemas.dmtf.org/cimi/1/AddressCollection",
5320
                "id": string,
5321
                "count": number,
5322
                "addresses": [
5323
                  { "resourceURI": "http://schemas.dmtf.org/cimi/1/Address",
5324
                     "id": string,
5325
                     ... remaining Address attributes ...
5326
                  }, +
5327
                ], ?
5328
                "operations": [ { "rel": "add", "href": string } ? ]
5329
5330
```

XML serialization:

```
5332
              <Collection resourceURI="http://schemas.dmtf.org/cimi/1/AddressCollection"
5333
                  xmlns="http://schemas.dmtf.org/cimi/1">
5334
                <id> xs:anyURI </id>
5335
                <count> xs:integer </count>
5336
                <Address>
5337
                  <id> xs:anyURI </id>
5338
                   ... remaining Address attributes ...
5339
                </Address> *
5340
                <operation rel="add" href="xs:anyURI"/> ?
5341
                <xs:anv>*
5342
              </Collection>
```

5.16.14.1 Operations

NOTE The "add" operation requires that an AddressTemplate be used (see 4.2.1.1).

5.16.15 AddressTemplate Resource

This Resource captures the configuration values for realizing an Address. An AddressTemplate may be used to create multiple Addresses. Table 44 describes the AddressTemplate attributes.

Table 44 – AddressTemplate attributes

Name	Address	AddressTemplate	
Type URI	http://scl	http://schemas.dmtf.org/cimi/1/AddressTemplate	
Attribute	Туре	Description	
ip	string	The IP address assigned to a virtual interface.	
		Constraints:	
		Provider: support mandatory; mutable	
		Consumer: support mandatory; read-write	
hostname	string	The DNS resolvable name associated with this network interface.	
		Constraints:	
		Provider: support optional: mutable	

Name	Address	AddressTemplate	
Type URI	http://sch	nemas.dmtf.org/cimi/1/AddressTemplate	
Attribute	Туре	Description	
		Consumer: support optional; read-write	
allocation	string	A value of either "dynamic" or "static". Expresses whether this address is controlled by	
		the Provider or Consumer.	
		Constraints:	
		Provider: support mandatory; mutable	
		Consumer: support mandatory; read-only	
defaultGateway	string	An IP address of a router that serves other networks.	
		Constraints:	
		Provider: support optional; mutable	
		Consumer: support optional; read-write	
dns	string[]	The IP addresses of the Domain Name Services for host name to IP resolution.	
		Constraints:	
		Provider: support optional; mutable	
		Consumer: support optional; read-write	
protocol	string	The selected network protocol, such as IPv4 or IPv6.	
		Constraints:	
		Provider: support mandatory; mutable	
		Consumer: support mandatory; read-write	
mask	string	The network mask associated with this Address.	
		Constraints:	
		Provider: support optional; mutable	
		Consumer: support optional; read-write	
network	ref	A reference to the Network with which this Address is associated.	
		Constraints:	
		Provider: support mandatory; mutable	
		Consumer: support mandatory; read-write	

When implementing or using AddressTemplate, Providers and Consumers shall adhere to the syntax and semantics of its attributes as described in the above table as well as in the table describing the related Collection. Both Consumer and Provider shall serialize this Resource as described below. The following pseudo-schemas (see notation in 1.3) describe the serialization of the Resource in both JSON and XML.

The following pseudo-schemas describe the serialization of the Resource in both JSON and XML:

JSON media type: application/json

JSON serialization:

5349

5350

5351 5352

53535354

5355

```
5357
              { "resourceURI": "http://schemas.dmtf.org/cimi/1/AddressTemplate",
5358
                "id": string,
5359
                "name": string, ?
5360
                "description": string, ?
5361
                "created": string, ?
5362
                "updated": string, ?
5363
                "properties": { string: string, + }, ?
5364
                "ip": string,
5365
                "hostname": string, ?
5366
                "allocation": string,
5367
                "defaultGateway": string, ?
5368
                "dns": [ string, + ], ?
```

```
5369
                 "protocol": string,
5370
                 "mask": string, ?
5371
                 "network": { "href": string },
5372
                 "operations": [
5373
                   { "rel": "edit", "href": string }, ?
5374
                   { "rel": "delete", "href": string } ?
5375
                 1 ?
5376
                 . . .
5377
```

XML media type: application/xml

XML serialization:

5378

5379

5399

5402

```
5380
              <AddressTemplate xmlns="http://schemas.dmtf.org/cimi/1">
5381
                <id> xs:anyURI </id>
5382
                <name> xs:string </name> ?
5383
                <description> xs:string </description> ?
5384
                <created> xs:dateTime </created> ?
5385
                <updated> xs:dateTime </updated> ?
5386
                property key="xs:string"> xs:string  *
5387
                <ip> xs:string </ip>
5388
                <hostname> xs:string </hostname> ?
5389
                <allocation> xs:string </allocation>
5390
                <defaultGateway> xs:string </defaultGateway>
5391
                <dns> xs:string </dns> +
5392
                ocol> xs:string 
5393
                <mask> xs:string </mask>
5394
                <network href="xs:anyURI"/>
5395
                <operation rel="edit" href="xs:anyURI"/> ?
5396
                <operation rel="delete" href="xs:anyURI"/> ?
5397
                <xs:any>*
5398
             </AddressTemplate>
```

5.16.15.1 Operations

This Resource supports the Read, Update, and Delete operations. Create is supported through the AddressTemplateCollection Resource.

5.16.16 AddressTemplateCollection Resource

An AddressTemplateCollection Resource represents the Collection of AddressTemplate
Resources within a Provider and follows the Collection pattern defined in clause 5.5.12. This Resource
shall be serialized as follows:

JSON serialization:

5406

5419

5432

```
5407
              {-"resourceURI": "http://schemas.dmtf.org/cimi/1/AddressTemplateCollection",
5408
                "id": string,
5409
                "count": number,
5410
                "addressTemplates": [
5411
                   { "resourceURI": "http://schemas.dmtf.org/cimi/1/AddressTemplate",
5412
                     "id": string,
5413
                    ... remaining AddressTemplate attributes ...
5414
                  }, +
5415
                ], ?
5416
                "operations": [ { "rel": "add", "href": string } ? ]
5417
5418
```

XML serialization:

```
5420
              <Collection
5421
                  resourceURI="http://schemas.dmtf.org/cimi/1/AddressTemplateCollection"
5422
                  xmlns="http://schemas.dmtf.org/cimi/1">
5423
                <id> xs:anyURI </id>
5424
                <count> xs:integer </count>
5425
                <AddressTemplate>
5426
                  <id> xs:anyURI </id>
5427
                   ... remaining AddressTemplate attributes ...
5428
                </AddressTemplate> *
5429
                <operation rel="add" href="xs:anyURI"/> ?
5430
                <xs:anv>*
5431
              </Collection>
```

5.16.16.1 Operations

- This Resource supports the Read and Update operations. Creation of new AddressTemplate
 Resources is supported by the way of a POST to the "addLink" URI as described in clause 4.2.1.1.
- 5435 **5.16.17 ForwardingGroup Resource**
- 5436 A ForwardingGroup represents a collection of Networks that route to each other.
- Networks in a ForwardingGroup should all have the same "networkType" attributes, which
 prevents a Network with a "private" networkType attribute from being publicly forwarded because it is a
- member of a ForwardingGroup that also contains Networks with a "public" networkType attribute.
- Providers shall not allow two Networks to be forwardable to each other unless they are explicitly connected by being part of a common ForwardingGroup.
- 5442 Table 45 describes the ForwardingGroup attributes.

5443

5444

5445

5446

5447

5448

5449

5450

5467

5468

Table 45 – ForwardingGroup attributes

Name	ForwardingGroup		
Type URI	http://schemas.dmtf.org/cimi/1/ForwardingGroup		
Attribute	Туре	Description	
networks	collection	A reference to the list of references to the Networks in this ForwardingGroup.	
	[Forwarding	Constraints:	
	Group	Provider: support mandatory; mutable	
	Network]	Consumer: support mandatory; read-only	

When implementing or using ForwardingGroup, Providers and Consumers shall adhere to the syntax and semantics of its attributes as described in the above table as well as in the tables describing embedded Resources or related Collections. Both Consumer and Provider shall serialize this Resource as described below. The following pseudo-schemas (see notation in 1.3) describe the serialization of the Resource in both JSON and XML.

JSON media type: application/json

JSON serialization:

```
5451
              { "resourceURI": "http://schemas.dmtf.org/cimi/1/ForwardingGroup",
5452
                "id": string,
5453
                "name": string, ?
5454
                "description": string, ?
5455
                "created": string, ?
5456
                "updated": string, ?
5457
                "properties": { string: string, + }, ?
5458
                "networks": [
5459
                  { "href": string }, +
5460
5461
                "operations": [
5462
                  { "rel": "edit", "href": string }, ?
5463
                  { "rel": "delete", "href": string } ?
5464
                1 ?
5465
5466
```

XML media type: application/xml

XML serialization:

```
5469
              <ForwardingGroup xmlns="http://schemas.dmtf.org/cimi/1">
5470
                <id> xs:anyURI </id>
5471
                <name> xs:string </name> ?
5472
                <description> xs:string </description> ?
5473
                <created> xs:dateTime </created> ?
5474
                <updated> xs:dateTime </updated> ?
5475
                property key="xs:string"> xs:string  *
5476
                <network href="xs:anyURI"> *
```

5481 **5.16.17.1 Collections**

5482

5483

5487

The following clauses describe the Collection Resources owned by ForwardingGroups.

5.16.17.1.1 ForwardingGroupNetworkCollection Resource

The Resource type for each item of this Collection is "ForwardingGroupNetwork" defined in Table 46:

5486 Table 46 – ForwardingGroupNetwork attributes

Name	Forwardi	ForwardingGroupNetwork	
Type URI	http://sch	http://schemas.dmtf.org/cimi/1/ForwardingGroupNetwork	
Attribute	Туре	Description	
network	ref	A reference to a Network in the ForwardingGroup.	
		Constraints:	
		Provider: support mandatory; mutable	
		Consumer: support mandatory; read-write	

```
5488
              { "resourceURI":
5489
                  "http://schemas.dmtf.org/cimi/1/ForwardingGroupNetworkCollection",
5490
                "id": string,
5491
                "count": number,
5492
                "forwardingGroupNetworks": [
5493
                  { "resourceURI": "http://schemas.dmtf.org/cimi/1/ForwardingGroupNetwork",
5494
                    "id": string,
5495
                    "name": string, ?
5496
                    "description": string, ?
5497
                    "created": string, ?
5498
                    "updated": string, ?
5499
                    "properties": { string: string, + }, ?
5500
                    "network": { "href": string },
5501
                    "operations": [
5502
                       { "rel": "edit", "href": string }, ?
5503
                      { "rel": "delete", "href": string } ?
5504
                    1 ?
5505
                     . . .
5506
                  }, +
5507
                ], ?
5508
                "operations": [ { "rel": "add", "href": string } ? ]
5509
```

```
5511 XML serialization:
```

}

5510

5532

5535

5539

```
5512
              <Collection
5513
               resourceURI="http://schemas.dmtf.org/cimi/1/ForwardingGroupNetworkCollection"
5514
                  xmlns="http://schemas.dmtf.org/cimi/1">
5515
                <id> xs:anyURI </id>
5516
                <count> xs:integer </count>
5517
                <ForwardingGroupNetwork>
5518
                  <id> xs:anyURI </id>
5519
                  <name> xs:string </name> ?
5520
                  <description> xs:string </description> ?
5521
                  <created> xs:dateTime </created> ?
5522
                  <updated> xs:dateTime </updated> ?
5523
                  property key="xs:string"> xs:string  *
5524
                  <network href="xs:anyURI"/>
5525
                  <operation rel="edit" href="xs:anyURI"/> ?
5526
                  <operation rel="delete" href="xs:anyURI"/> ?
5527
                  <xs:anv>*
5528
                </ForwardingGroupNetwork> *
5529
                <operation rel="add" href="xs:anyURI"/> ?
5530
                <xs:anv>*
5531
              </Collection>
```

5.16.17.2 Operations

This Resource supports the Read, Update, and Delete operations. Create is supported through the ForwardingGroupCollection Resource.

5.16.18 ForwardingGroupCollection Resource

A ForwardingGroupCollection Resource represents the Collection of ForwardingGroups within a Provider and follows the Collection pattern defined in clause 5.5.12. This Resource shall be serialized as follows:

```
5540
              { "resourceURI": "http://schemas.dmtf.org/cimi/1/ForwardingGroupCollection",
5541
                "id": string,
5542
                "count": number,
5543
                "forwardingGroups": [
5544
                   { "resourceURI": "http://schemas.dmtf.org/cimi/1/ForwardingGroup",
5545
                     "id": string,
5546
                     ... remaining ForwardingGroup attributes ...
5547
                  }, +
5548
                ], ?
```

```
5549 "operations": [ { "rel": "add", "href": string } ? ]
5550 ...
5551 }
```

5552

5565

5567

5572

5573

5574

5575

5576

5578

```
5553
              <Collection
5554
                  resourceURI="http://schemas.dmtf.org/cimi/1/ForwardingGroupCollection"
5555
                  xmlns="http://schemas.dmtf.org/cimi/1">
                <id> xs:anyURI </id>
5556
5557
                <count> xs:integer </count>
5558
                <ForwardingGroup>
5559
                  <id> xs:anyURI </id>
5560
                  ... remaining ForwardingGroup attributes ...
5561
                </ForwardingGroup> *
5562
                <operation rel="add" href="xs:anyURI"/> ?
5563
                <xs:any>*
5564
              </Collection>
```

5.16.18.1 Operations

5566 NOTE The "add" operation requires that a ForwardingGroupTemplate be used (see 4.2.1.1).

5.16.19 ForwardingGroupTemplate Resource

This Resource captures the configuration values for realizing a ForwardingGroup. A

ForwardingGroupTemplate may be used to create multiple ForwardingGroups. Table 47

describes the ForwardingGroupTemplate attributes.

5571 Table 47 – ForwardingGroupTemplate attributes

Name	ForwardingGroupTemplate		
Type URI	http://schema	http://schemas.dmtf.org/cimi/1/ForwardingGroupTemplate	
Attribute	Туре	Type Description	
networks	ref[]	An array of references to the Networks in this ForwardingGroup. Array item name: network Constraints: Provider: support mandatory; mutable Consumer: support mandatory; read-write	

When implementing or using ForwardingGroupTemplate, Providers and Consumers shall adhere to the syntax and semantics of its attributes as described in the above table as well as in the tables describing referred Resources. Both Consumer and Provider shall serialize this Resource as described below. The following pseudo-schemas (see notation in 1.3) describe the serialization of the Resource in both JSON and XML.

5577 **JSON media type:** application/json

```
5582
                 "description": string, ?
5583
                "created": string, ?
5584
                "updated": string, ?
5585
                "properties": { string: string, + }, ?
5586
                "networks": [
5587
                   { "href": string }, +
5588
5589
                "operations": [
5590
                   { "rel": "edit", "href": string }, ?
5591
                  { "rel": "delete", "href": string } ?
5592
                ] ?
5593
5594
```

XML serialization:

5595

5596

5609

5612

```
5597
              <ForwardingGroupTemplate xmlns="http://schemas.dmtf.org/cimi/1">
5598
                <id> xs:anyURI </id>
5599
                <name> xs:string </name> ?
5600
                <description> xs:string </description> ?
5601
                <created> xs:dateTime </created> ?
5602
                <updated> xs:dateTime </updated> ?
5603
                property key="xs:string"> xs:string  *
5604
                <network href="xs:anyURI"> *
5605
                <operation rel="edit" href="xs:anyURI"/> ?
5606
                <operation rel="delete" href="xs:anyURI"/> ?
5607
                <xs:any>*
5608
              </ForwardingGroupTemplate>
```

5.16.19.1 Operations

This Resource supports the Read, Update, and Delete operations. Create is supported through the ForwardingGroupTemplateCollection Resource.

5.16.20 ForwardingGroupTemplateCollection Resource

A ForwardingGroupTemplateCollection Resource represents the Collection of
ForwardingGroupTemplate Resources within a Provider and follows the Collection pattern defined
in clause 5.5.12. This Resource shall be serialized as follows:

```
5620
                "count": number,
5621
                "forwardingGroupTemplates": [
5622
                  { "resourceURI": "http://schemas.dmtf.org/cimi/1/ForwardingGroupTemplate",
5623
                     "id": string,
5624
                     ... remaining ForwardingGroupTemplate attributes ...
5625
5626
                ], ?
5627
                "operations": [ { "rel": "add", "href": string } ? ]
5628
5629
```

5630

```
5631
              <Collection
5632
               resourceURI="http://schemas.dmtf.org/cimi/1/ForwardingGroupTemplateCollection"
5633
                  xmlns="http://schemas.dmtf.org/cimi/1">
5634
                <id> xs:anyURI </id>
5635
                <count> xs:integer </count>
5636
                <ForwardingGroupTemplate>
5637
                  <id> xs:anyURI </id>
5638
                   ... remaining ForwardingGroupTemplate attributes ...
5639
                </ForwardingGroupTemplate> *
5640
                <operation rel="add" href="xs:anyURI"/> ?
5641
                <xs:anv>*
5642
              </Collection>
```

5.16.20.1 Operations

5644 This Resource supports the Read and Update operations. Creation of new

ForwardingGroupTemplate Resources is supported by the way of a POST to the "add" operation's

5646 URI as described in clause 4.2.1.1.

5.17 Monitoring Resources and relationships

Figure 6 illustrates the Resources involved in tracking the progress of operations, as well as, metering and monitoring the status of other Resources. Although this drawing is in the style of a Resource Relationship diagram, the use of UML is neither rigorous nor normative.

5651

5643

5645

5647

5648

5649

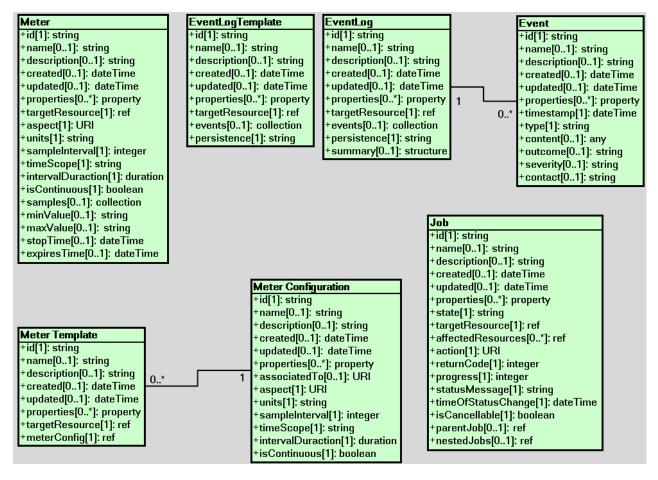


Figure 6 - Monitoring Resources

5.17.1 Job Resource

This Resource represents a process (i.e., a sequence of one or more operations directed to accomplish a specific goal) that is performed by the Provider.

If a Provider supports exposing Job Resources to Consumers, each request from a Consumer that would result in a change to the environment shall result in a Job Resource being created and an absolute URI reference to that Job Resource shall be made available to the requesting Consumer. Providers may create additional Job Resources for Provider-initiated operations if the Provider chooses to expose these Jobs to Consumers.

If a Job is not completed successfully (e.g., it is in the FAILED or STOPPED state), this specification does not place any requirements on the Provider to ensure that the affected Resources are left in certain states. Based on the environmental conditions at that time, the Provider might choose to "undo" any impact of the operation; simply halt processing; attempt some kind of "cleanup" action; or choose to do something else. However, Providers shall list all Resources impacted by the Job in the "affectedResources" attribute, thus allowing Consumers an opportunity to examine the state of each Resource themselves. In cases where a Resource has been deleted, references to that Resource shall not appear in the "affectedResources" attribute.

The Job Resource allows for nesting of Jobs. The determination of when a single operation is converted into multiple nested Jobs is out of scope of this specification. However, if there are nested Jobs, the top-most Job Resource shall report the overall status of all Jobs and shall only be in a

5672 "SUCCESS" state if all nested Jobs are also in "SUCCESS" state. If nested Jobs are created, there is 5673

no requirement for the top-most Job Resource to reference all affected Resources in its

5674 "affectedResources" attribute. The Consumer needs to traverse the entire set of nested Jobs to 5675 determine the complete list of Resources impacted by the Jobs.

5676 Table 48 describes the Job attributes.

Table 48 - Job attributes

Name	Job	
Type URI	http://sche	emas.dmtf.org/cimi/1/Job
Attribute	Туре	Description
state	string	The state of the process associated with this operation. Allowable values include: QUEUED: Indicates that the operation has not yet begun processing. RUNNING: Indicates that the operation is still being executed. FAILED: Indicates that the operation failed to be completed successfully. SUCCESS: Indicates that the operation was successfully completed. STOPPING: Indicates that the operation is in the process of being stopped. STOPPED: Indicates that the operation was stopped before completion. The operations that result in transitions to the above defined states are defined in clause 5.17.1.1 Constraints: Provider: support mandatory; mutable
targetResource	ref	Consumer: support mandatory; read-only A reference to the top-level Resource upon which the operation is being performed. Typically, this Resource would be the Resource on which the operation was invoked. Note that if an "add" Job is executed against a "Collection" Resource (e.g., MachineCollection), the targetResource attribute shall reference the Collection Resource as that is the Resource on which the operation was performed. Additionally, the newly created Resource shall appear in the "affectedResources" attribute. Constraints: Provider: support mandatory; immutable Consumer: support mandatory; read-only
affectedResources	ref[]	A list of references to Resources that have been impacted by this Job. Note that this list shall always contain the "targetResource" reference. Array item name: affectedResource Constraints: Provider: support mandatory; mutable Consumer: support mandatory; read-only
action	URI	A URI that indicates the type of action being performed. Constraints: Provider: support mandatory; immutable Consumer: support mandatory; read-only
returnCode	integer	The operation return code. The specific value is specific to the implementation. Values in the range of 0 to 9999 are reserved for use by this specification. Constraints: Provider: support mandatory; mutable Consumer: support mandatory; read-only
progress	integer	An integer value in the range 0 100 that indicates the progress of this Job. This value shall be 100 if the Job is no longer executing, regardless of the outcome. Constraints: Provider: support mandatory; mutable Consumer: support mandatory; read-only
statusMessage	string	A human-readable string that provides information about the operation. It is used to further qualify or provide additional information about the current status of the operation. For example, this attribute may indicate the reason why the operation

Name	Job		
Type URI	http://scher	http://schemas.dmtf.org/cimi/1/Job	
Attribute	Туре	Description	
		failed, or whether the operation was cancelled by the Consumer or the Provider.	
		Constraints:	
		Provider: support mandatory; mutable	
		Consumer: support mandatory; read-only	
timeOfStatusChange	dateTime	A timestamp indicating the last time that the status of the operation changed.	
		Constraints:	
		Provider: support mandatory; mutable	
		Consumer: support mandatory; read-only	
parentJob	ref	A reference to the Job of which this Resource is a subordinate.	
		Constraints:	
		Provider: support mandatory; immutable	
		Consumer: support mandatory; read-only	
nestedJobs	ref[]	An array of references to a set of subordinate Job Resources.	
		Array item name: nestedJob	
		Constraints:	
		Provider: support mandatory; mutable	
		Consumer: support mandatory; read-only	

When implementing or using Job, Providers and Consumers shall adhere to the syntax and semantics of its attributes as described in the above table as well as in the tables describing referred Resources or related Collections. Both Consumer and Provider shall serialize this Resource as described below. The following pseudo-schemas (see notation in 1.3) describe the serialization of the Resource in both JSON and XML.

JSON media type: application/json

JSON serialization:

5678

5679

5680

5681 5682

5683

```
5685
              { "resourceURI": "http://schemas.dmtf.org/cimi/1/Job",
5686
                "id": string,
5687
                "name": string, ?
5688
                "description": string, ?
5689
                "created": string, ?
5690
                "updated": string, ?
5691
                "properties": { string: string, + }, ?
5692
                "state": string,
                "targetResource": { "href": string },
5693
5694
                "affectedResources": [ { "href": string }, + ],
5695
                "action": string,
5696
                "returnCode": number,
                "progress": number,
5697
5698
                "statusMessage": string,
5699
                "timeOfStatusChange": date,
5700
                "parentJob": { "href": string }, ?
5701
                "nestedJobs": [
5702
                   { "href": string }, +
5703
                ], ?
5704
                "operations": [
```

XML serialization:

5712

```
5713
             <Job xmlns="http://schemas.dmtf.org/cimi/1">
5714
               <id> xs:anyURI </id>
5715
               <name> xs:string </name> ?
5716
               <description> xs:string </description> ?
5717
               <created> xs:dateTime </created> ?
5718
               <updated> xs:dateIime </updated> ?
5719
               property key="xs:string"> xs:string  *
5720
               <state> xs:string </state>
5721
               <targetResource href="xs:anvURI"/>
5722
               <affectedResource href="xs:anyURI"/> +
5723
               <action> xs:anvURI </action>
5724
               <returnCode> xs:integer </returnCode>
5725
               5726
               <statusMessage> xs:string </statusMessage>
5727
               <timeOfStatusChange> xs:dateTime </timeOfStatusChange>
5728
               <parentJob href="xs:anyURI"/> ?
5729
               <nestedJob href="xs:anyURI"/> *
5730
               <operation rel="edit" href="xs:anyURI"/> ?
5731
               <operation rel="delete" href="xs:anyURI"/> ?
5732
               <operation rel="http://schemas.dmtf.org/cimi/1/action/stop"</pre>
5733
             href="xs:anyURI"/> ?
5734
               <xs:any>*
5735
             </Job>
```

5.17.1.1 Operations Resource

- This Resource supports the Read, Update, and Delete operations. Deleting a Job that is in the "RUNNING" state shall be the equivalent of first stopping the Job and then deleting it. A request to delete a running Job that does not support the "stop" action shall fail.
- 5740 The following custom operations are also defined:
- 5741 **stop**

5736

5742 /link@rel: http://schemas.dmtf.org/cimi/1/action/stop

- 5743 This operation shall stop a Job.
- 5744 Input parameters: None.
- 5745 Output parameters: None.
- 5746 During the processing of this operation, the Job shall be in the "STOPPING" state.
- 5747 Upon successful completion of this operation, the Job shall be in the "STOPPED" state.
- 5748 HTTP protocol
- To stop a Job, a POST is sent to the "http://schemas.dmtf.org/cimi/1/action/stop" URI of the Job where the HTTP request body shall be as described below.
- 5751 **JSON media type:** application/json
- 5752 **JSON serialization:**

- XML media type: application/xml
- 5759 XML serialization

- 5765 Upon successful processing of the request, the HTTP response body may be empty.
- 5766 5.17.2 JobCollection Resource
- A JobCollection Resource represents the Collection of Jobs within a Provider and follows the Collection pattern defined in clause 5.5.12. This Resource shall be serialized as follows:
- 5769 JSON serialization:

```
5770
              { "resourceURI": "http://schemas.dmtf.org/cimi/1/JobCollection",
5771
                "id": string,
5772
                "count": integer,
5773
                "jobs": [
5774
                   { "resourceURI": "http://schemas.dmtf.org/cimi/1/Job",
5775
                     "id": string,
5776
                     ... remaining Job attributes ...
5777
                   }, +
5778
                ] ?
```

```
5779 ...
5780 }
```

```
5782
              <Collection resourceURI="http://schemas.dmtf.org/cimi/1/JobCollection"
5783
                  xmlns="http://schemas.dmtf.org/cimi/1">
5784
                <id> xs:anyURI </id>
5785
                <count> xs:integer </count>
5786
                <Job>
5787
                  <id> xs:anyURI </id>
5788
                  ... remaining Job attributes ...
5789
                </Job> *
5790
                <xs:any>*
5791
              </Collection>
```

5.17.3 Meter Resource

This Resource represents an available Meter of some property associated to a given Resource.

If a Meter's "targetResource" is deleted all Meters associated with that Resource shall also be
deleted. In other words, deleting a Resource-specific MetersCollection (e.g., a Machine's
MetersCollection) shall also result in the deletion of the Meters referenced from that Collection.

Table 49 describes the Meter attributes.

5798

5797

5792

5793

Table 49 - Meter attributes

Name	Meter	
Type URI	http://scher	mas.dmtf.org/cimi/1/Meter
Attribute	Туре	Description
targetResource	ref	A reference to the Resource to which the Meter is related.
		Constraints:
		Provider: support mandatory; immutable
		Consumer: support mandatory; read-only
aspect	URI	A unique identifier representing the aspect of the Resource being metered.
		Constraints:
		Provider: support mandatory; immutable
		Consumer: support mandatory; read-only
units	string	The name of the used units, e.g., kilobits per second, CPU usage percentage, etc.
		Constraints:
		Provider: support mandatory; immutable
		Consumer: support mandatory; read-only
sampleInterval	integer	The time between consecutive samples in seconds.
		Constraints:
		Provider: support mandatory; mutable
		Consumer: support mandatory; read-write
timeScope	string	The time scope to which this meter's value applies.
		Two possible values: "Point" indicates that the Meter applies to a point in time.
		"Interval" indicates that the Meter applies to a time interval. For instance, it would
		be possible to define a Meter whose purpose is to provide the daily average CPU
		usage.
		Constraints:
		Provider: support mandatory; immutable
1		Consumer: support mandatory; read-only

Name	Meter			
Type URI	http://schema	as.dmtf.org/cimi/1/Meter		
Attribute	Туре	Description		
intervalDuration	duration	The interval duration when the timeScope is set to "Interval". Possible values: hourly, daily, weekly, monthly, or yearly. Constraints: Provider: support mandatory; immutable Consumer: support mandatory; read-only		
isContinuous	boolean	This value indicates whether the Meter value is continuous or scalar. Performance Meters are an example of a linear metric. Constraints: Provider: support mandatory; immutable Consumer: support mandatory; read-only		
samples	collection [Sample]	A reference to the list of taken samples Constraints: Provider: support mandatory; mutable Consumer: support mandatory; read-only		
minValue	string	The expected minimal measure value. Constraints: Provider: support mandatory; immutable Consumer: support mandatory; read-only		
maxValue	string	The expected maximum measure value. Constraints: Provider: support mandatory; immutable Consumer: support mandatory; read-only		
stopTime	dateTime	The time from which the meter stops tracking samples. Constraints: Provider: support mandatory; mutable Consumer: support mandatory; read-write		
expiresTime	dateTime	The time from which the Meter is not monitored anymore. It implies the deletion of the Meter after this time. Note that a Meter might be deleted before this time if the Resource being metered is deleted. Constraints: Provider: support mandatory; mutable Consumer: support mandatory; read-write		

When implementing or using Meter, Providers and Consumers shall adhere to the syntax and semantics of its attributes as described in the above table as well as in the tables describing related Collections. Both Consumer and Provider shall serialize this Resource as described below. The following pseudo-schemas (see notation in 1.3) describe the serialization of the Resource in both JSON and XML.

JSON media type: application/json

JSON serialization:

5799

5800 5801

5802

5803

```
5805
              { "resourceURI": "http://schemas.dmtf.org/cimi/1/Meter",
5806
                "id": string,
5807
                "name": string, ?
5808
                "description": string, ?
5809
                "created": string, ?
5810
                "updated": string, ?
5811
                "properties": { string: string, + }, ?
5812
                "targetResource": { "href": string },
5813
                "aspect": string,
5814
                "units": string,
```

```
5815
                "sampleInterval": number,
5816
                "timeScope": string,
5817
                "intervalDuration": string,
5818
                "isContinuous": boolean,
5819
                "samples": { "href": string }, ?
5820
                "minValue": string, ?
5821
                "maxValue": string, ?
5822
                "stopTime": string, ?
5823
                "expiresTime": string, ?
5824
                "operations": [
5825
                  { "rel": "edit", "href": string }, ?
5826
                  { "rel": "delete", "href": string }, ?
5827
                  { "rel": "http://schemas.dmtf.org/cimi/1/action/start", "href": string }, ?
5828
                  { "rel": "http://schemas.dmtf.org/cimi/1/action/stop", "href": string } ?
5829
                1 ?
5830
5831
```

XML serialization:

5832

```
5834
              <Meter xmlns="http://schemas.dmtf.org/cimi/1">
5835
                <id> xs:anyURI </id>
5836
                <name> xs:string </name> ?
5837
                <description> xs:string </description> ?
5838
                <created> xs:dateTime </created> ?
5839
                <updated> xs:dateTime </updated> ?
5840
                property key="xs:string"> xs:string  *
5841
                <targetResource href="xs:anyURI"/>
5842
                <aspect> xs:anyURI </aspect>
5843
                <units> xs:string </units>
5844
                <sampleInterval> xs:integer </sampleInterval>
5845
                <timeScope> xs:string <timeScope>
5846
                <intervalDuration xs:duration </intervalDuration>
5847
                <isContinuous> xs:boolean </isContinuous>
5848
                <samples href="xs:anyURI"/> ?
5849
                <minValue> xs:string </minValue> ?
5850
                <maxValue> xs:string </maxValue> ?
5851
                <stopTime> xs:dateTime </stopTime> ?
5852
                <expiresTime> xs:dateTime </expiresTime> ?
5853
                <operation rel="edit" href="xs:anyURI"/> ?
```

5861 **5.17.3.1 Collections**

The following clauses describe the Collection resources owned by Meters.

5.17.3.1.1 SampleCollection Resource

The Resource type for each item of this Collection is "Sample", defined in Table 50:

ᄃᄋ	ᠺᠮ
JU	UJ

5866

5867 5868

5869

5870

5871

5862

5863

Table 50 – Sample attributes

Name	Sample	Sample	
Type URI	http://schei	mas.dmtf.org/cimi/1/Sample	
Attribute	Туре	Description	
timestamp	dateTime	Indicates when the measure was taken (timeScope="Point").	
		If the timeScope is "Interval", it indicates the end of the time interval.	
		Constraints:	
		Provider: support mandatory; immutable	
		Consumer: support mandatory; read-only	
value	string	Indicates the sampled value of the measure.	
		Constraints:	
		Provider: support mandatory; immutable	
		Consumer: support mandatory; read-only	

When implementing or using Sample, Providers and Consumers shall adhere to the syntax and semantics of its attributes as described in the above table as well as in the tables describing related Collections. Both Consumer and Provider shall serialize this Resource as described below. The following pseudo-schemas (see notation in 1.3) describe the serialization of the Sample Collection in both JSON and XML.

```
5872
               { "resourceURI": "http://schemas.dmtf.org/cimi/1/SampleCollection",
5873
                 "id": string,
5874
                "count": number,
5875
                "samples": [
5876
                   { "resourceURI": "http://schemas.dmtf.org/cimi/1/Sample",
5877
                     "id": string,
5878
                     "name": string, ?
5879
                     "description": string, ?
5880
                     "created": string, ?
5881
                     "updated": string, ?
5882
                     "properties": { string: string, + }, ?
5883
                     "timestamp": string,
5884
                     "value": string
```

```
5885 ...

5886 }, +

5887 ], ?

5888 ...

5889 }
```

5890

```
5891
              <Collection
5892
                  resourceURI="http://schemas.dmtf.org/cimi/1/SampleCollection"
5893
                  xmlns="http://schemas.dmtf.org/cimi/1">
5894
                <id> xs:anyURI </id>
5895
                <count> xs:integer </count>
5896
                <Sample>
5897
                  <id> xs:anyURI </id>
5898
                  <name> xs:string </name> ?
5899
                  <description> xs:string </description> ?
5900
                  <created> xs:dateTime </created> ?
5901
                  <updated> xs:dateTime </updated> ?
5902
                  property key="xs:string"> xs:string  *
5903
                  <sample timestamp="xs:dateTime" value="xs:string"/>
5904
                  <xs:any>*
5905
                </Sample> *
5906
                <xs:anv>*
5907
              </Collection>
```

5.17.3.2 Operations

- This Resource supports the Read, Update, and Delete operations. Create is supported via the MeterCollection Resource. The deletion of a Meter shall remove the Meter from the targetResource's "meter" attribute.
- The following custom operations are also defined:
- 5913 **start**

5908

- 5914 //ink@rel: http://schemas.dmtf.org/cimi/1/action/start
- 5915 This operation shall start a Meter.
- 5916 Input parameters: None.
- 5917 Output parameters: None.
- 5918 Upon successful completion of this operation, the Meter shall start recording samples related to its
- 5919 associated Resource.

5920 HTTP protocol

To start a Meter, a POST is sent to the "http://schemas.dmtf.org/cimi/1/action/start" URI of the Meter where the HTTP request body shall be as described below.

5923 **JSON media type:** application/json

5924 JSON serialization:

5930 XML media type: application/xml

XML serialization

- 5937 Upon successful processing of the request, the HTTP response body may be empty.
- 5938 **stop**

- 5939 /link@rel: http://schemas.dmtf.org/cimi/1/action/stop
- 5940 This operation shall stop a Meter.
- 5941 Input parameters: None.
- 5942 Output parameters: None.
- 5943 Upon successful completion of this operation, the Meter shall no longer be recording samples related to its associated Resource.
- 5945 HTTP protocol
- To stop a Meter, a POST is sent to the "http://schemas.dmtf.org/cimi/1/action/stop" URI of the Meter where the HTTP request body shall be as described below.
- 5948 **JSON media type:** application/json
- 5949 **JSON serialization:**

XML serialization

5956

5963

5964

59655966

5979

5991

5962 Upon successful processing of the request, the HTTP response body may be empty.

5.17.4 MeterCollection Resource

A MeterCollection Resource represents the Collection of Meters within a Provider and follows the Collection pattern defined in clause 5.5.12. This Resource shall be serialized as follows:

JSON serialization:

```
5967
              { "resourceURI": "http://schemas.dmtf.org/cimi/1/MeterCollection",
5968
                "id": string,
5969
                "count": number,
5970
                "meters": [
5971
                  { "resourceURI": "http://schemas.dmtf.org/cimi/1/Meter",
5972
                    "id": string,
5973
                     ... remaining Meter attributes ...
5974
                  }, +
5975
                ], ?
5976
                "operations": [ { "rel": "add", "href": string } ? ]
5977
5978
```

XML serialization:

```
5980
              <Collection resourceURI="http://schemas.dmtf.org/cimi/1/MeterCollection"
5981
                  xmlns="http://schemas.dmtf.org/cimi/1">
5982
                <id> xs:anyURI </id>
5983
                <count> xs:integer </count>
5984
                <Meter>
5985
                  <id> xs:anyURI </id>
5986
                  ... remaining Meter attributes ...
5987
                </Meter> *
5988
                <operation rel="add" href="xs:anyURI"/> ?
5989
                <xs:any>*
5990
              </Collection>
```

5.17.4.1 Operations

5992 NOTE The "add" operation requires that a MeterTemplate be used (see 4.2.1.1).

If Meters are created through the global (Cloud Entry Point) MeterCollection's "add" operation, they shall be added automatically to the corresponding targetResource's "Meters" Collection Resource as well.

5.17.5 MeterTemplate Resource

5997 A MeterTemplate represents the information needed to create a new Meter. Table 51 describes the 5998 MeterTemplate attributes.

5999

6000

6001 6002

6003

6004 6005

6006

5996

Table 51 - MeterTemplate attributes

Name	MeterT	MeterTemplate	
Type URI	http://so	http://schemas.dmtf.org/cimi/1/MeterTemplate	
Attribute	Type	Description	
targetResource	ref	A reference to the Resource that is metered. The type of the Resource shall be one of the "associatedTo" types listed in the MeterConfiguration referenced. If this Template is used to create a new Meter through the global (Cloud Entry Point) MetersCollection, this attribute shall be present. If this Template is used to create a new Meter through a targetResource's MetersCollection, this attribute shall either be absent or have the same value as the "id" of the targetResource to which this Meter is being added. Constraints: Provider: support mandatory; mutable Consumer: support mandatory; read-write	
meterConfig	ref	A reference to the MeterConfiguration that is used to create a Meter from this MeterTemplate. Note that the attributes of the MeterConfiguration may be specified rather than a reference to an existing MeterConfiguration Resource. Constraints: Provider: support mandatory; mutable Consumer: support mandatory; read-write	

When implementing or using SystemTemplate, Providers and Consumers shall adhere to the syntax and semantics of its attributes as described in the above table as well as in the tables describing referred Resources or related Collections. Both Consumer and Provider shall serialize this Resource as described below. The following pseudo-schemas (see notation in 1.3) describe the serialization of the Resource in both JSON and XML.

JSON media type: application/json

```
6007
              { "resourceURI": "http://schemas.dmtf.org/cimi/1/MeterTemplate",
6008
                "id": string,
6009
                "name": string, ?
6010
                "description": string, ?
6011
                "created": string, ?
6012
                "updated": string, ?
6013
                "properties": { string: string, + }, ?
6014
                "targetResource": { string },
6015
                "meterConfig": {
6016
                  "href": string | ... MeterConfiguration attributes ...
6017
                },
6018
                "operations": [
```

```
6019 { "rel": "edit", "href": string }, ?
6020 { "rel": "delete", "href": string } ?
6021 ] ?
6022 ...
6023 }
```

XML serialization:

6024

6025

6041

6042 6043

6044

6045

```
6026
              <MeterTemplate xmlns="http://schemas.dmtf.org/cimi/1">
6027
                <id> xs:anyURI </id>
6028
                <name> xs:string </name> ?
6029
                <description> xs:string </description> ?
6030
                <created> xs:dateTime </created> ?
6031
                <updated> xs:dateTime </updated> ?
6032
                property key="xs:string"> xs:string  *
6033
                <targetResource href="xs:anyURI"/>
6034
                <meterConfig href="xs:anyURI"?>
6035
                  ... MeterConfiguration attributes ... ?
6036
                </meterConfig>
6037
                <operation rel="edit" href="xs:anyURI"/> ?
6038
                <operation rel="delete" href="xs:anyURI"/> ?
6039
                <xs:any>*
6040
              </MeterTemplate>
```

5.17.6 MeterTemplateCollection Resource

A MeterTemplateCollection Resource represents the Collection of MeterTemplate Resources within a Provider and follows the Collection pattern defined in clause 5.5.12. This Resource shall be serialized as follows:

```
6046
              { "resourceURI": "http://schemas.dmtf.org/cimi/1/MeterTemplateCollection",
6047
                 "id": string,
6048
                 "count": number,
6049
                 "meterTemplates": [
6050
                   { "resourceURI": "http://schemas.dmtf.org/cimi/1/MeterTemplate",
6051
                     "id": string,
6052
                     ... remaining MeterTemplate attributes ...
6053
                  }, +
6054
                 ], ?
6055
                 "operations": [ { "rel": "add", "href": string } ? ]
6056
                 . . .
6057
```

6058

6071

6074

```
6059
              <Collection
6060
                  resourceURI="http://schemas.dmtf.org/cimi/1/MeterTemplateCollection"
6061
                  xmlns="http://schemas.dmtf.org/cimi/1">
6062
                <id> xs:anyURI </id>
6063
                <count> xs:integer </count>
6064
                <MeterTemplate>
6065
                  <id> xs:anyURI </id>
6066
                  ... remaining MeterTemplate attributes ...
6067
                </MeterTemplate> *
6068
                <operation rel="add" href="xs:anyURI"/> ?
6069
                <xs:any>*
6070
              </Collection>
```

5.17.6.1 Operations

This Resource supports the Read and Update operations. Creation of new MeterTemplate Resources is supported by the way of a POST to the "add" operation's URI as described in clause 4.2.1.1.

5.17.7 MeterConfiguration Resource

6075 A MeterConfiguration represents the definition of a Meter. Table 52 describes the 6076 MeterConfiguration attributes.

Table 52 – MeterConfiguration attributes

Name	MeterCon	MeterConfiguration	
Type URI	http://sche	http://schemas.dmtf.org/cimi/1/MeterConfiguration	
Attribute	Type	Description	
associatedTo	ÜRI[]	An array of URIs that indicate the types of Resources to which a Meter created from this configuration can be applied. The value space of these URIs is identical to that of ResourceMetadata.typeURI, which is a URI that uniquely identifies a Resource type. Constraints: Provider: support mandatory; mutable Consumer: support mandatory; read-write	
aspect	URI	A unique identifier representing the aspect of the Resource being metered. See table 53 below for the set of CIM-defined URIs. Constraints: Provider: support mandatory; mutable Consumer: support mandatory; read-write	
units	string	The human-readable name of the used units, e.g., kilobits per second, CPU usage percentage, etc. Constraints: Provider: support mandatory; mutable Consumer: support mandatory; read-write	
sampleInterval	integer	The time between consecutive samples in seconds. Constraints: Provider: support mandatory; mutable Consumer: support mandatory; read-write	
timeScope	string	The time scope to which the Meter value applies. Two possible values: "Point" indicates that the Meter applies to a point in time. "Interval" indicates that the Meter applies to a time interval. For instance, it would be	

Name	MeterConfiguration	
Type URI	http://sche	mas.dmtf.org/cimi/1/MeterConfiguration
Attribute	Type	Description
		possible to define a MeterConfiguration whose purpose is to provide the daily
		average CPU usage.
		Constraints:
		Provider: support mandatory; mutable
		Consumer: support mandatory; read-write
intervalDuration	duration	The interval duration when the timeScope is set to "Interval." Possible values: hourly,
		daily, weekly, monthly, or yearly.
		Constraints:
		Provider: support mandatory; mutable
		Consumer: support mandatory; read-write
isContinuous	boolean	This value indicates whether the Meter value is continuous or scalar. Performance
		Meters are an example of a linear metric.
		Constraints:
		Provider: support mandatory; mutable
		Consumer: support mandatory; read-write

- The following pseudo-schemas describe the serialization of the Resource in both JSON and XML:
- 6079 **JSON media type:** application/json
 - JSON serialization:

```
6081
              { "resourceURI": "http://schemas.dmtf.org/cimi/1/MeterConfiguration",
6082
                "id": string,
6083
                "name": string, ?
6084
                "description": string, ?
6085
                "created": string, ?
6086
                "updated": string, ?
6087
                "properties": { string: string, + }, ?
6088
                "associatedTo": [
6089
                  { "href": string }, +
6090
                ], ?
6091
                "aspect": string,
6092
                "units": string,
6093
                "sampleInterval": number,
6094
                "timeScope": string,
6095
                "intervalDuration": string,
6096
                "isContinuous": boolean,
6097
                "operations": [
6098
                  { "rel": "edit", "href": string }, ?
6099
                  { "rel": "delete", "href": string } ?
6100
                ] ?
6101
6102
```

XML serialization:

6104

6123

6124

6125 6126

6127

```
6105
             <MeterConfiguration xmlns="http://schemas.dmtf.org/cimi/1">
6106
               <id> xs:anyURI </id>
6107
               <name> xs:string </name> ?
6108
               <description> xs:string </description> ?
6109
               <created> xs:dateTime </created> ?
6110
               <updated> xs:dateTime </updated> ?
6111
               6112
               <associatedTo href="xs:anyURI"/> *
6113
               <aspect> xs:anyURI </aspect>
6114
               <units> xs:string </units>
6115
               <sampleInterval> xs:integer </sampleInterval>
6116
               <timeScope> xs:string </timeScope>
6117
               <intervalDuration> xs:duration </intervalDuration>
6118
               <isContinuous> xs:boolean </isContinuous>
6119
               <operation rel="edit" href="xs:anyURI"/> ?
6120
               <operation rel="delete" href="xs:anyURI"/> ?
6121
               <xs:anv>*
6122
             </MeterConfiguration>
```

Table 53 describes the "aspect" URIs defined by this specification. Providers may define new aspect URIs and it is recommended that these URIs be dereferencable such that Consumers can discover the details of the new aspect. For brevity the "URI" column in the table only shows the last part of the URI. It should be appended to: "http://schemas.dmtf.org/cimi/1/aspect/".

Table 53 - aspect URIs

Aspect	Description
cpu	The percentage CPU usage of the Resource. Typically associated with
	CloudEntryPoint, System, and Machine Resources. For Resources that group other
	Resources (e.g., CloudEntryPoint or System Resources), this aspect provides the
	aggregated percentage usage of the CPU.
memory	The amount of memory being used by the Resource. Typically associated with
	CloudEntryPoint, System, and Machine Resources. For Resources that group other
	Resources (e.g., CloudEntryPoint or System Resources), this aspect provides the
	aggregated usage of the memory.
disk	The amount of disk being used by the Resource. Typically associated with
	CloudEntryPoint, System, Machine, and Volume Resources. For Resources that
	group other Resources (e.g., CloudEntryPoint or System Resources), this aspect
	provides the aggregated disk usage.
bandwidth	The amount of network traffic. Typically associated with CloudEntryPoint, System, and
	Network Resources. For CloudEntryPoint and System Resources, this aspect
	provides the aggregated bandwidth of all the networks under them.
inputBandwidth	The amount of input bandwidth used by the Resource. Typically associated with Machine,
	NetworkPort, and Volume Resources. For Machine Resources, this aspect provides
	the aggregated input bandwidth usage of all its network interfaces .

Aspect	Description
outputBandwidth	The amount of output bandwidth used by the Resource. Typically associated with Machine,
	NetworkPort, and Volume Resources. For Machine Resources, this aspect provides
	the aggregated output bandwidth usage of all its network interfaces.

6128 **5.17.7.1 Operations**

6131

6133

6134

6135

6148

This Resource supports the Read, Update, and Delete operations. Create is supported through the MeterConfigurationCollection Resource.

5.17.8 MeterConfigurationCollection Resource

6132 A MeterConfigurationCollection Resource represents the Collection of

MeterConfigurations within a Provider and follows the Collection pattern defined in clause 5.5.12.

This Resource shall be serialized as follows:

JSON serialization:

```
6136
              { "resourceURI": "http://schemas.dmtf.org/cimi/1/MeterConfigurationCollection",
6137
                "id": string,
6138
                "count": number,
6139
                "meterConfigurations": [
6140
                  { "resourceURI": "http://schemas.dmtf.org/cimi/1/MeterConfiguration",
6141
                    "id": string,
6142
                    ... remaining MeterConfiguration attributes ...
6143
                  }, +
6144
                ], ?
6145
                "operations": [ { "rel": "add", "href": string } ? ]
6146
6147
```

XML serialization:

```
6149
              <Collection
6150
                  resourceURI="http://schemas.dmtf.org/cimi/1/MeterConfigurationCollection"
6151
                  xmlns="http://schemas.dmtf.org/cimi/1">
6152
                <id> xs:anyURI </id>
6153
                <count> xs:integer </count>
6154
                <MeterConfiguration>
6155
                  <id> xs:anyURI </id>
6156
                  ... remaining MeterConfiguration attributes ...
6157
                </MeterConfiguration> *
6158
                <operation rel="add" href="xs:anyURI"/> ?
6159
                <xs:any>*
6160
              </Collection>
```

6161 **5.17.8.1 Operations**

- This Resource supports the Read and Update operations. Creation of new MeterConfiguration
- Resources is supported by the way of a POST to the "add" operation's URI as described in clause
- 6164 4.2.1.1.

6165 **5.17.9 EventLog Resource**

- 6166 A Resource that represents a registry of Events.
- 6167 If an EventLog's "targetResource" is deleted the EventLog associated with that Resource may also
- 6168 be deleted. In other words, deleting a Resource (e.g., a Machine) may also result in the deletion of the
- 6169 EventLog referenced from that Resource. This behavior is denoted by the EventLog.Linked
- 6170 capability.
- 6171 If an EventLog is deleted, all of its Events shall also be deleted.
- 6172 Table 54 describes the EventLog attributes.

Table 54 – EventLog attributes

Name	EventLog				
Type URI	http://schemas.dmtf.org/cimi/1/EventLog				
Attribute	Туре	Description			
targetResource	ref	A reference to the Resource to which the Events are related.			
		Constraints:			
		Provider: support mandatory; immutable			
		Consumer: support mandatory; read-only			
events	collection	A reference to the list of occurred Events.			
	[Event]	Constraints:			
		Provider: support mandatory; mutable			
		Consumer: support mandatory; read-only			
persistence	string	A value that indicates the persistence of the Events within the EventLog. For			
		instance, daily, weekly, monthly, or yearly. Events that exceed the persistence			
		duration may be deleted.			
		Constraints:			
		Provider: support mandatory; mutable			
		Consumer: support mandatory; read-write			

Name	EventLog	EventLog				
Type URI	http://schema	emas.dmtf.org/cimi/1/EventLog				
Attribute	Туре	Description				
summary	<unnamed< th=""><th>A summary of all</th><th>the events pre</th><th>sent in the EventLog when the read operation is</th></unnamed<>	A summary of all	the events pre	sent in the EventLog when the read operation is		
	structure>	performed, group	ed by severity.			
		Each summary at	ttribute is an (u	nnamed) structure that has the following sub-		
		attributes:				
		Attribute	Type	Description		
		low	integer	Number of occurred Events with a low severity.		
				Constraints:		
				Provider: support mandatory; mutable		
				Consumer: support mandatory; read-only		
		medium	integer	Number of occurred Events with a medium severity		
				Constraints:		
				Provider: support mandatory; mutable		
				Consumer: support mandatory; read-only		
		high	integer	Number of occurred Events with a high severity.		
				Constraints:		
				Provider: support mandatory; mutable		
		Consumer: st		Consumer: support mandatory; read-only		
	critical integer Number of		Number of occurred Events with a critical severity.			
				Constraints:		
				Provider: support mandatory; mutable		
				Consumer: support mandatory; read-only		
	Constraints:					
		Provider: suppor				
		Consumer: supp	Consumer: support mandatory; read-only			

When implementing or using EventLog, Providers and Consumers shall adhere to the syntax and semantics of its attributes as described in the above table as well as in the tables describing embedded Resources or related Collections. Both Consumer and Provider shall serialize this Resource as described below. The following pseudo-schemas (see notation in 1.3) describe the serialization of the Resource in both JSON and XML.

JSON media type: application/json

JSON serialization:

6174

6175

6176 6177

6178

6179

```
6181
              { "resourceURI": "http://schemas.dmtf.org/cimi/1/EventLog",
6182
                 "id": string,
6183
                "name": string, ?
6184
                "description": string, ?
6185
                "created": string, ?
6186
                "updated": string, ?
6187
                "properties": { string: string, + }, ?
6188
                "targetResource": { "href": string },
6189
                "events": { "href": string },
6190
                "persistence": string,
6191
                "summary": {
6192
                   "low": number,
6193
                   "medium": number,
6194
                   "high": number,
6195
                  "critical": number
```

XML serialization:

6203

6204

```
6205
              <EventLog xmlns="http://schemas.dmtf.org/cimi/1">
6206
                <id> xs:anyURI </id>
6207
                <name> xs:string </name> ?
6208
                <description> xs:string </description> ?
6209
                <created> xs:dateTime </created> ?
6210
                <updated> xs:dateTime </updated> ?
6211
                property key="xs:string"> xs:string  *
6212
                <targetResource href="xs:anyURI"/>
6213
                <events href="xs:anyURI"/>
6214
                <persistence> xs:string </persistence>
6215
                <summarv>
6216
                  <low> xs:integer </low>
6217
                  <medium> xs:integer </medium>
6218
                  <high> xs:integer <high>
6219
                  <critical> xs:integer </critical>
6220
                </summary>
6221
                <operation rel="edit" href="xs:anyURI"/> ?
6222
                <operation rel="delete" href="xs:anyURI"/> ?
6223
                <xs:any>*
6224
              </EventLog>
```

5.17.9.1 Collections

6225

6228

6226 The following clauses describe the Collection Resources owned by EventLogs.

6227 5.17.9.1.1 EventCollection Resource

The Resource type for each item of this Collection is "Event" as defined in clause 5.17.13.

```
6230 { "resourceURI": "http://schemas.dmtf.org/cimi/1/EventCollection",
6231     "id": string,
6232     "count": number,
6233     "events": [
```

6242

6254

6256

6257

6258

6259

```
6243
              <Collection resourceURI="http://schemas.dmtf.org/cimi/1/EventCollection"
6244
                  xmlns="http://schemas.dmtf.org/cimi/1">
6245
                <id> xs:anyURI </id>
6246
                <count> xs:integer </count>
6247
                <Event>
6248
                  <id> xs:anyURI </id>
6249
                  ... remaining Event attributes ...
6250
                </Event> *
6251
                <operation rel="add" href="xs:anyURI"/> ?
6252
                <xs:any>*
6253
              </Collection>
```

5.17.9.2 Operations

This Resource supports the Read, Update, and Delete operations.

5.17.10 EventLogCollection Resource

An EventLogCollection Resource represents the Collection of EventLogs within a Provider and follows the Collection pattern defined in clause 5.5.12. This Resource shall be serialized as follows:

```
6260
              { "resourceURI": "http://schemas.dmtf.org/cimi/1/EventLogCollection",
6261
                "id": string,
6262
                "count": number,
6263
                "eventLogs": [
6264
                  { "resourceURI": "http://schemas.dmtf.org/cimi/1/EventLog",
6265
                     "id": string,
6266
                     ... remaining EventLog attributes ...
6267
                  }, +
6268
                ], ?
6269
                "operations": [ { "rel": "add", "href": string } ? ]
6270
6271
```

```
6273
              <Collection resourceURI="http://schemas.dmtf.org/cimi/1/EventLogCollection"
6274
                  xmlns="http://schemas.dmtf.org/cimi/1">
6275
                <id> xs:anyURI </id>
6276
                <count> xs:integer </count>
6277
                <EventLog>
6278
                  <id> xs:anyURI </id>
6279
                   ... remaining EventLog attributes ...
6280
                </EventLog> *
6281
                <operation rel="add" href="xs:anyURI"/> ?
6282
                <xs:any>*
6283
              </Collection>
```

5.17.11 EventLogTemplate Resource

An EventLogTemplate represents the information needed to create a new EventLog. Table 55 describes the EventLogTemplate attributes.

6287

6288

6289

6290

6291

6292 6293

6294

6284

6285

6286

6272

Table 55 – EventLogTemplate attributes

Name	EventL	EventLogTemplate			
Type URI	http://se	chemas.dmtf.org/cimi/1/EventLogTemplate			
Attribute	Type	Description			
targetResource	ref	A reference to the Resource to which the EventLog shall be connected.			
		Constraints:			
		Provider: support mandatory; mutable			
		Consumer: support mandatory; read-write			
persistence	string	A value that indicates the persistence of the Events in the new EventLog. For instance,			
		daily, weekly, monthly, or yearly. Events that exceed the persistence duration may be			
		deleted.			
		Constraints:			
		Provider: support mandatory; mutable			
İ		Consumer: support mandatory; read-write			

When implementing or using EventLogTemplate, Providers and Consumers shall adhere to the syntax and semantics of its attributes as described in the above table as well as in the tables describing referred Resources or related Collections. Both Consumer and Provider shall serialize this Resource as described below. The following pseudo-schemas (see notation in 1.3) describe the serialization of the Resource in both JSON and XML.

JSON media type: application/json

```
6295
{ "resourceURI": "http://schemas.dmtf.org/cimi/1/EventLogTemplate",
6296
        "id": string,
6297
        "name": string, ?
6298
        "description": string, ?
6299
        "created": string, ?
6300
        "updated": string, ?
6301
        "properties": { string: string, + }, ?
```

XML serialization:

6310

6311

6325

6326

6327 6328

6329

```
6312
              <EventLogTemplate xmlns="http://schemas.dmtf.org/cimi/1">
6313
                <id> xs:anyURI </id>
6314
                <name> xs:string </name> ?
6315
                <description> xs:string </description> ?
6316
                <created> xs:dateTime </created> ?
6317
                <updated> xs:dateTime </updated> ?
6318
                property key="xs:string"> xs:string  *
6319
                <targetResource href="xs:anyURI"/>
6320
                <persistence> xs:string </persistence>
6321
                <operation rel="edit" href="xs:anyURI"/> ?
6322
                <operation rel="delete" href="xs:anyURI"/> ?
6323
                <xs:any>*
6324
              </MeterTemplate>
```

5.17.12 EventLogTemplateCollection Resource

An EventLogTemplateCollection Resource represents the Collection of EventLogTemplate Resources within a Provider and follows the Collection pattern defined in clause 5.5.12. This Resource shall be serialized as follows:

```
6330
              { "resourceURI": "http://schemas.dmtf.org/cimi/1/EventLogTemplateCollection",
6331
                "id": string,
6332
                "count": number,
6333
                "eventLogTemplates": [
6334
                  { "resourceURI": "http://schemas.dmtf.org/cimi/1/EventLogTemplate",
6335
                     "id": string,
6336
                     ... remaining EventLogTemplate attributes ...
6337
                  }, +
6338
                ], ?
6339
                "operations": [ { "rel": "add", "href": string } ? ]
6340
```

}

XML serialization:

6341

6342

6355

6359

6360

6361

6362

6363

6365 6366

6367

6368

```
6343
              <Collection
6344
                  resourceURI="http://schemas.dmtf.org/cimi/1/EventLogTemplateCollection"
6345
                  xmlns="http://schemas.dmtf.org/cimi/1">
6346
                <id> xs:anyURI </id>
6347
                <count> xs:integer </count>
6348
                <EventLogTemplate>
6349
                  <id> xs:anyURI </id>
6350
                   ... remaining EventLogTemplate attributes ...
6351
                </EventLogTemplate> *
6352
                <operation rel="add" href="xs:anyURI"/> ?
6353
                <xs:any>*
6354
              </Collection>
```

5.17.12.1 Operations

6356 This Resource supports the Read and Update operations. Creation of new EventLogTemplate Resources is supported by the way of a POST to the "add" operation's URI as described in clause 6357 6358 4.2.1.1.

5.17.13 **Event Resource**

A Resource that represents the occurrence of an event within the managed infrastructure. Some examples of Event are:

- Machine X has been rebooted by guest OS.
- Machine X is not responding to platform services.
- 6364 A new vCPU has been added to machine X following defined elasticity rules.

The scope of the Event concept is any information that the Provider is able to track within its infrastructure and that can constitute useful information for the Consumer. Possible examples include, but are not limited to, errors and inconveniences that occur in the (virtual) resources assigned to Consumers; Provider-initiated actions, such as maintenance tasks; etc.

6369 Table 56 describes the Event attributes.

6370 Table 56 - Event attributes

Name	Event				
Type URI	http://sch	http://schemas.dmtf.org/cimi/1/Event			
Attribute	Type	Description			
timestamp	dateTi	The time of occurrence of the actual Event.			
	me	NOTE: This attribute should not be confused with the time of creation of the Event			
		Resource instance, which is captured in the common "created" attribute.			
		Constraints:			
		Provider: support mandatory; immutable			
		Consumer: support optional; read-only			
type	URI	A URI that uniquely identifies the type of the Event. If the "content" attribute is present, this			
		URI determines the actual data structure used for this content, e.g., to which schema it is			

Name	Event					
Type URI	http://schemas.dmtf.org/cimi/1/Event					
Attribute	Туре	Description				
		associated.				
		Constraints:				
		Provider: support mandatory; immutable Consumer: support mandatory; read-only				
content	any	A polymorphic attribute that represents detailed event data, the type of which varies with the				
Content	arry	Event "type." Typically, a data structure; for example:				
		In the case of a monitoring event, the content shall hold the target Resource ID and type,				
		measured attribute(s), and status value(s).				
		In the case of an audit event conforming to the CADF model, the content shall hold the				
		detailed event structure that complies with CADF event schema.				
		In the case of a CIM Indication, the content shall hold the structure and attributes defined for				
		such events.				
		Constraints: Provider: support mandatory; immutable				
		Consumer: support mandatory; read-only				
outcome	string	A string value that characterizes the general significance of the Event. A core set is defined				
	9	that may be used regardless of the Event type. For each Event type, the definition of a				
		core outcome value maybe refined in the context of this type, provided it does not conflict				
		with the general meaning of the outcome given below.				
		Core outcomes are:				
		Pending : The Event is about an action or process that is still ongoing.				
		Unknown : The Event is about a request or action that is not known by the Provider.				
		Status: The Event reports on the state or status of a Resource.				
		Success: The Event reports on a successful outcome of some action or process.				
		Warning: The Event reports on a situation that requires attention or remedial action.				
		Failure: The Event reports on a failed outcome of some action or process.				
		This set of core outcome values may be extended to accommodate possible outcomes of a				
		specific Event type. In this case, the extended set of values shall apply to all Events of this type.				
		Constraints:				
		Provider: support optional; immutable				
		Consumer: support optional; read-only				
severity	string	A value indicating the Event severity. Possible values are:				
		critical				
		high				
		medium low				
		The meaning of the severity level may vary depending on the Event "type." If such an				
		attribute is not relevant to a particular type of Event, it should be omitted.				
		Constraints:				
		Provider: support optional; immutable				
		Consumer: support optional; read-only				
contact	string	A reference to a contact point or processing point to handle the Event. The actual type of				
		this content (e.g., email address, phone number of helpdesk or staff, message queue,				
		URL) is dependent on, and determined by the Event "type." This attribute is mutable as it				
		may be determined after Event creation by the Provider.				
		Constraints:				
		Provider: support optional; immutable				
		Consumer: support optional; read-only				

NOTE There exists a legacy of several Event models that have been standardized or designed for various domains relevant to IT. The objective in CIMI is not to elect one particular Event model, but to select as top-level Event attributes the most immediately relevant data useful for Event processing in a Cloud environment.

Additional Event data may still be represented in the variable content attribute that allows for mapping other Event

6375 models into a CIMI Event.

6371

6372

6373

When implementing or using Event, Providers and Consumers shall adhere to the syntax and semantics of its attributes as described in the above table. Both Consumer and Provider shall serialize this Resource as described below. The following pseudo-schemas (see notation in 1.3) describe the serialization of the Resource in both JSON and XML.

JSON media type: application/json

JSON serialization:

6380 6381

6397

6398

6414

6415

```
"resourceURI": "http://schemas.dmtf.org/cimi/1/Event",
6382
6383
                "id": string,
6384
                "name": string, ?
6385
                "description": string, ?
6386
                "created": string, ?
6387
                "updated": string, ?
6388
                "properties": { string: string, + }, ?
6389
                "timestamp": string,
6390
                "type": string,
6391
                "content": any, ?
6392
                "outcome": string, ?
6393
                "severity": string, ?
6394
                "contact": string, ?
6395
6396
```

XML media type: application/xml

XML serialization:

```
6399
              <Event xmlns="http://schemas.dmtf.org/cimi/1">
6400
                <id> xs:anyURI </id>
6401
                <name> xs:string </name> ?
6402
                <description> xs:string </description> ?
6403
                <created> xs:dateTime </created> ?
6404
                <updated> xs:dateTime </updated> ?
6405
                property key="xs:string"> xs:string  *
6406
                <timestamp> xs:dateTime </timestamp>
6407
                <type> xs:string </type>
6408
                <content> xs:any* </content> ?
6409
                <outcome> xs:string </outcome> ?
6410
                <severity> xs:string </severity> ?
6411
                <contact> xs:string </contact> ?
6412
                <xs:any>*
6413
              </Event>
```

Table 57 describes the "type" URIs that are defined or acknowledged by this specification. Additional types may be added by a Provider, for example to characterize external events mapped into CIMI

Events. It is recommended that these URIs be dereferencable such that Consumers can discover a more detailed description of the type. Event types defined by this specification share the same base URI: http://schemas.dmtf.org/cimi/1/event/. For brevity, if the "Event Type" column in the table only shows a relative URI (e.g., state) it shall be appended to the end of this base URI.

6420

Table 57 – type URIs

Event Type	Description				
state	Events of this type report state information about CIMI run-time resources such as instances of Machines, Systems, Networks, and Volumes. This information includes reports on any change in the "state" of these Resources. The content element associated with this Event type has the following structure:				
	Data	Type	Description		
	resName	string	The name of the Resource about the state of which is reported. Constraints: Provider: support optional; immutable Consumer: support optional; read-only		
	resource	ref	The reference to the Resource about the state of which is reported. (Note: This reference may become invalid because the event might outlive the Resource.) Constraints: Provider: support mandatory; immutable Consumer: support optional; read-only		
	resType	URI	URI denoting this Resource type (same as the type URI associated with the Resource type for this Resource). Constraints: Provider: support optional; immutable Consumer: support optional; read-only.		
	state	string	The state reported for the Resource. Shall be the same as the "state" attribute value (if any) of the run-time Resource at the time the event is generated. Constraints: Provider: support mandatory; immutable Consumer: support optional; read-only		
	previous	string	The previous state value, if the event reports a state change. Constraints: Provider: support optional; immutable Consumer: support optional; read-only.		

วร	PΩ	12	63	
JO	гι	ישנ	o_{o}	

Event Type	Description		
alarm	resources. The the CIMI inter	nis informa face, and	port errors or alarms occurring during management operations of Cloud tion includes failures to provision resources, failures to fulfill requests to any critical situation that needs be addressed in a timely manner. ssociated with this event type has the following structure:
	Data	Туре	Description
	resName	string	The name of the Resource associated with this alarm, if applicable. Constraints: Provider: support optional; immutable Consumer: support optional; read-only.
	resource	ref	The reference to the Resource associated with this alarm, if applicable. (Note: This reference may become invalid because the event might outlive the Resource.) Constraints: Provider: support mandatory; immutable Consumer: support optional; read-only
	restype	URI	URI denoting this Resource type associated with this alarm, if applicable (same as the type URI associated with the Resource type for this Resource). Constraints: Provider: support optional; immutable Consumer: support optional; read-only
	code	string	An alarm code. Constraints: Provider: support mandatory; immutable Consumer: support optional; read-only
	detail	string	The detailed information associated with the alarm. Constraints: Provider: support optional; immutable Consumer: support optional; read-only

Event Type	Description)				
model	Events of this type report changes in the CIMI resource model, which includes creation,					
	modification, and destruction of Resource instances; and updates to metadata (Resource					
	extensions, capabilities and constraints, etc.). The content element associated with this event type has the following structure:					
	Data	_				
	resName	Type string	Description The name of the main model Resource affected by the modification.			
	lesivanie	String	Constraints:			
			Provider: support optional; immutable			
			Consumer: support optional; read-only			
	resource	ref	The reference to the main model Resource affected by the modification.			
			(Note: This reference may become invalid because the event might outlive			
			the Resource.)			
			Constraints:			
			Provider: support mandatory; immutable Consumer: support optional; read-only			
	resType	URI	URI denoting this Resource type (same as the type URI associated with			
		0	the Resource type for this Resource).			
			Constraints:			
			Provider: support optional; immutable			
			Consumer: support optional; read-only			
	change	string	The kind of modification reported (create/update/delete).			
			Constraints: Provider: support mandatory; immutable			
			Consumer: support national; read-only			
	detail	string	The detailed information associated with the change, typically the data for			
		oug	an update or creation, as used in a request.			
			Constraints:			
			Provider: support optional; immutable			
			Consumer: support optional; read-only			
access	Events of this type keep track of all requests to access some Resource of a CIMI provider. The content element associated with this event type has the following structure:					
	Data	Туре	Description			
	operation	string	The method or name of the operation intended for this access (for the			
			HTTP protocol, the HTTP method for the request).			
			Constraints:			
			Provider: support mandatory; immutable			
	roccurso	ref	Consumer: support optional; read-only			
	resource	rei	The reference of the primary Resource supporting the operation (for the HTTP protocol, the Resource URI or the URI associated with the			
			operation). (Note: This reference may become invalid because the event			
			might outlive the Resource.)			
			Constraints:			
			Provider: support mandatory; immutable			
	-1 - 4 - 11	- (Consumer: support optional; read-only			
	detail	string	The detailed information associated with the change, typically the data for an update or creation, as used in a request			
			Constraints:			
			Provider: support optional; immutable			
			Consumer: support optional; read-only			
	initiator	string	The details identifying the request initiator, in case that information can be			
			associated with the request.			
			Constraints:			
			Provider: support optional; immutable Consumer: support optional; read-only			
	Events of th	is type ro	epresent events that have audit significance, as defined by CADF (). This			
			ed further by extending the URI path (e.g.,			
nttp://scnemas.amii	Livbe can be	SUDCIVIC				
http://schemas.dmtf .org/cloud/audit/1.0/			org/cloud/audit/1.0/event/security, for security audit events).			
	http://schem The conten	as.dmtf.d t elemen				

The following pseudo-schemas describe the serialization of the "content" property for various types of events:

"state" event:

6423

6424

6437

6451

6452

JSON serialization:

```
6425
              { "id": string,
6426
6427
                "type": "http://schemas.dmtf.org/cimi/1/event/state",
6428
                "content": {
6429
                  "resName": string,
6430
                  "resource" : { "href" : string },
6431
                  "resType" : string,
6432
                  "state" : string,
6433
                  "previous" : string ?
6434
6435
6436
```

XML serialization:

```
6438
              <Event xmlns="http://schemas.dmtf.org/cimi/1">
6439
6440
                <type> http://schemas.dmtf.org/cimi/1/event/state </type>
6441
                <content>
6442
                  <resName> xs:string </resName>
6443
                  <resource href="xs:anyURI"/>
6444
                  <resType> xs:anyURI </resType>
6445
                  <state> xs:string </state>
6446
                  ous> xs:string </previous> ?
6447
                </content> ?
6448
6449
              </Event>
6450
```

"alarm" event:

```
6453 { "id": string,
6454 ...
6455 "type": "http://schemas.dmtf.org/cimi/1/event/alarm",
6456 "content": {
6457 "resName": string ?
6458 "resource" : { "href" : string }, ?
6459 "resType" : string ?
```

6465

6478

6479

6492

```
6466
              <Event xmlns="http://schemas.dmtf.org/cimi/1">
6467
6468
                <type> http://schemas.dmtf.org/cimi/1/event/alarm </type>
6469
                <content>
6470
                  <resname> xs:string </resname> ?
6471
                  <resource href="xs:anyURI"/> ?
6472
                  <restype> xs:anyURI </restype> ?
6473
                  <code> xs:string </code>
6474
                  <detail> xs:string </detail> ?
6475
                </content> ?
6476
6477
              </Event>
```

"model" event:

JSON serialization:

```
6480
              { "id": string,
6481
6482
                "type": "http://schemas.dmtf.org/cimi/1/event/model",
6483
                "content": {
6484
                  "resName": string, ?
6485
                  "resource" : { "href" : string }, ?
6486
                  "resType" : string, ?
6487
                  "change" : string,
6488
                  "detail" : string ?
6489
                }
6490
6491
```

XML serialization:

"access" event:

6505

6506

6518

6530

6532

6533 6534

6535

6536

JSON serialization:

```
6507
              { "id": string,
6508
6509
                "type": "http://schemas.dmtf.org/cimi/1/event/access",
6510
                "content": {
6511
                   "operation": string,
6512
                  "resource" : { "href" : string },
6513
                   "detail" : string, ?
6514
                  "initiator" : string ?
6515
6516
6517
```

XML Serialization:

```
6519
              <Event xmlns="http://schemas.dmtf.org/cimi/1">
6520
6521
                <type> http://schemas.dmtf.org/cimi/1/event/access </type>
6522
                <content>
6523
                  <operation> xs:string </operation>
6524
                  <resource href="xs:anyURI"/>
6525
                  <detail> xs:string </detail> ?
6526
                  <initiator> xs:string </initiator> ?
6527
                </content> ?
6528
6529
              </Event>
```

5.17.13.1 Operations

This resource supports the Read, Update, and Delete operations.

6 Security considerations

There are many security mechanisms that can be used in conjunction with this specification. This specification does not mandate any particular mechanism. Providers shall provide enough information about their security mechanisms so that the Consumer can implement the necessary algorithms to successfully communicate with the Provider.

6537 6538 6539	ANNEX A (normative)
6540 6541	OVF support in CIMI
6542 6543 6544 6545 6546	This annex defines how elements of an OVF descriptor are mapped to CIMI resources and their attributes. This definition allows the import of an OVF package to create multiple CIMI resources. This is done by specifying a reference to an OVF package in the import operation of a SystemCollection of SystemTemplateCollection (the Media Type at that URI shall be "application/ovf"). Refer to DSP0243 for more information about OVF.
6547 6548 6549 6550 6551 6552	Support for OVF import and export is optional for a Provider and it is an implementation choice as to how many of the attributes in the OVF package are exposed through CIMI resources. A Provider may support the import of OVF package for only <code>Systems</code> , only <code>SystemTemplates</code> or both. Support for the actual import and export of an OVF package is handled by a hypervisor under the management of the CIMI implementation, and thus the CIMI resources that are created reflect what the hypervisor did upon import and form a "View" into the results.
6553 6554 6555 6556	The import of an OVF package can be reflected in the creation of Templates that can be later used to create Systems, Machines and other component Resources. The import of an OVF package can also be used to directly create Systems, Machines, and other component Resources, bypassing the step of creating Templates.
6557 6558 6559 6560 6561 6562 6563	Clause 5.13.4 details how to import an OVF file to create a SystemTemplate (and component Resources). The SystemTemplate thus created contains a reference to a MachineTemplate for every VirtualSystem that is defined in the OVF descriptor VirtualSystemCollection. Note that CIMI currently allows Systems of Systems, so for each VirtualSystemCollection encountered in a nested set of collections, a separate SystemTemplate is created within the parent SystemTemplate with MachineTemplates for each of the contained VirtualSystems in that VirtualSystemCollection.
6564 6565 6566 6567 6568 6569 6570	The values of the attributes for the MachineTemplate are taken from the VirtualHardwareSection of the VirtualSystem description (required in OVF). If more than one VirtualHardwareSection is used for a given VirtualSystem (allowed in OVF), the result is implementation dependent, but the implementation might choose a MachineTemplate from an existing (perhaps static) set that best matches a VirtualHardwareSection. Items in the VirtualHardwareSection are mapped to CIMI MachineConfiguration properties and the corresponding MachineConfiguration Resource is created and linked to from the created MachineTemplate for that VirtualSystem.
6572 6573 6574 6575	The CIMI VolumeTemplates are created according to the <code>DiskSection</code> of an OVF descriptor and can be shared among more than one <code>VirtualSystem</code> (CIMI <code>MachineTemplates</code>) defined in an OVF package. In addition, a new CIMI <code>MachineImage</code> Resource may be created from the <code>DiskSection</code> if an <code>ovf:fileRef</code> for the virtual disk content is specified.
6576 6577 6578	The CIMI NetworkTemplates are created according to the NetworkSection of an OVF descriptor along with the Connection elements in the VirtualHardwareSection elements that refer to these named networks.
6579 6580	Clause 5.13.2.1 details how to import an OVF file to create a System (and component Resources). The System thus created contains a reference to a Machine for every VirtualSystem that is defined in

6581 an OVF descriptor VirtualSystemCollection. Note that CIMI currently allows Systems of 6582 Systems, so for each VirtualSystemCollection encountered in a nested set of collections, a 6583 separate System is created within the parent System with Machines for each of the contained 6584 VirtualSystems in that VirtualSystemCollection. 6585 The values of the attributes for the Machine are taken from the VirtualHardwareSection of the 6586 VirtualSystem description (required in OVF). If more than one VirtualHardwareSection is used for a given VirtualSystem (allowed in OVF), the result is implementation dependent. Items in the 6587 6588 VirtualHardwareSection are mapped to CIMI MachineConfiguration properties and the 6589 corresponding MachineConfiguration Resource is created and linked to from the created 6590 Machine for that VirtualSystem. 6591 The CIMI Volumes are created according to the DiskSection of an OVF descriptor and can be shared 6592 among more than one VirtualSystem (CIMI Machines) defined in an OVF package. In addition, a 6593 new CIMI Machine Image Resource may be created from the DiskSection if an ovf:fileRef 6594 attribute for the virtual disk content is specified. 6595 The CIMI Networks are created according to the NetworkSection of an OVF descriptor along with 6596 the Connection elements in the VirtualHardwareSection that refer to these named networks.

6598	ANNEX B
6599	(informative)
6600	
6601	
6602	XML Schema
6603	The XML Schema for the XML serialization of the CIMI model can be found at:
6604	http://schemas.dmtf.org/cimi/1/DSP8009_1.0.xsd
6605 6606 6607 6608 6609 6610 6611	The schema provided does not intend to reflect every single modeling constraint and requirement specified in the model. This schema is designed to apply more broadly to any model-related serialized material found in Consumer requests as well as in Provider responses, and is intended to provide a preliminary, non-exhaustive syntactic check on these. In particular, future updates of this specification may intermix new XML elements into the Resources using the current CIMI namespace to Resources. The schema that is provided is just a starting point for those who would find it useful and it might need to be modified based on specific application's needs.

6612	ANNEX C
6613	(informative)
6614	
6615	
6616	Change log

Version	Date	Description
1.0.0	2012-08-28	
1.0.1	2012-09-12	Errata
1.1.0	2013-10-22	Released as DMTF Standard